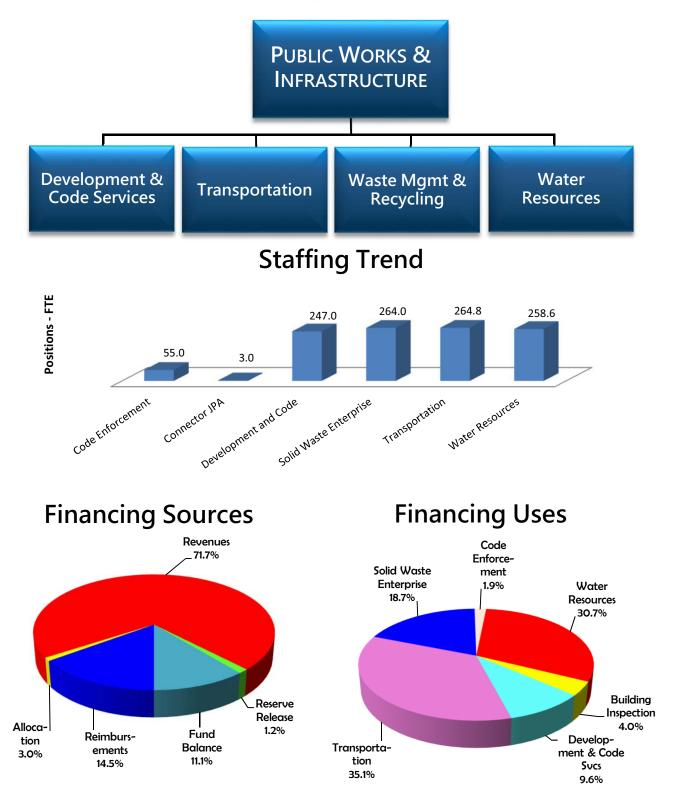
PUBLIC WORKS AND INFRASTRUCTURE

TABLE OF CONTENTS

	<u>BUDGET UNIT</u>	<u>Page</u>
INTRODUCTION		H-3
CONNECTOR JOINT POWERS AUTHORITY		H-6
DEVELOPMENT AND CODE SERVICES		H-10
BUILDING INSPECTION		H-21
CODE ENFORCEMENT		H-25
TRANSPORTATION		H-31
COUNTY SERVICE AREA NO. 1		H-39
GOLD RIVER STATION #7 LANDSCAPE CFD	1370000	H-43
LANDSCAPE MAINTENANCE DISTRICT		H-46
Roads		H-49
Roadways		H-55
RURAL TRANSIT PROGRAM		H-61
SACRAMENTO COUNTY LANDSCAPE MAINTENANCE CFD NO. 200	4-2 1410000	H-66
TRANSPORTATION-SALES TAX		H-69
WASTE MANAGEMENT AND RECYCLING		
REFUSE ENTERPRISE OPERATIONS AND CAPITAL OUTLAY	2200000/2250000	H-74
WATER RESOURCES		H-90
WATER AGENCY - ENTERPRISE FUND		H-100
WATER AGENCY - ZONE 11 DRAINAGE INFRASTRUCTURE		H-111
WATER AGENCY - ZONE 13		H-118

DEPARTMENTAL STRUCTURE MICHAEL J. PENROSE, DEPUTY COUNTY EXECUTIVE



Public Works and Infrastructure departments provide utility, infrastructure and construction management services to other governmental agencies as well as to the residents of the Unincorporated Area of the County.

Public Works and Infrastructure departments include:

Development and Code Services – Provides a variety of services including but not limited to the review of development activity to ensure compliance with laws and codes. The Office helps ensure that new projects compliment the quality of life in the County. The Office is comprised of the following divisions: Building Permits and Inspection, Code Enforcement, Construction Management, and County Engineering.

Transportation – Provides road maintenance and improvement services in the Unincorporated Area of the County. The department has three broad areas of responsibility: planning programs and design; pavement, bridge, roadside and landscape maintenance; and traffic operations.

Waste Management and Recycling – Provides for the development, operations and maintenance of the county's solid waste management system. The services provided to all single family, duplex and some multiple family dwellings in the Unincorporated Area of the County include: residential refuse collection, curbside collection of recyclables and green waste collection. The department operates and maintains the county landfill, two transfer stations and manages the operation of the landfill gas to energy facility. Staff services are provided for the Sacramento Regional Solid Waste Authority.

Water Resources – The department maintains the county storm drainage collection and potable water distribution systems and manages the operating divisions within Water Resources and its attendant districts. The department's purpose is to protect, maintain and enhance public health, safety and general welfare in the areas of drainage, flood control and provision of fresh water.

2150000 2151000 2800000 tation	Departments/Budget Units Code Enforcement GENERAL FUND TOTAL Building Inspection Development and Code Services Connector Joint Powers Authority TOTAL Department of Transportation Roads Roadways Transportation Sales Tax Rural Transit Program	Requirements \$10,491,230 \$10,491,230 \$22,608,147 54,298,797 593,866 \$77,500,810 \$54,870,920 84,728,162 12,648,422 38,086,428	Financing \$4,458,171 \$4,458,171 22,608,147 54,298,797 593,866 \$77,500,810 \$54,870,920 84,728,162 12,648,422 38,086,428	Net Cost \$6,033,059 \$6,033,059 0 0 0 \$0 \$0 \$0 0 0 0	Positions 55.0 0.0 247.0 3.0 250.0 264.8 0.0 0.0
2150000 2151000 2800000 tation 2960000 2900000 2910000 2140000 2930000	GENERAL FUND TOTAL Building Inspection Development and Code Services Connector Joint Powers Authority TOTAL Department of Transportation Roads Roadways Transportation Sales Tax	\$10,491,230 22,608,147 54,298,797 593,866 \$77,500,810 \$54,870,920 84,728,162 12,648,422 38,086,428	\$4,458,171 22,608,147 54,298,797 593,866 \$77,500,810 \$54,870,920 84,728,162 12,648,422	\$6,033,059 0 0 0 0 0 50 \$0 0 0 0	55.0 0.0 247.0 3.0 250.0 264.8 0.0
2151000 2800000 2960000 2960000 2900000 2910000 2140000 2930000	Building Inspection Development and Code Services Connector Joint Powers Authority TOTAL Department of Transportation Roads Roadways Transportation Sales Tax	22,608,147 54,298,797 593,866 \$77,500,810 \$54,870,920 84,728,162 12,648,422 38,086,428	22,608,147 54,298,797 593,866 \$77,500,810 \$54,870,920 84,728,162 12,648,422	0 0 50 \$0 0 0	0.0 247.0 3.0 250.0 264.8 0.0
2151000 2800000 2960000 2960000 2900000 2910000 2140000 2930000	Development and Code Services Connector Joint Powers Authority TOTAL Department of Transportation Roads Roadways Transportation Sales Tax	54,298,797 593,866 \$77,500,810 \$54,870,920 84,728,162 12,648,422 38,086,428	54,298,797 593,866 \$77,500,810 \$54,870,920 84,728,162 12,648,422	0 0 \$0 \$0 0 0	247.0 3.0 250.0 264.8 0.0
2800000 tation 2960000 2900000 2910000 2140000 2930000	Connector Joint Powers Authority TOTAL Department of Transportation Roads Roadways Transportation Sales Tax	593,866 \$77,500,810 \$54,870,920 84,728,162 12,648,422 38,086,428	593,866 \$77,500,810 \$54,870,920 84,728,162 12,648,422	0 \$0 \$0 0 0	3.0 250.0 264.8 0.0
tation 2960000 2900000 2910000 2140000 2930000	TOTAL Department of Transportation Roads Roadways Transportation Sales Tax	\$77,500,810 \$54,870,920 84,728,162 12,648,422 38,086,428	\$77,500,810 \$54,870,920 84,728,162 12,648,422	\$0 \$0 0 0	250.0 264.8 0.0
2960000 2900000 2910000 2140000 2930000	Department of Transportation Roads Roadways Transportation Sales Tax	\$54,870,920 84,728,162 12,648,422 38,086,428	\$54,870,920 84,728,162 12,648,422	\$0 0 0	264.8 0.0
2960000 2900000 2910000 2140000 2930000	Roads Roadways Transportation Sales Tax	84,728,162 12,648,422 38,086,428	84,728,162 12,648,422	0 0	0.0
2900000 2910000 2140000 2930000	Roads Roadways Transportation Sales Tax	84,728,162 12,648,422 38,086,428	84,728,162 12,648,422	0 0	0.0
2910000 2140000 2930000	Roadways Transportation Sales Tax	12,648,422 38,086,428	12,648,422	0	
2140000 2930000	Transportation Sales Tax	38,086,428	, ,		0.0
2930000	•	, ,	38 086 428		
	Rural Transit Program		00,000,420	0	0.0
1370000		3,960,420	3,960,420	0	0.0
	Gold River Station #7	73,969	73,969	0	0.0
1410000	Sacramento County Landscape Maintenance CFD 2004-2	206,560	206,560	0	0.0
2530000	County Service Area No. 1	3,325,768	3,325,768	0	0.0
3300000	Landscape Maintenance District	970,818	970,818	0	0.0
	TOTAL	\$198,871,467	\$198,871,467	\$0	264.8
ste Enterp	prise				
2200000	Solid Waste Enterprise	\$96,830,835	\$96,830,835	\$0	264.0
2250000	Capital Outlay	9,333,880	9,333,880	0	0.0
	TOTAL	\$106,164,715	\$106,164,715	\$0	264.0
sources					
3220001	Water Resources	\$39,599,263	\$39,599,263	\$0	135.6
3050000	Water Agency Enterprise	102,907,484	80,989,772	21,917,712	123.0
2810000	Water Agency Zone 11 - Drainage Infrastructure	24,566,018	24,566,018	0	0.0
3044000	Water Agency-Zone 13	7,171,944	7,171,944	0	0.0
	TOTAL	\$174,244,709	\$152,326,997	\$21,917,712	258.6
	GRAND TOTAL	\$567,272,931	\$539,322,160	\$27,950,771	1,092.4
3: 22 3: 3: 3: 3: 3: 3: 3: 3: 3: 3: 3: 3: 3:	300000 E Enter 200000 250000 ources 220001 050000 810000	300000 Landscape Maintenance District TOTAL te Enterprise 200000 Solid Waste Enterprise 250000 Capital Outlay TOTAL ources 220001 Water Resources 050000 Water Agency Enterprise 810000 Water Agency Zone 11 - Drainage Infrastructure 044000 Water Agency-Zone 13 TOTAL	30000 Landscape Maintenance District 970,818 TOTAL \$198,871,467 te Enterprise \$96,830,835 200000 Solid Waste Enterprise \$96,830,835 250000 Capital Outlay 9,333,880 TOTAL \$106,164,715 ources \$39,599,263 220001 Water Resources \$39,599,263 050000 Water Agency Enterprise 102,907,484 810000 Water Agency Zone 11 - Drainage Infrastructure 24,566,018 044000 Water Agency-Zone 13 7,171,944 TOTAL \$174,244,709	300000 Landscape Maintenance District 970,818 9	300000 Landscape Maintenance District 970,818 970,818 970,818 0 TOTAL \$198,871,467 \$198,871,467 \$0 te Enterprise \$96,830,835 \$96,830,835 \$0 250000 Capital Outlay 9,333,880 9,333,880 0 TOTAL \$106,164,715 \$106,164,715 \$0 ources \$39,599,263 \$39,599,263 \$0 200000 Water Resources \$39,599,263 \$30 \$0 050000 Water Agency Enterprise \$102,907,484 80,989,772 21,917,712 810000 Water Agency Zone 11 - Drainage Infrastructure 24,566,018 24,566,018 0 044000 Water Agency-Zone 13 0 7,171,944 7,171,944 0 TOTAL \$174,244,709 \$152,326,997 \$21,917,712

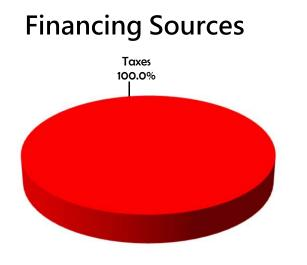
Public Works and Infrastructure Budget Units/Departments

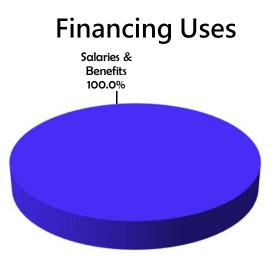
2800000

DEPARTMENTAL STRUCTURE









Summary								
Classification	2016-17 Actual	2017-18 Actual	2017-18 Adopted	2018-19 Recommend	2018-19 Adopted by the Board of Supervisors			
1	2	3	4	5	6			
Total Requirements	422,265	330,096	405,199	593,866	593,866			
Total Financing	422,265	330,094	405,199	593,866	593,866			
Net Cost	-	2	-	-	-			
Positions	3.0	3.0	3.0	3.0	3.0			

PROGRAM DESCRIPTION:

- The Capital Southeast Connector is a proposed 35-mile roadway spanning from Interstate 5, south of Elk Grove, to Highway 50 in El Dorado County, just east of El Dorado Hills.
- The Connector will link communities in El Dorado and Sacramento Counties and the cities of Folsom, Rancho Cordova and Elk Grove, alleviating traffic congestion on Highway 50, Interstate 5 and State Route 99.
- The Connector is being planned to reduce the distance traveled and save time during rush hour, enabling drivers to use a more direct route for faster, safer travel.
- The County budget document reflects only the salary and benefit appropriations of the Connector Joint Powers Authority (JPA).

MISSION:

To provide our region with an enhanced level of mobility by relieving congestion on major area roadways, and by providing a more direct and efficient route between key destinations. To support our region's total vision for its future: a transportation facility designed with a clear understanding of environmental, community planning and economic priorities, and improved ease of travel, both for commuters and goods distribution.

GOALS:

- To enhance mobility and improve goods movement around the region.
- Efficiently link residential and employment centers in the corridor.
- Reduce congestion and hours of delay along overburdened freeway routes and existing twolane roadways.
- Provide a safe alternative to narrow two-lane rural roads that are being used as substitutes to congested local streets.
- Introduce multi-modal forms of transportation with the reservation of room for transit and provisions for an off-street pedestrian, bike and equestrian trail running the entire length of the facility.

FY 2018-19 APPROVED RECOMMENDED BUDGET

STAFFING LEVEL CHANGES FOR FY 2018-19:

The following adjustments were made by various Salary Resolution Amendments during the fiscal year:

Executive Secretary		1.0
Principal Civil Engineer		<u>1.0</u>
	Total	0.0

FY 2018-19 BUDGET RECOMMENDED FOR ADOPTION

Detail and	by Revenue Category Expenditure Object	Approved Recommended Budget 2018-19	Recommen Adopted I 2018-	Budget	Variance
Taxes		\$ 579,789	\$	593,866	\$ 14,077
	Total Revenue	\$ 579,789	\$	593,866	\$ 14,077
Salarie	s & Benefits	\$ 579,789	\$	593,866	\$ 14,077
	Total Financing Uses	\$ 579,789	\$	593,866	\$ 14,077
	Total Expenditures/Appropriations	\$ 579,789	\$	593,866	\$
	Net Cost	\$ -	\$	-	\$
Position	ns	3.0		3.0	0.0

DESCRIPTION OF CHANGES FROM APPROVED RECOMMENDED BUDGET:

- Other Changes
 - Appropriations have increased \$14,077, with \$4,077 due to an anticipated increase in negotiated cost of living adjustments, and \$10,000 due to unanticipated salary costs for existing staff.
 - Revenues have increased by \$14,077 due to additional reimbursement for higher the increase in appropriations.

SCHEDULE:

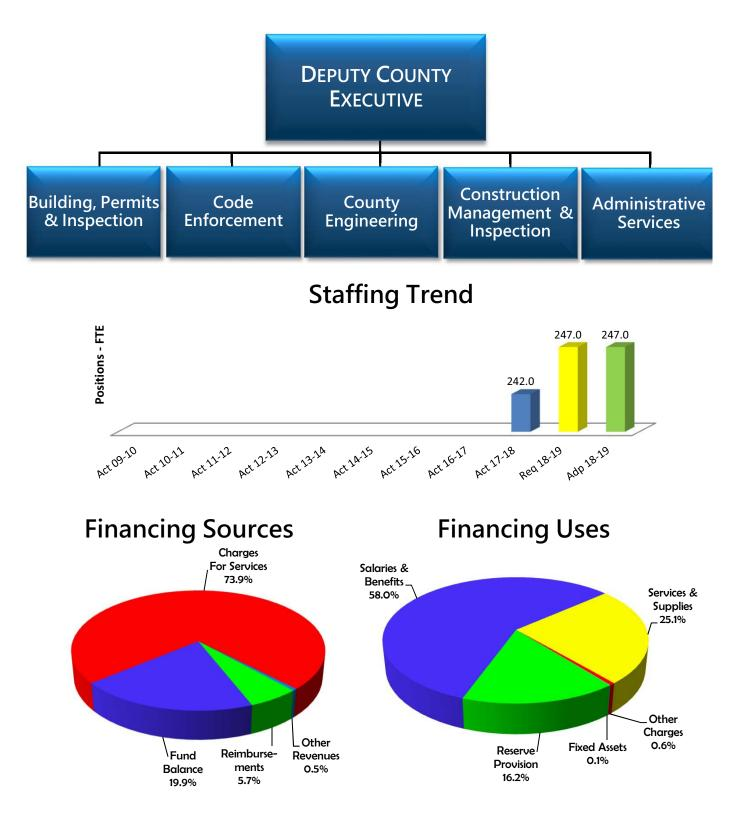
State Controller ScheduleCounty Budget ActJanuary 2010Finance		County of Sacramento Special Districts and Other Agencies ng Sources and Uses by Budget Unit by Object Fiscal Year 2018-19						Schedule 15		
								tor Joint Power		
Detail by Revenue Category and Expenditure Object		2016-17 Actual		2017-18 Actual		2017-18 Adopted	R	2018-19 ecommended	2018 Adopte the Boa Superv	ed by ard of
1		2		3		4		5	6	
Taxes	\$	422,265	\$	330,094	\$	405,199	\$	593,866	\$	593,866
Total Revenue	\$	422,265	\$	330,094	\$	405,199	\$	593,866	\$	593,866
Salaries & Benefits	\$	422,265	\$	330,096	\$	405,199	\$	593,866	\$	593,866
Total Financing Uses	\$	422,265	\$	330,096	\$	405,199	\$	593,866	\$	593,866
Total Expenditures/Appropriations	\$	422,265	\$	330,096	\$	405,199	\$	593,866	\$	593,866
Net Cost	:\$	-	\$	2	\$	-	\$	-	\$	-
Positions		3.0		3.0		3.0		3.0		3.0

2018-19 PROGRAM INFORMATION

	<u>Appropriations</u>			Powers Aut Net Appropriations	Federal	State	Fees/ Other	Fund Balance	Net Cost	Positions	Vehicle
UNDE	D										
Program I	No. and Title: <u>001</u> <u>Ca</u> j	vital Southeast C	<i>Connector</i>	JPA							
	593,866	0	0	593,866	0	593,866	0	0		0 3.	0 0
Рі	rogram Type: Self-Su	pporting									
<i>c</i> .		a	. ~								
County	ywide Priority: 0	Specific Mandate	ed County	wide/Municipal o	or Financial O	bligations					
	gic Objective: T		•	*		•					
Strateg	gic Objective: T	Bolster safe and	efficient n Connector	novement of peop is a proposed 35-	ole and goods mile roadway	-	om Interstate	5, south of E	lk Grov	e, to	

GRAND TOTAL FUNDED										
593,866	0	0	593,866	0	593,866	0	0	0	3.0	0

DEPARTMENTAL STRUCTURE MICHAEL J. PENROSE, DEPUTY COUNTY EXECUTIVE



Summary								
Classification	2016-17 Actual	2017-18 Actual	2017-18 Adopted	2018-19 Recommend	2018-19 Adopted by the Board of Supervisors			
1	2	3	4	5	6			
Total Requirements	-	39,219,774	42,213,890	54,298,797	54,298,797			
Total Financing	-	41,768,661	42,213,890	54,298,797	54,298,797			
Net Cost	-	(2,548,887)	-	-				
Positions	0.0	242.0	232.0	247.0	247.0			

PROGRAM DESCRIPTION:

Effective May 11, 2017, the Board of Supervisors abolished the Department of Community Development and created the Public Works and Infrastructure Agency and the Office of Development and Code Services within the Public Works and Infrastructure Agency. The Office is comprised of five divisions; Administrative Services, Building Permits and Inspection, Code Enforcement, and County Engineering (all from the former Department of Community Development), and Construction Management and Inspection from the Department of General Services.

- **The Administrative Services Division** provides management, leadership, and administrative support to the Office of Development and Code Services. The primary resource management services of the division include budget, financial, and accounting services, human resource liaison, inventory and purchasing services, facilities management, and clerical support.
- The Building Permits and Inspection Division interprets and enforces California Building Codes for privately owned buildings and structures including commercial and residential new buildings, alterations, additions and/or repairs within Sacramento County's unincorporated area. The division accepts building permit applications, provides plan submittal review and issues building permits as well as conducts field inspections on permitted work to assure that the projects comply with approved plans and all applicable Building Codes.
- The Code Enforcement Division strives to improve and maintain property values in Sacramento County neighborhoods by enforcing the County Zoning and Nuisance Code, the Housing Code, and the Vehicle Abatement Ordinance. Code Enforcement Officers are organized into four teams including General Code Enforcement, Neighborhood Livability Initiative, Rental Housing Inspection Program and Substandard/Dangerous Housing Code Enforcement. These programs address public nuisances including, but not limited to, enforcement of land use regulations, the boarding of abandoned structures, removal of junk and rubbish, removal of abandoned and/or wrecked vehicles, civil and criminal citations, and demolition of dangerous buildings. In an effort to ensure quality housing standards in the unincorporated Sacramento County, Code Enforcement also conducts comprehensive inspections of rental housing units through the Rental Housing and Registration Inspection Program. Please see Budget Unit 5725729 for additional information on the Code Enforcement Division.
- The County Engineering Division assists property owners as well as the building and development community with subdividing property, development projects, understanding laws and codes related to development, and reviewing final subdivision and parcel maps. The division also reviews and approves civil improvement plans, provides surveying and mapping support for County projects, prepares and administers infrastructure financing plans, and calculates and collects development fees for infrastructure (road and transit, sewer and water connection, and drainage).

PROGRAM DESCRIPTION (cont.):

 Construction Management and Inspection Division (CMID) — Supports the construction efforts of the County. CMID staff ensures that projects are constructed in accordance with plans, specifications and county standards. The Division provides inspection, basic materials testing, and construction management for publicly bid construction contracts which provide for the construction/installation of infrastructure maintained by the County.

MISSION:

To promote and maintain a high quality of life where people live, work, and play.

GOALS:

- To provide a construction management and inspection system which delivers consistent and efficient contract administration, inspections, information and assistance to customers.
- To ensure that projects are constructed and installed in accordance with the California Building Code, Sacramento County regulations and related building laws to safeguard the health and safety of the public.
- To provide accurate and timely review of land division maps and site improvement plans; provide land development and infrastructure management information.

SIGNIFICANT DEVELOPMENTS DURING FY 2017-18:

- The Construction Management and Inspection Division (CMID) participated in several large County projects including:
 - Sacramento County Department of Airports (SCDOA) East Taxiway (Taxiway D) improvements
 - Department of Transportation (DOT) Hazel Ave Widening (Curragh Downs to Sunset)
 - Sacramento Regional County Sanitation District (SCRSD) Echowater Program (Flow Equalization Project)
 - Sacramento County Sheriff's Department Re-Roof Main Jail
- Building Permits and Inspections successfully finalized the Amazon project. Although, some interior improvement permits still require final sign off, the main building has obtained its "Certificate of Occupancy" and is essentially in full operation.
- The establishment of the Antelope Property Based Improvement District (PBID), one of the four proposed PBIDs under the PBID Academy, and the renewal of the Fulton Avenue PBID are anticipated to be completed close to the end of Fiscal Year or early in the next Fiscal Year.

FY 2018-19 APPROVED RECOMMENDED BUDGET

SIGNIFICANT CHANGES FOR FY 2018-19:

- CMID: Major Projects CMID is supporting include:
 - Sacramento Regional County Sanitation District (SCRSD) Echowater Program.
 - Department of Transportation Hazel Ave Widening and Metro Airpark Interchange.
 - Sacramento County Sheriff's Department Rio Consumes Correction Center (RCCC) Expansion Project.

SIGNIFICANT CHANGES FOR FY 2018-19 (cont.):

- Building Permits and Inspections has experienced a significant increase in permit issuance and inspections performed. Housing construction is forecast to increase by ten to 20 percent in Fiscal Year 2018-19.
- The implementation of the Florin-Vineyard Gap Development Impact Fee Program and the update of the North Vineyard Station Development Impact Fee Program are expected to be completed and heard by the Board in Fiscal Year 2018-19.

RECOMMENDED GROWTH FOR FY 2018-19:

- On-going recommended growth requests include:
 - Appropriations of \$562,369 offset by revenues of \$562,369
 - Net county cost of \$0
 - 4.0 FTE.
- Details are included in the Program Information Growth Request Recommended section of this budget unit.

STAFFING LEVEL CHANGES FOR FY 2018-19:

• The following position changes were made by various Salary Resolution Amendments during Fiscal Year 2017-18:

Assistant Engineer – Civil Level 2		2.0
Building Inspector 2 Range A		5.0
Building Inspector 2 Range B		1.0
Construction Inspector		3.0
Construction Management Specialist Limited Term		<u>-1.0</u>
	Total	10.0

• The following position changes are included as part of the Fiscal Year 2018-19 Recommended June Budget:

Associate Civil Engineer		. 1.0
Building Inspector 2 Range A		. 2.0
Survey Party Chief		. 1.0
Senior Accountant		. 1.0
Survey Technician Level 2		. <u>-1.0</u>
	Total	4.0

FY 2018-19 BUDGET RECOMMENDED FOR ADOPTION

Budget Unit: 2151000 - Development and Code Services						
Detail by Revenue Category and Expenditure Object		Approved Recommended Budget 2018-19		Recommended For Adopted Budget 2018-19		Variance
Fund Balance	\$	- 5	\$	11,432,585	\$	11,432,585
Licenses, Permits & Franchises		20,000		20,000		-
Fines, Forfeitures & Penalties		55,500		48,000		(7,500)
Charges for Services		44,501,713		42,576,388		(1,925,325)
Miscellaneous Revenues		221,824		221,824		-
Total Revenue	\$	44,799,037 \$	\$	54,298,797	\$	9,499,760
Reserve Provision	\$	- 9	\$	9,330,430	\$	9,330,430
Salaries & Benefits		33,204,705		33,401,035		196,330
Services & Supplies		11,630,099		11,633,099		3,000
Other Charges		342,065		342,065		-
Equipment		35,300		35,300		-
Expenditure Transfer & Reimbursement		(413,132)		(443,132)		(30,000)
Total Expenditures/Appropriations	\$	44,799,037 \$	\$	54,298,797	\$	9,499,760
Net Cost	\$	- {	\$	-	\$	-
Positions		246.0		247.0		1.0

DESCRIPTION OF CHANGES FROM APPROVED RECOMMENDED BUDGET:

- <u>Rebudget/ Reserve/Fund Balance Changes</u>
 - Fund Balance has increased \$11,432,585 due to fund structure changes resulting from a departmental restructure in Fiscal Year 2017-18. A CMID General Reserve is being established to address future service needs, resulting in a \$9,330,430 increase in appropriations and reserves.
 - Revenues have decreased \$2,102,155 due to the increase in fund balance.
- Additional Recommended Growth
 - Recommend on-going growth request of \$199,330 in net appropriations offset by an increase of \$199,330 in revenue.
 - Growth details are included in the Program Information Growth Requests Recommended for September section of this budget unit.
- Other Changes
 - A decrease of \$30,000 in revenue offset by an increase of \$30,000 in reimbursements from Economic Development to support Property Based Improvement District (PBID) formation activities.

STAFFING LEVEL CHANGES FROM APPROVED RECOMMENDED BUDGET:

The following position changes are included as part of the Fiscal Year 2018-19 Adopted Budget:

Principal Civil Engineer	<u>1.0</u>

Total 1.0

REVISED RESERVE BALANCES FOR FY 2018-19:

CMID General Reserve — \$9,330,430

SCHEDULE:

State Controller Schedule County Budget Act I January 2010 I	Detail (of Financing Gove	Sou	Sacramento urces and Financ iental Funds ear 2018-19	cing Uses		Schedule 9
		Budget U Funct Acti	tion	PUBLIC	0 - Developme C PROTECTIO		rvices
		Fr	und	021E - I	DCS-CONSTR		JEMENT &
Detail by Revenue Category and Expenditure Object		2016-17 Actual		2017-18 Actual	2017-18 Adopted	2018-19 Recommended	2018-19 Adopted by the Board of Supervisors
1		2		3	4	5	6
Fund Balance	\$		- \$	- \$	-	\$ 11,432,585	5 \$ 11,432,585
Licenses, Permits & Franchises			-	13,632	20,000	20,000	20,000
Fines, Forfeitures & Penalties			-	89,891	45,000	48,000	48,000
Revenue from Use Of Money & Property			-	(62,917)	-		
Charges for Services			-	41,406,111	41,964,390	42,576,388	42,576,388
Miscellaneous Revenues			-	321,944	184,500	221,824	4 221,824
Total Revenue	\$		- \$	41,768,661 \$	42,213,890	\$ 54,298,797	7 \$ 54,298,797
Reserve Provision	\$		- \$	- \$	-	\$ 9,330,430	9,330,430
Salaries & Benefits			-	28,654,792	30,769,383	33,401,035	5 33,401,035
Services & Supplies			-	10,631,408	11,435,374	11,633,099	9 11,633,099
Other Charges			-	434,565	482,163	342,065	5 342,065
Equipment			-	-	35,300	35,300	35,300
Interfund Reimb			-	(471,206)	(508,330)	(443,132)) (443,132
Intrafund Charges			-	2,652,618	2,735,262	2,988,718	3 2,988,718
Intrafund Reimb			-	(2,682,403)	(2,735,262)	(2,988,718)) (2,988,718
Total Expenditures/Appropriations	s \$		- \$	39,219,774 \$	42,213,890	\$ 54,298,797	7 \$ 54,298,797
Net Cost	\$		- \$	(2,548,887) \$	-	\$	- \$
Positions		0.0	0	242.0	232.0	247.0) 247.0

2018-19 PROGRAM INFORMATION

	2151000	-		d Code Serv							
	Appropriations	<u>Reimburs</u> Realignment/ Prop 172	other	Net Appropriations	Federal	State	Fees/ Other	Fund Balance	Net Cost	Positions	Vehicle
FUNDE	ED										
Program	No. and Title: <u>001</u> DCS	S - Construction	<u>Manager</u>	nent and Inspect	ion - Admini	<u>stration</u>					
	900,460	0	-756,376	144,084	0	0	0	144,084		0 4.0	0 1
P	Program Type: Self-Sup	porting									
	tywide Priority: 5 (egic Objective: IS I										
Progra	am Description: This pro	ogram exists to j	provide ad	ministrative supp	ort to the Cor	struction M	anagement a	nd Inspection	Division	n.	
Program	No. and Title: <u>002</u> <u>DCS</u>			-							
	24,084,763	0	-5,000	24,079,763	0	0	15,048,405	9,031,358		0 89.0	0 74
P	Program Type: Mandate	d									
	egic Objective: PS2 F am Description: The Con- with app	*	igement ar	d Inspection Divi				t public buildi	ings in a	ccordanc	e
Program	No. and Title: <u>003</u> <u>DCS</u>		-	-						0 04	. 10
-	3,472,816	0	<u>Manager</u> 0	nent and Inspect 3,472,816	ion Division . 0	<u>Materials T</u> 0	<i>esting Labor</i> 1,610,328	1,862,488		0 9.0	0 10
F Count		0 d lexible Mandato	0 ed County	3,472,816 wide/Municipal o	0 r Financial O	0 bligations	1,610,328			0 9.	0 10
F Count Strate	3,472,816 Program Type: Mandate tywide Priority: 1 F egic Objective: PS2 F um Description: The Con	0 d lexible Mandato Keep the commu nstruction Mana	0 ed County mity safe t	3,472,816 wide/Municipal o rom environment	0 r Financial O al hazards an ision's Materi	0 bligations d natural dis als Testing 1	1,610,328 sasters Laboratory h:	1,862,488	and veri		
F Count Strate Progra	3,472,816 Program Type: Mandate tywide Priority: 1 F egic Objective: PS2 F um Description: The Con	0 d lexible Mandate Ceep the community nstruction Mana ction materials a	0 ed County unity safe f gement ar und proces	3,472,816 wide/Municipal o from environment ad Inspection Dive ses used in constr	0 r Financial O al hazards an ision's Materi	0 bligations d natural dis als Testing 1	1,610,328 sasters Laboratory h:	1,862,488	and veri		of
F Count Strate Progra	3,472,816 Program Type: Mandate tywide Priority: 1 F egic Objective: PS2 F um Description: The Con- construct No. and Title: <u>004</u> <u>DCS</u>	0 d lexible Mandate Keep the commu- nstruction Mana ction materials a <u>C - Building Per</u> 0	0 ed County unity safe f agement ar und proces mits and f	3,472,816 wide/Municipal o from environment ad Inspection Dive ses used in constr	0 r Financial O al hazards an ision's Materi uction of pub	0 bligations d natural dis als Testing lic improve	1,610,328 sasters Laboratory hamments.	1,862,488	and veri	fication o	of
F Count Strate Program Frogram F	3,472,816 Program Type: Mandate tywide Priority: 1 F egic Objective: PS2 F um Description: The Con- construct No. and Title: <u>004 DCS</u> 17,595,763	0 d lexible Mandata Ceep the community instruction Mana ction materials a d d lexible Mandata	o ed County unity safe f agement ar und proces <u>mits and f</u> -141,147 ed County	3,472,816 wide/Municipal o from environment ad Inspection Dive ses used in constr Inspection 17,454,616 wide/Municipal o	0 r Financial O al hazards an ision's Materi uction of pub 0 r Financial O	0 bligations d natural dis als Testing 1 lic improve 0 bligations	1,610,328 sasters Laboratory haments.	1,862,488	and veri	fication o	of

DEVELOPMENT AND CODE SERVICES

	<u>copriations</u>	<u>Reimbur</u> Realignment/ Prop 172	r <u>sements</u> Other	Net Appropriations	Federal	State	Fees/ Other	Fund Balance	Net Cost	Posit	ions V	ehicles
Program No. and Title:		•										
	2,453,086	0	-362,881	2,090,205	0	0	1,829,503	260,702		0	11.0	1
Program Type:												
Countywide Priority: Strategic Objective:				wide/Municipal o	or Financial O	bligations						
Program Description:	and serv		l drainage c	imary or supplem capital improvem							ment	8
Program No. and Title:	<u>006</u> DCS	- Site Improv	ement and	<u>Permits</u>								
4	4,418,071	0	-680,000	3,738,071	0	0	3,685,030	53,041		0	12.0	1
Program Type:	Mandate	d										
Countywide Priority: Strategic Objective:				-		-	inities					
	record in calculati program encroacl	mprovement pl ing and assessi serves the dev hment permits	lans. This p ng infrastru velopment c for constru	with laws and re- rogram provides acture, road and t community by pro- ction in the publi- for oversize load	internal supportant ransit, sewer coviding copies coviding copies	ort for sever onnection, of plans an	al department drainage, and d specification	ts by reviewin water connectors of County	ng buildi ction fee projects	ng per s. Th s, proc	rmits, e cessin	
Program No. and Title:	<u>007</u> <u>DCS</u>											
		0	-145,000	2,542,543	0	0	2,484,361	58,182		0	13.0	5
2	2,687,543	0										
Program Type:	Mandate	d										
2	Mandated	d lexible Manda					inities					
2 Program Type: Countywide Priority:	Mandated 1 F C1 E The Cou orderly I and corr monume roads as	d lexible Manda Develop and su unty Surveyor p land developm her records as r ents controlling required by G	stain livable provides tec ent in comp equired by g the bound overnment	e and attractive n	eighborhoods d enforces con latory requirer l Professions c y Surveyor is public facilitie:	and communditions of a ments and p ode to main also responses s operated a	approval for f erforms techn itain records sible for surve nd maintaine	nical review of of property bo eying and map d by the coun	f records oundarie pping of ity and to	s of su s and count o mair	irvey surve ty	-
2 Program Type: Countywide Priority: Strategic Objective: Program Description: Program No. and Title:	Mandatee : 1 F C1 C : The Cou orderly I and corr monume roads as fair and 008 DCS	d lexible Manda Develop and su unty Surveyor p land developm her records as r ents controlling required by G accurate recor	stain livable provides tec equired by g the bound overnment d of said su	e and attractive n chnical review ar pliance with regu the Business and laries. The Count Code and other p rveys in support and Code Servia	eighborhoods d enforces con latory requirer l Professions c y Surveyor is a public facilities of maintenanc ces Administra	and commu- nditions of a ments and p ode to main also respons s operated a e, improver	approval for f erforms techn ttain records sible for surve nd maintaine nent and oper	nical review o of property be eying and map d by the coun ration of said	f records oundarie pping of ity and to	s of su s and count o mair s.	irvey surve ty ntain a	1
Program Type: Countywide Priority: Strategic Objective: Program Description: Program No. and Title:	Mandatee : 1 F C1 E : The Cou orderly I and corr monume roads as fair and 008 DCS 1,244,736	d lexible Manda Develop and su unty Surveyor j land developm er records as i ents controlling required by G accurate recor <u>c Office of De</u> 0	stain livable provides tec ent in comp required by g the bound overnment d of said su	e and attractive n chnical review ar bliance with regu the Business and laries. The Count Code and other p rveys in support	eighborhoods d enforces con latory requirer l Professions c y Surveyor is a public facilities of maintenanc	and commu- nditions of a nents and p ode to mair also respons s operated a e, improver	approval for f erforms techn itain records sible for surve nd maintaine	nical review of of property bo eying and map d by the coun	f records oundarie pping of ity and to	s of su s and count o mair	irvey surve ty	-
Program Type: Countywide Priority: Strategic Objective: Program Description: Program No. and Title: Program Type:	Mandated : 1 F C1 E : The Cou orderly l and corr monume roads as fair and <u>008</u> <u>DCS</u> 1,244,736	d lexible Manda Develop and su unty Surveyor J land developm her records as 1 ents controlling required by G accurate recor <u>- Office of Dec</u> 0 nary	stain livable provides tec ent in comp required by g the bound overnment d of said su <u>evelopment</u> -1,229,736	e and attractive n chnical review ar pliance with regu the Business and laries. The Count Code and other p rveys in support and Code Servia	eighborhoods d enforces con latory requirer l Professions c y Surveyor is a public facilities of maintenanc ces Administra	and commu- nditions of a ments and p ode to main also respons s operated a e, improver	approval for f erforms techn ttain records sible for surve nd maintaine nent and oper	nical review o of property be eying and map d by the coun ration of said	f records oundarie pping of ity and to	s of su s and count o mair s.	irvey surve ty ntain a	1
Program Type: Countywide Priority: Strategic Objective: Program Description: Program No. and Title:	Mandated : 1 F C1 E : The Cou orderly l and corr monume roads as fair and 008 DCS 1,244,736 Discretio : 5 G	d lexible Manda Develop and su unty Surveyor J land developm her records as 1 ents controlling required by G accurate recor <u>- Office of Dec</u> 0 nary eneral Govern	stain livable provides tec ent in comp required by g the bound overnment d of said su <u>evelopment</u> -1,229,736 ment	e and attractive n chnical review ar pliance with regu the Business and laries. The Count Code and other p rveys in support and Code Servia	eighborhoods d enforces con latory requirer l Professions c y Surveyor is a public facilities of maintenanc ces Administra	and commu- nditions of a ments and p ode to main also respons s operated a e, improver	approval for f erforms techn ttain records sible for surve nd maintaine nent and oper	nical review o of property be eying and map d by the coun ration of said	f records oundarie pping of ity and to	s of su s and count o mair s.	irvey surve ty ntain a	1
Program Type: Countywide Priority: Strategic Objective: Program Description: Program No. and Title: Program Type: Countywide Priority:	Mandated : 1 F C1 E : The Cou orderly I and corr monume roads as fair and 008 DCS 1,244,736 Discretio : 5 G IS In	d lexible Manda Develop and su unty Surveyor j land developm her records as i ents controlling required by G accurate recor <u>- Office of Dec</u> 0 nary seneral Govern nternal Suppor	stain livable provides tec ent in comp required by g the bound overnment d of said su <u>evelopment</u> -1,229,736 ment t	e and attractive n chnical review ar bliance with regu the Business and laries. The Count Code and other p rveys in support and Code Servic 15,000	eighborhoods ad enforces con latory requirer l Professions c y Surveyor is a public facilities of maintenanc ces Administra 0	and communditions of a ments and pode to mair also responses operated a e, improver	approval for f erforms techn tain records sible for surve nd maintaine nent and oper 10,533	nical review o of property be eying and map d by the coun ration of said 4,467	f records oundarie pping of ty and tu facilities	s of su s and count o main s. 0	rvey surve ty ntain a 7.0	0

DEVELOPME	NT AN	ID CO	DE S	Serv	/ICES						21	51	00
										_	-		
<u>Appro</u>	<u>priations</u>	<u>Reir</u> Realignmer Prop 172		<u>ents</u>)ther	Net Appropriations	Federal	State	Fees/ Other	Fund Balance	Net Cost	Posit	tions V	ehicle
GROWTH REQU	EST RI	ECOMM	IEND	ED (A	APPROVED	IN JUNE)							
Program No. and Title: <u>0</u>					-								
	43,567		0	0	43,567	0	0	43,567	0		0	0.0	0
Program Type:	Mandated	1											
Countywide Priority: Strategic Objective:					-		-	asters					
Program Description:		for Additio		iff - Inci	ease in departm	ent overhead a	Illocation to	fund request	for Sr. Accou	ntant to	perfo	orm	
Program No. and Title: <u>(</u>				•	-			0	•				
	4,468		0	0	4,468	0	0	4,468	0		0	0.0	0
Program Type:													
Countywide Priority: Strategic Objective:				-	-		-	asters					
Program Description:	-	for Additio		iff - Inci	ease in departm	ent overhead a	Illocation to	fund request	for Sr. Accou	ntant to	perfo	orm	
Program No. and Title: <u>(</u>	04 DCS	0		ts and I	nspection								
	434,518		0	0	434,518	0	0	434,518	0		0	3.0	0
Program Type:													
Countywide Priority: Strategic Objective:				-	-		-	asters					
Program Description:	Request	for Additio	onal Sta	iff - 2.0	FTE Building Ir	nspector II, Ra	nge A; 1.0 F	TE Associat	e Civil Engine	er			
Program No. and Title: <u>0</u>	<i>04 DCS</i>	Ruilding	Dormi	ts and I	nenaction								
1097um 100. unu 1110. <u>v</u>	45,689	Ŭ	0	0	45,689	0	0	45,689	0		0	0.0	0
Program Type:	Mandated	1			,			,					
Countywide Priority: Strategic Objective:	1 Fl	exible Ma						asters					
Program Description:	Request	-	onal Sta	-					for Sr. Accou	ntant to	perfo	orm	
Program No. and Title: <u>(</u>	<u>05</u> <u>DCS</u> 5,586		Districts	<u>8</u> 0	5,586	0	0	5,586	0		0	0.0	0
Program Type:	Self-Supr	orting											
Countywide Priority: Strategic Objective:	1 Fl	exible Ma		-	wide/Municipal	or Financial O	bligations						
Program Description:	Request	for Additio	nal Sta	ff - Inci	ease in denartm	ent overhead a	llocation to	fund request	for Sr. Accou	ntant to	nerfo	orm	

DEVELOPMENT AND CODE SERVICES

	ropriations	<u>Re</u> alignm Prop 17			Net Appropriations	Federal	State	Fees/ Other	Fund Balance	Net Cost	Positi	ions V	ehicle
Program No. and Title.		- Site Im											
	5,921		0	0	5,921	0	0	5,921	0		0	0.0	0
Program Type.													
Countywide Priority Strategic Objective:				-	1		0	nities					
Program Description		for Addit ent-wide		ff - Incre	ase in departme	nt overhead a	llocation to f	fund request	for Sr. Accou	ntant to	perfo	rm	
Program No. and Title.	007 DCS	- Survey.	<u>s</u>										
	16,141		0	0	16,141	0	0	16,141	0		0	0.0	0
Program Type.	Mandated	1											
Program Description Program No. and Title.			-	Fech II to	Survey Party C	hief.							
	6,479		0	0	6,479	0	0	6,479	0		0	0.0	0
Program Type:	Mandated	1											
				•	1	r Financial O	U						
Countywide Priority Strategic Objective.	C1 D	evelop a	nd sustan	1 livable	and attractive ne	eighborhoods	and commu	nities					
	Request		tional Sta			-			for Sr. Accou	ntant to	perfo	rm	
Strategic Objective.	Request departm	for Addit ent-wide	tional Sta duties.	.ff - Incre	ase in departme	nt overhead a	llocation to f		for Sr. Accou	ntant to	perfo	rm	
Strategic Objective. Program Description	Request departm	for Addit ent-wide	tional Sta duties. o <u>f Develo</u>	.ff - Incre	ase in departme	nt overhead a	llocation to f		for Sr. Accou	intant to	perfo	rm 1.0	0
Strategic Objective. Program Description	 Request department <u>008</u> <u>DCS</u> 111,710 	for Addit ent-wide	tional Sta duties. o <u>f Develo</u>	ff - Incre	ase in departme nd Code Servic	nt overhead a	llocation to f	fund request		ntant to			0
Strategic Objective. Program Description Program No. and Title.	 Request department 008 DCS 111,710 Discretio 5 G 	for Addit ent-wide - Office of nary eneral Go	tional Sta duties. o <u>f Develo</u> 0 -	off - Incre D <u>pment a</u>	ase in departme nd Code Servic	nt overhead a	llocation to f	fund request		ntant to			0

2151000

GROWTH RE	QUEST RECO	OMMEN	NDED (AP	PROVED IN	I JUNE)							
	674,079	0	-111,710	562,369	0	0	562,369	0	0	4.0	0	

DEVELOPME	ENT AN	ND CODE	E SER	VICES						2151	10
	oropriations	<u>Reimbu</u> Realignment/ Prop 172	Other	Net Appropriations	Federal	State	Fees/ Other	Fund Balance	Net Cost	Positions	Veh
GROWTH REQ Program No. and Title				<u> </u>	IN SEPTE	MBER)	199,330	0		0 1.0	0
Program Type Countywide Priorit <u></u> Strategic Objective	y: 1 F	lexible Manda		ywide/Municipal c	or Financial C	bligations					

2151000

Positions Vehicles

1.0 0

GRAND TOTAL FUNDED										
57,730,647	0	-3,431,850	54,298,797	0	0	42,866,212	11,432,585	0	247.0) 138

Summary									
Classification	2016-17 Actual	2017-18 Actual	2017-18 Adopted	2018-19 Recommend	2018-19 Adopted by the Board o Supervisors				
1	2	3	4	5	6				
Total Requirements	15,958,464	15,663,787	20,291,994	22,608,147	22,608,14				
Total Financing	20,855,959	21,683,351	20,291,994	22,608,147	22,608,147				
Net Cost	(4,897,495)	(6,019,564)	-	-					

PROGRAM DESCRIPTION:

This Special Revenue fund provides financing for building safety and inspection services performed by the Building Permits and Inspection Division (BPID) in the Unincorporated Area of Sacramento County. The actual costs of services provided to the Unincorporated Area are reimbursed by building permit fees deposited directly to the fund. The funds are transferred from this budget unit to Office of Development and Code Services budget unit 2151000.

MISSION:

To provide financing through Building Permit fees and direct charges for services delivered to ensure compliant privately-built structures within the Sacramento County Unincorporated Area.

GOALS:

- Ensure financing is available for division operations via fees and labor rates.
- Collect Building Permit fees as directed by the fee ordinance adopted by the Board of Supervisors.

SIGNIFICANT DEVELOPMENTS DURING FY 2017-18:

Residential building permit revenue in the Unincorporated Area is estimated to be 4.5 percent higher than the prior fiscal year and commercial building permit revenue in the Unincorporated Area is estimated to be 18.0 percent higher than the prior fiscal year.

FY 2018-19 APPROVED RECOMMENDED BUDGET

SIGNIFICANT CHANGES FOR FY 2018-19:

The Building Permits and Inspection Division is requesting additional staff to assist with the current workload generated by the increases in building permit activity. Permit activity is expected to continue to increase based on the BIA's forecast of a ten percent to 20 percent increase in housing construction for 2018-19.

FUND BALANCE FOR FY 2018-19:

Available fund balance is \$5,633,885 due to an estimated \$1,213,654 increase in revenues as well as an estimated \$4,420,231 decrease in expenditures in comparison to the Fiscal Year 2017-18 budget.

BUDGET RESERVE BALANCES FOR FY 2018-19:

Reserve for Future Services- \$4,127,254

This reserve balance is maintained to meet future service requirements as County Building Permit fees are paid in advance of services performed. Ideally, this reserve balance should represent 25 percent of the operating budget in order to finish work in progress in the event of incorporations, annexations, unavoidable cost increases or a significant decrease in permit revenue during any one budget year. Reserve remains unchanged from Fiscal Year 2017-18 Adopted Budget.

FY 2018-19 BUDGET RECOMMENDED FOR ADOPTION

	ADJUSTMENTS TO APPROVED RECOMMENDED 2018-19 BUDGET Budget Unit: 2150000 - Building Inspection										
Detail by Revenue Category and Expenditure Object		Approved Recommended Budget 2018-19	I	Recommended For Adopted Budget 2018-19		Variance					
Fund Balance	\$	5,633,885	\$	6,019,564	\$	385,679					
Licenses, Permits & Franchises		16,135,000		16,135,000		-					
Fines, Forfeitures & Penalties		7,500		7,500							
Revenue from Use Of Money & Property		30,000		30,000							
Intergovernmental Revenues		11,000		11,000							
Charges for Services		402,583		402,583		-					
Miscellaneous Revenues		2,500		2,500		-					
Total Revenue	\$	22,222,468	\$	22,608,147	\$	385,679					
Services & Supplies	\$	21,777,468	\$	22,163,147	\$	385,679					
Other Charges		445,000		445,000							
Total Expenditures/Appropriations	\$	22,222,468	\$	22,608,147	\$	385,679					
Net Cost	\$	-	\$	-	\$	-					

DESCRIPTION OF CHANGES FROM APPROVED RECOMMENDED BUDGET:

- <u>Rebudget/ Reserve/ Fund Balance Changes</u>
 - Fund Balance has increased \$385,679 due to higher than anticipated permit revenues and lower than anticipated labor distribution expenses.
 - Appropriations have increased \$385,679 due to the increase in Fund Balance.

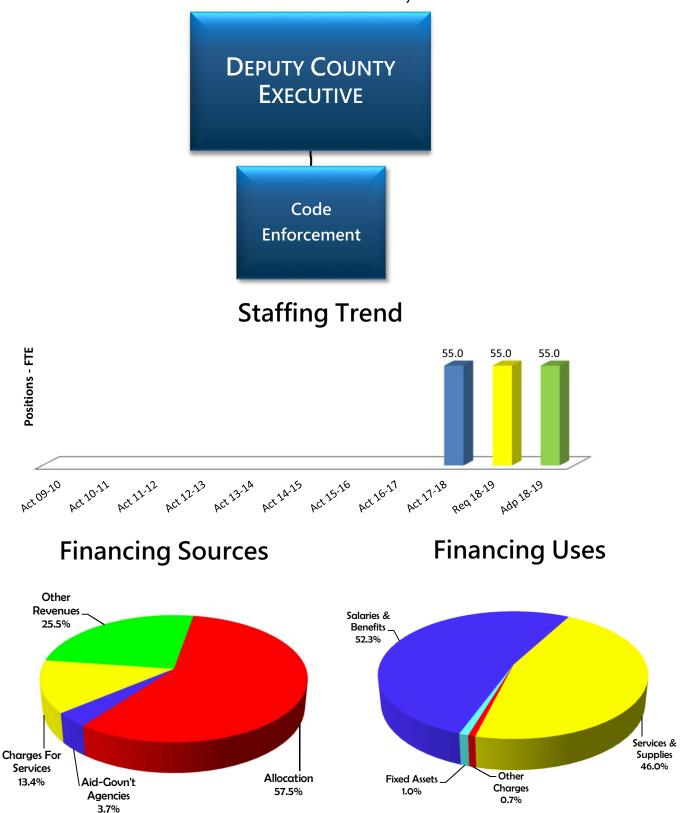
SCHEDULE:

State Controller Schedule County Budget Act January 2010	Detail		Schedule 9					
		Budget Un	it 21500	000) - Building In	sp	ection	
		Function	n PUBL	IC.	PROTECTIO	Ν		
		Activit		cti	on / Inspectio	on		
		Fund	d 021A	- E	BUILDING INS	SPE	CTION	
Detail by Revenue Category and Expenditure Object		2016-17 Actual	2017-18 Actual		2017-18 Adopted	Re	2018-19 ecommended	2018-19 Adopted by the Board of Supervisors
1		2	3		4		5	6
Fund Balance	\$	4,382,962 \$	4,897,494	\$	4,897,494	\$	6,019,564	\$ 6,019,564
Licenses, Permits & Franchises		15,901,803	16,090,077		15,000,000		16,135,000	16,135,000
Fines, Forfeitures & Penalties		-	-		7,500		7,500	7,500
Revenue from Use Of Money & Property		87,479	161,750		15,000		30,000	30,000
Intergovernmental Revenues		9,337	18,412		11,000		11,000	11,000
Charges for Services		462,121	503,655		350,000		402,583	402,583
Miscellaneous Revenues		12,257	11,963		11,000		2,500	2,500
Total Revenue	\$	20,855,959 \$	21,683,351	\$	20,291,994	\$	22,608,147	\$ 22,608,147
Reserve Provision	\$	1,500,000 \$		\$	-	\$	-	\$-
Services & Supplies		14,062,982	15,240,986		19,846,994		22,163,147	22,163,147
Other Charges		395,482	422,801		445,000		445,000	445,000
Total Expenditures/Appropriations	\$	15,958,464 \$	5 15,663,787	\$	20,291,994	\$	22,608,147	\$ 22,608,147
Net Cost	\$	(4,897,495) \$	6,019,564)	\$	-	\$	-	\$ -

2018-19 PROGRAM INFORMATION

BU:	2150000	Building	[nspect	ion							
	<u>Appropriations</u>	<u>Reimburs</u> Realignment/ Prop 172	ements Other	Net Appropriations	Federal	State	Fees/ Other	Fund Balance	Net Cost	Positions	Vehicl
UNDI	ED										
rogram	No. and Title: <u>001</u> <u>Build</u> 22,608,147	<i>ling Inspection</i> 0	0	22,608,147	0	0	16,588,583	6,019,564		0 0.	0 0
,	Program Type: Mandated		0	22,000,117	0	0	10,000,000	0,019,501		0 0.	0 0
Progra	um Description: Building	g Inspection pro	vides insp	ection, plan revie	ew and permit	issuance fo	or all private of	construction in	the Co	untv	
FUN	DED 22,608,147	0	0	22,608,147	0	0	16,588,583	6,019,564		0 0.	0 0
FUN		0	0	22,608,147	0	0	16,588,583				0 0

DEPARTMENTAL STRUCTURE BARRY CHAMBERLAIN, CHIEF



	Summar	у			
Classification	2016-17 Actual	2017-18 Actual	2017-18 Adopted	2018-19 Recommend	2018-19 Adopted by the Board of Supervisors
1	2	3	4	5	6
Total Requirements	8,635,049	9,317,889	9,531,215	10,491,230	10,491,230
Total Financing	3,957,558	4,163,542	4,022,902	4,458,171	4,458,171
Net Cost	4,677,491	5,154,347	5,508,313	6,033,059	6,033,059
Positions	0.0	55.0	53.0	55.0	55.0

PROGRAM DESCRIPTION:

- Effective May 11, 2017, the Board of Supervisors abolished the Department of Community Development and created the Public Works and Infrastructure Agency and the Office of Development and Code Services within the Public Works and Infrastructure Agency. The Office is comprised of five divisions; Administrative Services, Building Permits and Inspection, Code Enforcement, and County Engineering (all from the former Department of Community Development), and Construction Management and Inspection from the Department of General Services.
- The Code Enforcement Division strives to improve and maintain property values in Sacramento County neighborhoods by enforcing the County Zoning and Nuisance Code, the Housing Code, and the Vehicle Abatement Ordinance. Code Enforcement Officers are organized into four teams including General Code Enforcement, Neighborhood Livability Initiative, Rental Housing Inspection Program and Substandard/Dangerous Housing Code Enforcement of land use programs address public nuisances including, but not limited to, enforcement of land use regulations, the boarding of abandoned structures, removal of junk and rubbish, removal of abandoned and/or wrecked vehicles, civil and criminal citations, and demolition of dangerous buildings. In an effort to ensure quality housing standards in the unincorporated Sacramento County, Code Enforcement also conducts comprehensive inspections of rental housing units through the Rental Housing and Registration Inspection Program.
- Please see Budget Unit 2151000 for information on the other divisions in the Office of Development and Code Services.

MISSION:

To promote and maintain a high quality of life where people live, work, and play.

GOALS:

- Assist with improving the physical, social, and economic health of communities by proactively educating and engaging residents in code compliance efforts.
- Ensure all County Code Enforcement Officers are certified through CACEO (California Association of Code Enforcement Officers).

SIGNIFICANT DEVELOPMENTS DURING FY 2017-18:

Illegal dumping staff increased from two to four and includes 1.0 Office Assistant position to provide administrative support, with an increase in funding from the Solid Waste Authority (SWA). This has allowed for additional enforcement of illegal dumping, increased public outreach, and responses to complaints being handled more quickly and efficiently. The new officer will be tasked with inspecting the 2000+ apartment complexes for compliance.

FY 2018-19 APPROVED RECOMMENDED BUDGET

SIGNIFICANT CHANGES FOR FY 2018-19:

- Continued development of the illegal dumping and marijuana programs. These two programs will become a team within Code Enforcement to better address complaints, by increased tracking of cases and developing specific cases types for illegal dumping and SWA cases.
- With the development of online rental housing registration, Code Enforcement is working to greatly increase the number of rental properties and units inspected, and the number of rental properties registered with the program.

STAFFING LEVEL CHANGES FOR FY 2018-19:

The following position changes were made by various Salary Resolution Amendments during Fiscal Year 2017-18:

Code Enforcement Officer II	 1.0
Office Assistant II	 <u>1.0</u>

Total 2.0

FY 2018-19 BUDGET RECOMMENDED FOR ADOPTION

	 PPROVED RECOMMEN nit: 5725729 - Code Enf		
Detail by Revenue Category and Expenditure Object	Approved Recommended Budget 2018-19	Recommended For Adopted Budget 2018-19	Variance
Licenses, Permits & Franchises	\$ 1,400,000	\$ 1,400,000	\$
Fines, Forfeitures & Penalties	210,000	210,000	
Intergovernmental Revenues	385,000	385,000	
Charges for Services	1,402,500	1,402,500	
Miscellaneous Revenues	960,671	1,060,671	100,000
Total Revenue	\$ 4,358,171	\$ 4,458,171	\$ 100,000
Salaries & Benefits	\$ 5,410,234	\$ 5,485,046	\$ 74,812
Services & Supplies	2,325,829	2,325,829	
Other Charges	77,800	77,800	
Equipment	-	100,000	100,000
Expenditure Transfer & Reimbursement	2,502,555	2,502,555	
Total Expenditures/Appropriations	\$ 10,316,418	\$ 10,491,230	\$ 174,812
Net Cost	\$ 5,958,247	\$ 6,033,059	\$ 74,812
Positions	55.0	55.0	0.0

DESCRIPTION OF CHANGES FROM APPROVED RECOMMENDED BUDGET:

- The Allocation (net cost) has increased \$74,812.
- Rebudget Changes
 - Appropriations have increased \$100,000 due to rebudgeting \$100,000 for the purchase of new surveillance cameras for the illegal dumping enforcement program. Funds from the Solid Waste Authority (SWA) for this expense were approved late in Fiscal Year 2017-18, and four cameras were ordered, but not invoiced before the close of the fiscal year. An appropriation increase is needed to pay this invoice, and order remaining cameras in Fiscal Year 2018-19.
 - Revenues have increased \$100,000 due to the rebudgeting of \$100,000 in funding from SWA for the purchase of the surveillance cameras.
- Other Changes
 - Appropriations have increased \$74,812 due to an anticipated increase in negotiated cost of living adjustments.

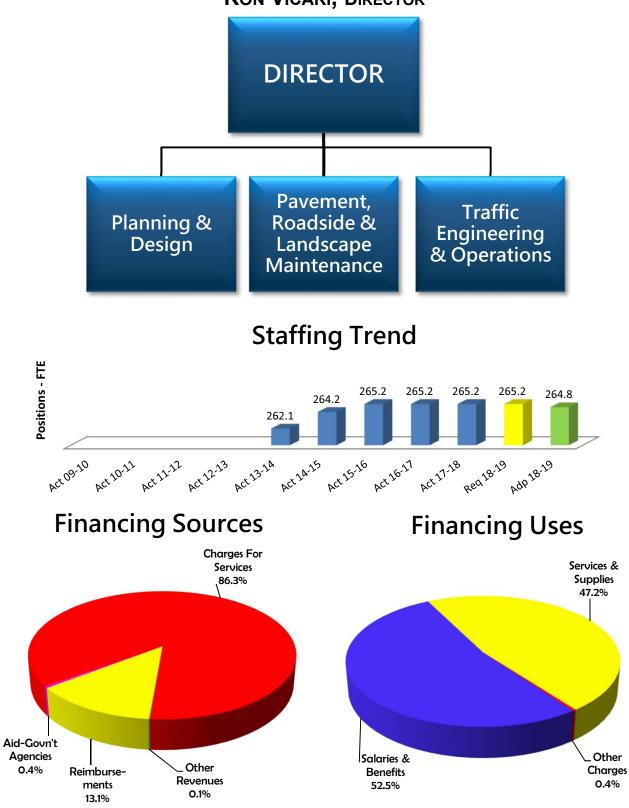
SCHEDULE:

State Controller ScheduleCounty Budget ActDJanuary 2010	etail	Schedule 9				
		Budget Uni	t 572572	29 - Code Enfo	rcement	
		Functior	n PUBLI	C PROTECTIO	N	
		Activity	/ Other I	Protection		
		Fund	d 001A -	GENERAL		
Detail by Revenue Category and Expenditure Object		2016-17 Actual	2017-18 Actual	2017-18 Adopted	2018-19 Recommended	2018-19 Adopted by the Board of Supervisors
1		2	3	4	5	6
Licenses, Permits & Franchises	\$	1,396,947 \$	1,396,482 \$	5 1,410,000	\$ 1,400,000	\$ 1,400,000
Fines, Forfeitures & Penalties		109,765	231,182	138,000	210,000	210,000
Intergovernmental Revenues		464,816	343,146	400,000	385,000	385,000
Charges for Services		1,247,445	1,294,483	1,295,500	1,402,500	1,402,500
Miscellaneous Revenues		738,585	898,249	779,402	1,060,671	1,060,67
Total Revenue	\$	3,957,558 \$	4,163,542 \$	4,022,902	\$ 4,458,171	\$ 4,458,17
Salaries & Benefits	\$	4,675,961 \$	4,741,955 \$	4,879,765	\$ 5,485,046	\$ 5,485,046
Services & Supplies		1,789,279	2,059,979	2,047,774	2,325,829	2,325,829
Other Charges		17	44,658	80,368	77,800	77,800
Equipment		-	-	-	100,000	100,000
Interfund Charges		400,000	688,886	712,693	706,465	706,465
Intrafund Charges		1,978,055	1,797,043	1,810,615	1,796,090	1,796,090
Intrafund Reimb		(208,263)	(14,632)	-	-	
Total Expenditures/Appropriations	\$	8,635,049 \$	9,317,889 \$	9,531,215	\$ 10,491,230	\$ 10,491,230
Net Cost	\$	4,677,491 \$	5,154,347 \$	5,508,313	\$ 6,033,059	\$ 6,033,059
Positions		0.0	55.0	53.0	55.0	55.0

BU:	5725729	Code Enf	orceme	nt							
	<u>Appropriations</u>	<u>Reimburs</u> Realignment/ Prop 172	<u>ements</u> Other	Net Appropriations	Federal	State	Fees/ Other	Fund Balance	Net Cost	Positions	Vehic
UNDE	ED										
Program	No. and Title: <u>001</u> <u>DCS</u>	- Code Enforce	<u>ement</u>								
	10,491,230	0	0	10,491,230	0	385,000	4,073,171	0	6,033,05	9 55.0	31
P	Program Type: Discretion	nary									
	tywide Priority: 4 Si										
Strate	gic Objective: PS2 K m Description: Code En County. are used demoliti	feep the communiforcement inverse staff tries to account of the st	nity safe f stigates vie chieve volu ding struct s buildings	rom environment olations of housin untary complianc tures, removing ju s. The goal is to n	ng, zoning an e through not 1nk and rubbi	d vehicle ab ification and sh and junk	atement laws d education. vehicles, civ	When necessa il citations, cr	ary, legal iminal cit	procedur ations ar	res
Strate	egic Objective: PS2 K m Description: Code En County. are used demoliti residents	feep the communiforcement inverse Staff tries to act including board on of dangerous	nity safe f stigates vie chieve volu ding struct s buildings	rom environment olations of housin untary complianc tures, removing ju s. The goal is to n	ng, zoning an e through not 1nk and rubbi	d vehicle ab ification and sh and junk	atement laws d education. vehicles, civ	When necessa il citations, cr	ary, legal iminal cit	procedur ations ar	res nd
Strate Progra	gic Objective: PS2 K m Description: Code En County. are used demoliti residents	Leep the communitation of the	nity safe f stigates vio chieve volu ding struct s buildings usiness ow	rom environment olations of housir untary complianc tures, removing ju s. The goal is to r vners.	ng, zoning an e through not ınk and rubbi maintain and	d vehicle ab ification and sh and junk improve pro	atement laws d education. vehicles, civ operty values	When necessa il citations, cr and the qualit	ary, legal iminal cit ty of life f	procedur ations ar	res nd

2018-19 PROGRAM INFORMATION

DEPARTMENTAL STRUCTURE RON VICARI, DIRECTOR



	Summar	у			
Classification	2016-17 Actual	2017-18 Actual	2017-18 Adopted	2018-19 Recommend	2018-19 Adopted by the Board of Supervisors
1	2	3	4	5	6
Total Requirements	52,385,624	51,379,838	54,327,549	54,870,920	54,870,920
Total Financing	52,484,830	51,388,000	54,327,549	54,870,920	54,870,920
Net Cost	(99,206)	(8,162)	-	-	
Positions	265.2	265.2	265.2	264.8	264.8

PROGRAM DESCRIPTION:

The Department of Transportation (DOT) provides road improvement services in the unincorporated area of Sacramento County and has three broad areas of responsibility: planning, programs and design; pavement, roadside and landscape maintenance; and traffic engineering and operations.

- Planning, Programs and Design:
 - Planning (Development Services) Reviews planning entitlement applications for development plans/projects to assess impacts to the County's transportation system and conformance with applicable standards and policies; reviews private roadway traffic improvement plans for conformance with improvement standards; performs and reviews traffic impact studies, environmental documents, infrastructure finance plans, etc., for development plans/applications; and provides DOT staff support to the Planning Commission and Board of Supervisors for traffic/transportation issues associated with proposed development items.
 - Regional and Long-Range Planning Provides long-range planning services relative to sub regional and regional transportation issues; coordinates development and update of transportation components of the General Plan, community plans and special planning areas; serves as the Department's primary contact for countywide and regional planning processes and activities (i.e. Mobility Strategies, Sacramento Area Council of Governments [SACOG], Blueprint, Metropolitan Transportation Plan, Metropolitan Transportation Improvement Program, Regional Transit [RT] Long Range Plans, etc.); and represents the Department in ongoing multi-jurisdictional forums including SACOG, Sacramento Transportation Authority, RT, Sacramento Transportation and Air Quality Collaborative, and other county departments and agencies.
 - **Transportation Programs** Manages the Department's capital improvement program and local, state and federal transportation funding programs; manages the Department's alternative modes programs which include the Bikeway Master Plan, Pedestrian Master Plan, Americans with Disabilities Act Transition Plan, and the county's rural transit programs.
 - **Design** Prepares plans and specifications for county highways, bridges, landscape, signal and lighting system contracts; coordinates plans and secures agreements with other agencies; determines use of highway rights-of-way for sewer, drainage, utilities and communication facilities; reviews encroachment permits; reviews plans and specifications for private development of improvements to existing county roads; and administers the County's tree program.

PROGRAM DESCRIPTION (cont.):

- Pavement, Roadside and Landscape Maintenance:
 - Maintains and repairs all public street and roadway facilities.
 - Repairs or replaces steel guardrails, soundwalls, pedestrian walkways and fences; maintains roadside shoulders, ditches, curbs, culverts and gutters; and operates and maintains movable and fixed bridges.
 - Provides maintenance of street trees and landscaped areas.

• Traffic Engineering and Operations:

- Engineering Prepares traffic reports and conducts studies pertaining to traffic conditions; investigates traffic problems; conducts safety studies and research; makes recommendations for improvements on existing streets and highways; reviews designs for new construction; and approves traffic handling and control for construction projects on county roads. Also develops priority lists of potential projects; submits project proposals to other agencies; and administers the residential street speed control, radar enforcement and school crossing guard programs.
- Operations Sets and monitors the timing of all county traffic signal systems and networks; administers the traffic safety program; maintains existing traffic signal, highway lighting and general street lighting equipment; inspects and tests new traffic signal control equipment; advises on traffic signal and lighting construction projects; installs and maintains all traffic and street name signs, pavement markings and bikeway striping; and administers the Graffiti Removal Program.

MISSION:

To monitor, evaluate and continuously improve the transportation system by:

- Maintaining and operating the existing infrastructure to design standards.
- Respecting the environment during daily activities.
- Cooperating with others to address common interests.
- Planning, designing and constructing transportation facilities to accommodate a changing community.
- Using public funds responsibly.
- Informing and educating customers regarding transportation issues.

GOALS:

- Increase customer awareness of services provided to communities through a multimedia campaign.
- Utilizing a seven to ten year repair or replacement program, maintain the quality of all regulatory, warning and guide signs.
- Prevent the deterioration of paved surfaces, improve drainage and insure visibility of roadside markers and signs by controlling vegetation growth along streets and highways.
- Reduce delays and increase the average speed over the length of a given corridor to improve travel times.

SIGNIFICANT DEVELOPMENTS DURING FY 2017-18:

- Upgrade to the Department's maintenance management system.
- Completion of over \$2 million worth of work force pavement work funded by SB1 (Local Streets and Roads).
- Centralization of DOT staff at Bradshaw reducing future costs of maintaining two locations.

FY 2018-19 APPROVED RECOMMENDED BUDGET

SIGNIFICANT CHANGES FOR FY 2018-19:

Integration of the Department's new maintenance management system with the 311 service request system and COMPASS personnel and time keeping processes.

FUND BALANCE FOR FY 2018-19:

Available fund balance is \$0.00.

BUDGET RESERVE BALANCES FOR FY 2018-19:

Working Capital Reserve — \$8,042,083

Reserve remains unchanged from the Fiscal Year 2017-18 Adopted Budget.

FY 2018-19 BUDGET RECOMMENDED FOR ADOPTION

	 PPROVED RECOMMEN 960000 - Department of			
Detail by Revenue Category and Expenditure Object	Approved Recommended Budget 2018-19	F	Recommended For Adopted Budget 2018-19	Variance
Fund Balance	\$ - :	\$	8,162 \$	8,16
Fines, Forfeitures & Penalties	2,000		2,000	
Revenue from Use Of Money & Property	76,308		76,308	
Intergovernmental Revenues	256,000		256,000	
Charges for Services	54,528,450		54,528,450	
Total Revenue	\$ 54,862,758	\$	54,870,920 \$	8,16
Salaries & Benefits	\$ 33,148,333	\$	33,148,333 \$	
Services & Supplies	21,837,929		21,846,091	8,16
Other Charges	224,976		224,976	
Equipment	15,000		15,000	
Expenditure Transfer & Reimbursement	(363,480)		(363,480)	
Total Expenditures/Appropriations	\$ 54,862,758	\$	54,870,920 \$	8,16
Net Cost	\$ - :	\$	- \$	
Positions	265.2		264.8	0.

DESCRIPTION OF CHANGES FROM APPROVED RECOMMENDED BUDGET:

- Appropriations and revenues have not changed.
- <u>Rebudget/Reserve/Fund Balance Changes</u>
 - Fund Balance has increased \$8,162 due to a very slight over recovery from labor rates.
 - Appropriations have increased \$8,162 due to rebudgeting for fuel cost for light equipment. The increase in appropriations is offset by increased fund balance.

STAFFING LEVEL CHANGES FROM APPROVED RECOMMENDED BUDGET:

The following position changes are included as part of the Fiscal Year 2018-19 Adopted Budget if applicable:

Total	Λ
Senior Office Assistant	0
Administrative Services Officer 1 0.6	6

Total -0.4

SCHEDULE:

and Expend Fund Balance Reserve Rele Fines, Forfeitu Revenue from Property Intergovernme Charges for S			Budget Uni		County of Sacramento Detail of Financing Sources and Financing Uses Governmental Funds Fiscal Year 2018-19							
and Expend Fund Balance Reserve Rele Fines, Forfeitu Revenue from Property Intergovernme Charges for S				t 29600	00	- Departmen	t of Transportatio	on				
and Expend Fund Balance Reserve Rele Fines, Forfeitu Revenue from Property Intergovernme Charges for S			Functior	D PUBL	IC	WAYS & FAC	CILITIES					
and Expend Fund Balance Reserve Rele Fines, Forfeitu Revenue from Property Intergovernme Charges for S			Activity	Public	c V	Vays						
and Expend Fund Balance Reserve Rele Fines, Forfeitu Revenue from Property Intergovernme Charges for S			Fund	005B	- D	PARTMEN	OF TRANSPOR	ΓΑΤΙΟΝ				
Fund Balance Reserve Rele Fines, Forfeitu Revenue from Property Intergovernme Charges for S	enue Category liture Object		2016-17 Actual	2017-18 Actual		2017-18 Adopted	2018-19 Recommended	2018-19 Adopted by the Board of Supervisors				
Reserve Rele Fines, Forfeitu Revenue from Property Intergovernme Charges for S	1		2	3		4	5	6				
Fines, Forfeitu Revenue from Property Intergovernme Charges for S	9	\$	945,034 \$	99,207	\$	99,207	\$ 8,162	\$ 8,162				
Revenue from Property Intergovernme Charges for S	ease		3,000,000	-		-	-	-				
Property Intergovernme Charges for S	ures & Penalties		6,493	2,884		-	2,000	2,000				
Charges for S	n Use Of Money &		88,744	114,977		58,402	76,308	76,308				
6	ental Revenues		283,307	585,908		257,000	256,000	256,000				
	Services		48,151,862	50,554,911		53,912,940	54,528,450	54,528,450				
Miscellaneous	s Revenues		9,390	30,113		-	-	-				
Total Revenue	е	\$	52,484,830 \$	51,388,000	\$	54,327,549	\$ 54,870,920	\$ 54,870,920				
Salaries & Be	enefits	\$	32,525,025 \$	31,140,046	\$	33,278,624	\$ 33,148,333	\$ 33,148,333				
Services & Su	upplies		19,633,132	20,075,500		20,762,923	21,846,091	21,846,091				
Other Charge	es		650,712	489,365		563,502	224,976	224,976				
Equipment			44,569	49,578		76,500	15,000	15,000				
Interfund Cha	irges		-	120,000		120,000	120,000	120,000				
Interfund Reir	mb		(467,814)	(494,650)		(474,000)	(483,480)	(483,480)				
Intrafund Cha	irges		7,131,565	7,297,080		7,600,252	7,809,654	7,809,654				
Intrafund Reir	mb		(7,131,565)	(7,297,081)		(7,600,252)	(7,809,654)	(7,809,654)				
Total Expendi	itures/Appropriations	s \$	52,385,624 \$	51,379,838	\$	54,327,549	\$ 54,870,920	\$ 54,870,920				
Net Cost		\$	(99,206) \$	(8,162)	\$	-	\$-	\$ -				

2018-19 PROGRAM INFORMATION

	2960000	Transpor	tation									
	Appropriations	<u>Reimburs</u> Realignment/ Prop 172	sements Other	Net Appropriations	Federal	State	Fees/ Other	Fund Balance	Net Cost	Posi	itions V	ehicle
FUNDI	ED											
Program	No. and Title: <u>001</u> <u>Dep</u>	artment Admin	<u>istration</u>									
	7,885,962	0	-7,809,654	76,308	0	0	76,308	0		0	25.6	5
	Program Type: Mandate											
	tywide Priority: 1 F egic Objective: T F		•	-		bligations						
Sirui	egic Objective: 1 f	solster sale and	efficient r	novement of peop	one and goods							
Progra	am Description: Admini	strative support	for Transp	portation Departm	nent in the are	as of financ	ial manageme	ent and admin	istration			
Program	No. and Title: 002 Plan	ning. Program	s and Des	sign								
0	9,652,020	0	0	9,652,020	0	0	9,652,020	0		0	49.2	7
j	Program Type: Mandate	d										
	tywide Priority: 1 F		ed County	wide/Municipal c	r Financial O	hligations						
						onguions						
Strat	egic Objective: T H	Bolster safe and	efficient r	novement of peop	ole and goods							
					•							
	egic Objective: T H				•							
					•							
Progra	am Description: Transpo No. and Title: <u>003</u> <u>Nor</u> a	ortation planning (h Area Paveme	g, enginee ent and Ro	ring and design su	apport.							
Progra	um Description: Transpo	ortation planning	g, enginee	ring and design su	apport.	0	10,302,793	0		0	36.0	16
Progra Program	am Description: Transpo No. and Title: <u>003</u> <u>Nor</u> a	ortation planning t <u>h Area Pavema</u> 0	g, enginee ent and Ro	ring and design su	apport.	0	10,302,793	0		0	36.0	16
Progra Program Coun	am Description: Transpo No. and Title: <u>003</u> <u>Norr</u> 10,302,793 Program Type: Mandate tywide Priority: 1 F	ortation planning t <u>h Area Paveme</u> 0 d tlexible Mandat	g, enginee e <u>nt and Ra</u> 0 ed County	ring and design su padside Maintena 10,302,793 rwide/Municipal c	upport. unce 0 or Financial O		10,302,793	0		0	36.0	16
Progra Program Coun	am Description: Transpo No. and Title: <u>003</u> <u>Nora</u> 10,302,793 Program Type: Mandate	ortation planning t <u>h Area Paveme</u> 0 d tlexible Mandat	g, enginee e <u>nt and Ra</u> 0 ed County	ring and design su padside Maintena 10,302,793 rwide/Municipal c	upport. unce 0 or Financial O		10,302,793	0		0	36.0	16
Program Program Coun Strat	am Description: Transpo No. and Title: <u>003</u> <u>Norr</u> 10,302,793 Program Type: Mandate tywide Priority: 1 F	ortation planning t <u>h Area Paveme</u> 0 td 'lexible Mandat Bolster safe and	g, enginee ent and Ro 0 ed County efficient r	ring and design su padside Maintena 10,302,793 wide/Municipal c novement of peop	upport. 0 or Financial O ole and goods	bligations		0		0	36.0	16
Program Program Coun Strat	am Description: Transpo No. and Title: <u>003</u> <u>Norr</u> 10,302,793 Program Type: Mandate tywide Priority: 1 F egic Objective: T F	ortation planning t <u>h Area Paveme</u> 0 td 'lexible Mandat Bolster safe and	g, enginee ent and Ro 0 ed County efficient r	ring and design su padside Maintena 10,302,793 wide/Municipal c novement of peop	upport. 0 or Financial O ole and goods	bligations		0		0	36.0	16
Program Program Coun Strat Progra	am Description: Transpo No. and Title: <u>003</u> <u>Norr</u> 10,302,793 Program Type: Mandate tywide Priority: 1 F egic Objective: T F	ortation planning th Area Paveme 0 d d Clexible Mandat 3olster safe and n and repair all	g, enginee ent and Ra 0 ed County efficient r public stra	ring and design su padside Maintena 10,302,793 wide/Municipal c novement of peop	upport. 0 or Financial O ole and goods	bligations		0		0	36.0	16
Program Program Coun Strat Progra	am Description: Transpo No. and Title: <u>003</u> <u>Norn</u> 10,302,793 Program Type: Mandate tywide Priority: 1 F egic Objective: T F um Description: Maintai	ortation planning th Area Paveme 0 d Clexible Mandat Bolster safe and n and repair all ntenance Opera	g, enginee ent and Ra 0 ed County efficient r public stro utions	ring and design su padside Maintena 10,302,793 wide/Municipal c novement of peop eets in County, No	upport. 0 or Financial O ole and goods orth of the An	bligations nerican Riv	er.					
Program Program Coun Strat Program	am Description: Transpo No. and Title: <u>003</u> <u>Nor</u> 10,302,793 Program Type: Mandate tywide Priority: 1 F egic Objective: T F am Description: Maintai No. and Title: <u>004 Mai</u> 7,585,913	ortation planning th Area Paveme 0 d d Clexible Mandat Bolster safe and n and repair all ntenance Opera 0	g, enginee ent and Ra 0 ed County efficient r public stra	ring and design su padside Maintena 10,302,793 wide/Municipal c novement of peop	upport. 0 or Financial O ole and goods	bligations		0		0	36.0	16
Program Program Coun Strat Program	am Description: Transpo No. and Title: <u>003</u> <u>Nora</u> 10,302,793 Program Type: Mandate tywide Priority: 1 F egic Objective: T F am Description: Maintai No. and Title: <u>004</u> <u>Mai</u> 7,585,913 Program Type: Mandate	th Area Paveme 0 d Clexible Mandat Bolster safe and n and repair all ntenance Opera 0 d	g, enginee ent and Re 0 ed County efficient r public stro -112,200	ring and design su padside Maintena 10,302,793 wide/Municipal c novement of peop eets in County, No 7,473,713	upport. 0 or Financial O ole and goods orth of the An	bligations nerican Riv	er.					
Program Program Coun Strat Program	am Description: Transpor No. and Title: <u>003</u> <u>Norr</u> 10,302,793 Program Type: Mandate tywide Priority: 1 F egic Objective: T F am Description: Maintai No. and Title: <u>004</u> <u>Main</u> 7,585,913 Program Type: Mandate tywide Priority: 1 F	th Area Paveme 0 d d ilexible Mandat 30lster safe and n and repair all <u>ntenance Opera</u> 0 d	g, enginee ent and Ra 0 ed County efficient r public stro -112,200 ed County	ring and design su padside Maintena 10,302,793 wide/Municipal of novement of peop eets in County, No 7,473,713	upport. 0 or Financial O ole and goods orth of the An 0 or Financial O	bligations nerican Riv	er.					
Program Program Coun Strat Program	am Description: Transpo No. and Title: <u>003</u> <u>Nora</u> 10,302,793 Program Type: Mandate tywide Priority: 1 F egic Objective: T F am Description: Maintai No. and Title: <u>004</u> <u>Mai</u> 7,585,913 Program Type: Mandate	th Area Paveme 0 d d ilexible Mandat 30lster safe and n and repair all <u>ntenance Opera</u> 0 d	g, enginee ent and Ra 0 ed County efficient r public stro -112,200 ed County	ring and design su padside Maintena 10,302,793 wide/Municipal of novement of peop eets in County, No 7,473,713	upport. 0 or Financial O ole and goods orth of the An 0 or Financial O	bligations nerican Riv	er.					

TRANSPORTATION

<u>Appropriations</u>	<u>Reimbur</u> Realignment/ Prop 172	r <u>sements</u> Other	Net Appropriations	Federal	State	Fees/ Other	Fund Balance	Net Cost	Position	s Vehicle
Program No. and Title: <u>005</u> <u>Sign</u>	al/Street Light	t Maintena	nce							
5,736,359	0	0	5,736,359	0	0	5,736,359	0		0 23	.0 20
Program Type: Mandate										
Countywide Priority: 1 F Strategic Objective: T]					bligations					
Program Description: Maintai	n and improve	street light	s and traffic sign	als.						
Program No. and Title: <u>006 Sign</u> 6,644,333	ns and Marker	<u>Maintenar</u> -371,280	<u>1ce</u> 6,273,053	0	0	6,264,891	8,162		0 32	.0 24
Program Type: Mandate			.,_,_,_,			-,,	-,			
Countywide Priority: 1 F Strategic Objective: T]	lexible Manda				bligations					
Program Description: Install a	ınd maintain sig	gns and roa	d markings.							
Program No. and Title: <u>007</u> <u>Sou.</u>	th Area Pavem	ent and Ro	oadside Mainten	ance						
5,441,705	0	0	5,441,705	0	0	5,441,705	0		0 19	.0 10
Program Type: Mandate	ed									
Countywide Priority: 1 F					bligations					
Strategic Objective: T]	Bolster safe and	l efficient r	novement of peop	ple and goods						
Program Description: Maintai	n and repair all	l public stre	eets in County Sc	outh of the Am	erican Rive	er.				
Program No. and Title: <u>008</u> <u>Tree</u> 5,828,779	es/Landscape M 0	1aintenand 0	5,828,779	0	0	5,828,779	0		0 24	.0 10
Program Type: Mandate	d									
Countywide Priority: 1 F Strategic Objective: T J			-		bligations					
Program Description: Maintai	n street trees a	nd landscap	oed areas.							
Program No. and Title: <u>009</u> <u>Bria</u>	lge Section									
4,086,190	0	0	4,086,190	0	0	4,086,190	0		0 19	.0 7
Program Type: Mandate	ed									
Countywide Priority: 1 F Strategic Objective: T J					bligations					
Program Description: Maintai	n/Operate all C	County brid	ges and guardrai	ls.						
FUNDED										
63,164,054	0	-8,293,134	54,870,920	0	0	54,862,758	8,162		0 264	.8 120
GRAND TOTAL FUNI 63,164,054	DED 0	-8,293,134	54,870,920	0	0	54,862,758	8,162		0 264	.8 120

Classification	2016-17 Actual	2017-18 Actual	2017-18 Adopted	2018-19 Recommend	2018-19 Adopted by the Board o Supervisors
1	2	3	4	5	6
Total Requirements	2,529,423	2,266,918	2,980,669	3,325,768	3,325,768
Total Financing	2,999,788	3,052,956	2,980,669	3,325,768	3,325,768
Net Cost	(470,365)	(786,038)	-	-	

County Service Area No. 1 (CSA-1) provides funding to plan, design, construct and maintain street and highway safety lighting facilities along streets and intersections in the Unincorporated Area of the County. Services include:

- Maintenance, repair and replacement of street light poles and fixtures, including changing light bulbs, painting, photoelectric cell repair or replacement, and repairing damage caused by automobile accidents, vandalism, time and weather.
- Electrical conduit, pull box repair and replacement due to damage by construction and weather.
- Payment of electrical bills for the existing street lighting system.
- Responding to citizens and Board members inquiries regarding street lighting.
- Undertaking remedial projects for major repairs or upgrading of facilities.
- Maintaining street light inventory, pole numbering and mapping data bases.
- Responding to Underground Service Alert (USA) notifications by marking the location of street light conduits on the ground.
- Determining parcel benefit and preparing the assessment roll for the tax bills.

MISSION:

To provide street and highway safety lighting services in the Unincorporated Area of Sacramento County using special assessment financing.

GOAL:

Ensure the safety of residents and visitors by maintaining the street and highway safety lighting systems in the County at optimal operating capacity.

FY 2018-19 APPROVED RECOMMENDED BUDGET

SIGNIFICANT CHANGES FOR FY 2018-19:

Board Resolution 2015-0753 authorized the Director of the Department of Transportation to enter into a loan agreement with the California Energy Commission to implement a Countywide street light energy efficiency retrofit project. The funding from this loan agreement allowed the Department of Transportation to convert approximately 8,250 street lights to LED fixtures, resulting in estimated energy savings of \$225,700 per year. Beginning in Fiscal Year 2018-19 loan repayment to the State of California Energy Commission will be \$220,594 annually.

FUND BALANCE FOR FY 2018-19:

Available fund balance is \$398,657.

BUDGET RESERVE BALANCES FOR FY 2018-19:

Working Capital Reserve — \$2,000,000

- Service charges are placed on the property tax bills of residents in CSA No. 1 to fund all street and highway safety lighting services. Since property taxes are only paid twice a year (December 10th and April 10th), a Working Capital Reserve is needed to pay for ongoing expenses from July 1 until the December 10th service charge installment is received.
- Reserve remains unchanged from the Fiscal Year 2017-18 Adopted Budget.

FY 2018-19 BUDGET RECOMMENDED FOR ADOPTION

		get Unit: 2530000 - CSA	IDED 2018-19 BUDGET No. 1	
Detail by Revenue Category and Expenditure Object		Approved Recommended Budget 2018-19	Recommended For Adopted Budget 2018-19	Variance
Fund Balance	\$	398,657	\$ 786,038 \$	387,38
Taxes		403,300	403,300	
Revenue from Use Of Money & P	roperty	19,180	19,180	
Intergovernmental Revenues		5,250	5,250	
Charges for Services		2,100,000	2,100,000	
Miscellaneous Revenues		12,000	12,000	
Total F	Revenue \$	2,938,387	\$ 3,325,768 \$	387,38
Services & Supplies	\$	2,818,387	\$ 3,205,768 \$	387,38
Other Charges		120,000	120,000	
Total Financi	ng Uses \$	2,938,387	\$ 3,325,768 \$	387,38
Total Expenditures/Appro	priations \$	2,938,387	\$ 3,325,768 \$	
	Vet Cost \$	-	\$ - \$	

DESCRIPTION OF CHANGES FROM APPROVED RECOMMENDED BUDGET:

- <u>Rebudget/Reserve/Fund Balance Changes</u>
 - Fund Balance has increased \$387,381 due to due to lower labor expenses and lower electricity expenses due to the LED conversions.
 - Appropriations have increased \$387,381 due to rebudgeting for safety light installation and street light painting project. The increase in appropriations is offset by increased fund balance.

SCHEDULE:

State Controller Schedule County Budget Act January 2010 Finance		pecial District Sources and	of Sacramento s and Other Age Uses by Budget Year 2018-19				Schedule 15
							- CSA No. 1 - CSA NO. 1
Detail by Revenue Category and Expenditure Object		2016-17 Actual	2017-18 Actual	2017-18 Adopted	Re	2018-19 ecommended	2018-19 Adopted by the Board of Supervisors
1		2	3	4		5	6
Fund Balance	\$	461,215	\$ 470,369	\$ 470,369	\$	786,038	\$ 786,038
Taxes		414,717	461,790	384,300		403,300	403,300
Revenue from Use Of Money & Prop	erty	20,184	31,266	11,000		19,180	19,180
Intergovernmental Revenues		6,273	5,834	4,000		5,250	5,250
Charges for Services		2,073,491	2,080,354	2,065,000		2,100,000	2,100,000
Miscellaneous Revenues		23,908	3,343	46,000		12,000	12,000
Total Revenue	\$	2,999,788	\$ 3,052,956	\$ 2,980,669	\$	3,325,768	\$ 3,325,768
Reserve Provision	\$	106,000	\$-	\$ -	\$	-	\$
Services & Supplies		2,317,344	2,160,455	2,860,669		3,205,768	3,205,768
Other Charges		106,079	106,463	120,000		120,000	120,000
Total Financing Uses	\$	2,529,423	\$ 2,266,918	\$ 2,980,669	\$	3,325,768	\$ 3,325,768
Total Expenditures/Appropriations	\$	2,529,423	\$ 2,266,918	\$ 2,980,669	\$	3,325,768	\$ 3,325,768
Net Cost	\$	(470,365)	\$ (786,038)	\$ -	\$	-	\$

BU:	2530000	County S	ervice A	Area No. 1								
	<u>Appropriations</u>	<u>Reimbur</u> Realignment/ Prop 172	<u>sements</u> Other	Net Appropriations	Federal	State	Fees/ Other	Fund Balance	Net Cost	Posit	ions V	ehicle
UNDI	ED											
rogram	No. and Title: <u>001</u> <u>Cour</u>	<u>nty Service Are</u>	a No. 1 - 2	Zone 1 - Unincor	porated							
	3,325,768	0	0	3,325,768	0	0	2,539,730	786,038		0	0.0	0
1	Program Type: Mandate	1										
	tywide Priority: 1 F		•			bligations						
Strate	tywide Priority: 1 F egic Objective: T E um Description: Plan, de	olster safe and	efficient n	novement of peop	ole and goods	-	e unincorpora	ated portion o	f the Co	unty.		
Strate	egic Objective: T E um Description: Plan, de	olster safe and	efficient n	novement of peop	ole and goods	-	e unincorpora	ited portion o	f the Co	unty.		
Strate Progra	egic Objective: T E um Description: Plan, de	olster safe and	efficient n	novement of peop	ole and goods	-	e unincorpora 2,539,730	nted portion o	f the Co	unty.	0.0	0
Strate Progra	egic Objective: T E um Description: Plan, de DED	olster safe and	efficient n and mainta	novement of peop	ole and goods	ghting in th			f the Co		0.0	0

Classification	2016-17 Actual	2017-18 Actual	2017-18 Adopted	2018-19 Recommend	2018-19 Adopted by the Board o Supervisors	
1	2	3	4	5	6	
Total Requirements	28,740	66,263	73,332	73,969	73,969	
Total Financing	57,673	76,470	73,332	73,969	73,96	
Net Cost	(28,933)	(10,207)	-	-		

- Gold River Station No. 7 Landscape Community Facilities District (the District) is located within Sacramento County in a single-family residential area. It is generally bounded on the north by the Buffalo Creek Drainage Canal, on the west by Pyrites Way and on the south and east by US Highway 50.
- This District is financed by special taxes that appear as direct levies on the property tax bills within its boundaries, except those exempt by statute.
- The District provides landscape maintenance services for public landscape corridors within the district.
- Services funded by the District are managed by the Department of Transportation.

MISSION:

To provide funding for landscape maintenance associated with Gold River Station No. 7 Community Facilities District. Maintenance includes repair and replacement of landscape facilities including masonry walls associated with the subdivision.

GOALS:

- Ensure funding is available for landscape maintenance within the District.
- Provide landscape maintenance and other services in a manner that enhances and improves the Sacramento Community receiving benefit.

FY 2018-19 APPROVED RECOMMENDED BUDGET

FUND BALANCE FOR FY 2018-19:

Available fund balance is \$4,191

BUDGET RESERVE BALANCES FOR FY 2018-19:

Working Capital Reserve — \$65,000

- Special taxes are collected as direct levies via property tax bills. Since property taxes are only paid twice a year (December 10th and April 10th), a Working Capital Reserve was established to pay for on-going operating expenses from July 1 until the first of the two direct levy installments is received.
- Reserve reflects a decrease of \$15,000 from the Fiscal Year 2017-18 Adopted Budget.

FY 2018-19 BUDGET RECOMMENDED FOR ADOPTION

Γ

		PPROVED RECOMMEN 00 - Gold River Statior	 	
Detail by Revenue Category and Expenditure Object		Approved Recommended Budget 2018-19	Recommended For Adopted Budget 2018-19	Variance
Fund Balance	\$	4,191	\$ 10,206	\$ 6,015
Reserve Release		15,000	15,000	
Revenue from Use Of Money & Property		763	763	
Charges for Services		48,000	48,000	
Total Revenue	e \$	67,954	\$ 73,969	\$ 6,01
Services & Supplies	\$	67,204	\$ 73,219	\$ 6,01
Other Charges		750	750	
Total Financing Uses	\$	67,954	\$ 73,969	\$ 6,015
Total Expenditures/Appropriations	\$	67,954	\$ 73,969	\$
Net Cost	t \$	-	\$ -	\$

DESCRIPTION OF CHANGES FROM APPROVED RECOMMENDED BUDGET:

- <u>Rebudget/Reserve/Fund Balance Changes</u>
 - Fund Balance has increased \$6,015 due to lower contracted landscape maintenance.
 - Appropriations have increased \$6,015 due to rebudgeting for an increase in anticipated landscape water costs. The increase in appropriations is offset by increased fund balance.

SCHEDULE

State Controller ScheduleCounty Budget ActJanuary 2010Final		pecial District Sources and	s ar Use	s by Budget r 2018-19	Ur	nit by Object			Schedule 15
								Station #7 Land FION #7 LANDS	
Detail by Revenue Category and Expenditure Object		2016-17 Actual		2017-18 Actual		2017-18 Adopted	R	2018-19 ecommended	2018-19 Adopted by the Board of Supervisors
1		2		3		4		5	6
Fund Balance	\$	9,228	\$	28,932	\$	28,932	\$	10,206	\$ 10,206
Reserve Release		3,124		-		-		15,000	15,000
Revenue from Use Of Money & P	roperty	720		1,218		400		763	763
Charges for Services		44,601		46,320		44,000		48,000	48,000
Total Rever	nue \$	57,673	\$	76,470	\$	73,332	\$	73,969	\$ 73,969
Reserve Provision	\$	- 3	\$	17,124	\$	17,124	\$	-	\$
Services & Supplies		28,623		49,017		55,458		73,219	73,219
Other Charges		117		122		750		750	750
Total Financing Us	ses \$	28,740	\$	66,263	\$	73,332	\$	73,969	\$ 73,969
Total Expenditures/Appropriation	ons \$	28,740	\$	66,263	\$	73,332	\$	73,969	\$ 73,969
	ost \$		\$	(10,207)			\$		\$

	<u>Appro</u>	priations	<u>Reimbur</u> Realignment/ Prop 172	rsements Other	Net Appropriations	Federal	State	Fees/ Other	Fund Balance	Net Cost	Positio	ns Vehio	cl
UNDE	ED												
Program	No. and Title: <u>0</u>				-								
		73,969	0	0	73,969	0	0	48,763	25,206		0	0.0	0
P	Program Type:]	Mandated											
Count	tywide Priority:	4 Sus	stainable and	Livable C	ommunities								
					ommunities le and attractive n	neighborhoods	and commu	nities					
Strate	egic Objective: um Description:	C1 De	evelop and su	stain livab		-			paces within t	he Distri	ct		
Strate	egic Objective: um Description:	C1 De Assessme	evelop and su	stain livab	le and attractive n	-			paces within t	he Distri	ct		
Strate Progra	egic Objective: um Description:	C1 De Assessme	evelop and su	stain livab	le and attractive n aintenance of land	-			paces within t	he Distri		0.0	0
Strate Progra FUNI	egic Objective: um Description:	C1 De Assessme boundarie	evelop and su ent District the es	stain livab at funds m	le and attractive n aintenance of land	dscaped corric	lors, median	s and open s		the Distri		0.0	0

Classification	2016-17 Actual	2017-18 Actual	2017-18 Adopted	2018-19 Recommend	2018-19 Adopted by the Board of Supervisors	
1	2	3	4	5	6	
Total Requirements	998,191	1,042,495	1,060,674	970,818	970,818	
Total Financing	1,170,964	1,066,481	1,060,674	970,818	970,818	
Net Cost	(172,773)	(23,986)	-	-		

- The Sacramento County Landscape Maintenance District (LMD) provides funding for the maintenance of approximately 2 million square feet of landscaped corridors, medians and open spaces that exist throughout the County.
- The District is financed by special assessment that appear as direct levies on the property tax bills within its boundaries except those exempt by stature.
- The District provides landscape maintenance services for public landscape corridors within the district. The maintenance includes; turf care, plant care, tree maintenance, debris removal, irrigation repair and management and plant replacement.
- Services funded by the District are managed by the Department of Transportation.

MISSION:

To provide funding for landscape maintenance associated with the Sacramento County Landscape Maintenance District.

GOALS:

- Ensure funding is available for planned maintenance within the District.
- Provide landscape maintenance and other services in a manner that enhances and improves the Sacramento Community receiving benefit.

FY 2018-19 APPROVED RECOMMENDED BUDGET

FUND BALANCE FOR FY 2018-19:

Available fund balance is \$19,432

BUDGET RESERVE BALANCES FOR FY 2018-19:

Working Capital Reserve — \$700,000

- Service charges are placed on the property tax bills of residents in LMD to pay for maintenance, electricity and water services. Since property taxes are only paid twice a year (December 10th and April 10th), a Working Capital Reserve was established to pay for on-going operating expenses from July 1 until the first of the two service charge installments is received.
- Reserve remains unchanged from the Fiscal Year 2017-18 Adopted Budget.

FY 2018-19 BUDGET RECOMMENDED FOR ADOPTION

Г

Detail by Revenue Category and Expenditure Object	Approved Recommended Budget 2018-19	Recommended For Adopted Budget 2018-19	Variance
Fund Balance	\$ 19,432 \$	\$ 23,986	\$ 4,5
Revenue from Use Of Money & Property	6,832	6,832	
Charges for Services	500,000	500,000	
Miscellaneous Revenues	440,000	440,000	
Total Revenue	\$ 966,264 \$	\$ 970,818 \$	\$ 4,5
Services & Supplies	\$ 957,264 \$	\$ 961,818 \$	\$ 4,5
Other Charges	9,000	9,000	
Total Financing Uses	\$ 966,264 \$	\$ 970,818 \$	\$ 4,5
Total Expenditures/Appropriations	\$ 966,264 \$	\$ 970,818 \$	\$
Net Cost	\$ - 5	5 - 5	\$

DESCRIPTION OF CHANGES FROM APPROVED RECOMMENDED BUDGET:

- <u>Rebudget/Reserve/Fund Balance Changes</u>
 - Fund Balance has increased \$4,554 due to a decreased landscape water costs.
 - Appropriations have increased \$4,554 due to rebudgeting with \$3,000 for unexpected annexation fees for Barrett Ranch East Development and \$1,554 for additional consultation fees. The increase in appropriations is offset by increased fund balance.

SCHEDULE:

State Controller Schedule County Budget Act January 2010 Finar		Special District Sources and	s a Us	Sacramento and Other Age ses by Budget ar 2018-19					S	chedule 15
					3			cape Maintena - SACTO CO L		
Detail by Revenue Category and Expenditure Object		2016-17 Actual		2017-18 Actual		2017-18 Adopted	R	2018-19 ecommended	th	2018-19 dopted by ne Board of upervisors
1		2		3		4		5		6
Fund Balance	\$	237,304	\$	172,774	\$	172,774	\$	23,986	\$	23,986
Revenue from Use Of Money & Pro	perty	4,548		10,138		2,900		6,832		6,832
Charges for Services		499,112		498,569		500,000		500,000		500,000
Miscellaneous Revenues		430,000		385,000		385,000		440,000		440,000
Total Revenu	e \$	1,170,964	\$	1,066,481	\$	1,060,674	\$	970,818	\$	970,818
Reserve Provision	\$	228,696	\$	120,000	\$	120,000	\$	-	\$	-
Services & Supplies		762,324		915,315		931,674		961,818		961,818
Other Charges		7,171		7,180		9,000		9,000		9,000
Total Financing Use	s\$	998,191	\$	1,042,495	\$	1,060,674	\$	970,818	\$	970,818
Total Expenditures/Appropriation	s\$	998,191	\$	1,042,495	\$	1,060,674	\$	970,818	\$	970,818
Net Co	>+ €	(172,773)	¢	(23,986)	¢		\$	-	¢	

BU:	3300000	Landscap	e Maint	enance Dist	rict						
	<u>Appropriations</u>	<u>Reimburse</u> Realignment/ Prop 172		Net Appropriations	Federal	State	Fees/ Other	Fund Balance	Net Cost	Positions	Vehicle
FUNDI	ED										
Program	No. and Title: <u>001</u> Lan	•									
	970,818	0	0	970,818	0	0	946,832	23,986		0 0.	0 0
I	Program Type: Mandate	d									
Strate	tywide Priority: 1 F egic Objective: T F um Description: Assessm bounda:	Bolster safe and e	fficient mo	ovement of peop	le and goods	-	ns and open s	space within t	he Distr	ict	
ELINI	DED										
	970,818	0	0	970,818	0	0	946,832	23,986		0 0.	0 0
		0	0	970,818	0	0	946,832	23,986		0 0.	0 0
			0	970,818	0	0	946,832	23,986		0 0.	

Classification	2016-17 Actual	2017-18 Actual	2017-18 Adopted	2018-19 Recommend	2018-19 Adopted by the Board o Supervisors
1	2	3	4	5	6
Total Requirements	47,065,837	57,199,983	74,880,533	84,728,162	84,728,162
Total Financing	49,413,761	59,242,560	74,880,533	84,728,162	84,728,162
Net Cost	(2,347,924)	(2,042,577)	-	-	

- The Road Fund provides financing for the construction and maintenance of Sacramento County's road systems through planning; environmental analysis; traffic engineering and design; operations; traffic signals, street lights, signs and markings; right-of-way acquisitions; safety related improvements; and radar/speed control. This includes monitoring and maintaining approximately:
 - 2,202 centerline miles of county roadways
 - 469 actuated signalized intersections
 - six fire station signals
 - 47 warning flashers
 - 34 pedestrian signals
 - four movable bridge signals
 - seven master controllers for signal systems
 - 19,946 street lights
 - 3,629 safety street lights
 - approximately 115,000 pavement markers
 - approximately 109,843 traffic signs
 - 350 miles of bike lanes
 - 222 major bridges (over 20 feet), 2,500 minor bridges (under 20 feet) and six movable bridges
 - 2,400 miles of striping
 - 2,800 miles of curb and gutter
 - 2,600 miles of residential sidewalk
 - One Traffic Operations Center with 116 closed circuit television cameras and four Dynamic Message Signs (29 cameras are shared with Rancho Cordova).

PROGRAM DESCRIPTION (cont.):

• There are three major funding sources for road activities: Road Fund, Sacramento Roadways Fund (Sacramento County Transportation Development Fees) and Transportation Sales Tax Fund. Projects can receive funding from one or more of these sources; however, when there is more than one funding source, only one fund acts as the "manager" of a project and accounts for all costs associated with it. This requires that the fund acting as the manager include the entire cost of a project in its budget and recover shared costs through Interfund reimbursements.

MISSION:

To provide financing from gasoline taxes, sales tax receipts and other sources for construction and maintenance of the county's transportation system.

GOALS:

- Continue to monitor, evaluate, maintain and improve the transportation system to promote safe and efficient movement throughout the County of Sacramento.
- Continue construction and maintenance of various transportation projects including asphalt/ concrete overlays, bridges, corridor enhancements and bikeways.
- Monitor expenses and revenues to insure proper reimbursement from multiple funding sources.

SIGNIFICANT DEVELOPMENTS DURING FY 2017-18:

- Completed the Jibboom Street Bridge Rehabilitation project. Work replaced the deteriorating bridge deck and repainted the steel structure elements.
- Completed the Fulton Avenue Overlay Project, Phase II Arden Way to Auburn Boulevard. This project provided new overlay and re-striped Fulton Avenue between Arden Way and Marconi Avenue. It also included construction of curb, gutter and sidewalk improvements, median reconstruction, and traffic signal modifications.
- Completed the Highway Safety Improvement Program Traffic Signal System Upgrade Bradshaw Road and Florin Road. This project provided 32 upgraded traffic signals, which were taken off the outdated Vehicle Management System and incorporated into the County's Advance Transportation Management System.
- Began construction on the Asphalt Concrete Overlay Pavement– Federal 2017 project. This
 project consists of placing conventional asphalt concrete, rubberized asphalt concrete, or slurry
 seal over the existing pavement, and installing Americans with Disabilities (ADA) compliant
 upgrades. Construction activities also include repairing the base, raising manholes, and
 grinding sections of the existing pavement prior to paving.

FY 2018-19 APPROVED RECOMMENDED BUDGET

SIGNIFICANT CHANGES FOR FY 2018-19:

• Anticipate completion of the Florin Creek Trail Bicycle and Pedestrian Improvement project. This project will rehabilitate the existing Florin Creek Trail with improved shoulders, drainage, wayfinding signage, ADA compliance entrances and exits, and security lighting.

SIGNIFICANT CHANGES FOR FY 2018-19 (cont.):

- Begin construction on the Old Florin Town Streetscape Improvements, Phase II project. This project will complete improvements proposed in the Old Florin Town Streetscape Master Plan. Improvements include the installation of continuous separated sidewalks along with curb and gutter, continuous bike lanes, improved street lighting, and traffic signal modifications.
- Begin construction on the Fair Oaks Boulevard Improvements Phase 3. This project will
 provide complete street improvements on Fair Oaks Boulevard from 400' north of Marconi
 Avenue to 200' north of North Avenue. Proposed improvements include sidewalks (including
 gap closures), landscaped median, continuous Class II bike lanes, rubberized asphalt overlay,
 and ADA compliant upgrades. Signal modifications will be constructed at Robertson Avenue
 and Stanley Avenue intersections, and a new pedestrian signal will be installed at North
 Avenue.
- Begin construction on the Alta Mesa Road Bridge Replacement at Laguna Creek, the Franklin Boulevard Bridge Replacement at Lost Slough, the Ione Road Bridge Replacement at Buckeye Creek, the Ione Road Bridge Replacement at Willow Creek, the McKenzie Road Bridge Replacement at Laguna Creek, the Rio Linda Boulevard Bridge Replacement at North Channel Dry Creek, and the Winding Way Bridge Replacement at Chicago Creek projects. These projects will replace existing bridges with concrete and/or steel structures, address erosion issues, and improve roadway approaches.

FUND BALANCE FOR FY 2018-19:

Available fund balance is \$2,322,949 due to utilization of \$24,974 of unreserved fund balance as a funding source for Fiscal Year 2017-18.

BUDGET RESERVE BALANCES FOR FY 2018-19:

- Reserve for Long-term Liabilities \$3,202,850
 - This reserve was established prior to Fiscal Year 1998-99 as a result of an actuarial study of the County's Self-Insurance Fund that recommended reserve financing be maintained to cover potential liabilities. Use of this reserve depends on the number and size of claims made against the County that, when settled, may require cash payment in excess of the amount normally budgeted. Reserve remains unchanged from the Fiscal Year 2017-18 Adopted Budget.
- Working Capital \$4,297,899
 - This reserve will be established in Fiscal Year 2018-19 to provide working capital for large dollar expenditures for which reimbursement is sought through a claim process, the amount for which calculated as approximately ten percent of Construction Contract and Rights of Way costs. This reserve will be adjusted each fiscal year to reflect the spending activity in that year. Reserve reflects an increase of \$4,297,899 from the Fiscal Year 2017-18 Adopted Budget.

CAPITAL IMPROVEMENT PLAN FOR FY 2018-19:

For detailed information regarding Fiscal Year 2018-19 capital projects, equipment and operating impacts by project, please refer to the Fiscal Year 2018-19 Capital Improvement Plan.

FY 2018-19 BUDGET RECOMMENDED FOR ADOPTION

ADJUSTMENTS TO APPROVED RECOMMENDED 2018-19 BUDGET Budget Unit: 2900000 - Roads									
Detail by Revenue Category and Expenditure Object		Approved Recommended Budget 2018-19	Recommended For Adopted Budget 2018-19	Variance					
Fund Balance	\$	2,322,949	\$ 2,042,577	\$ (280,372)					
Taxes		813,069	845,612	32,543					
Licenses, Permits & Franchises		1,637,000	1,637,000						
Revenue from Use Of Money & Property		360,228	360,228	-					
Intergovernmental Revenues		80,772,154	77,455,648	(3,316,506)					
Charges for Services		243,000	243,000	-					
Miscellaneous Revenues		1,564,874	2,144,097	579,223					
Total Revenue	\$	87,713,274 \$	\$ 84,728,162	\$ (2,985,112)					
Reserve Provision	\$	4,297,899	\$ 3,695,898	\$ (602,001)					
Services & Supplies		98,603,624	98,573,920	(29,704)					
Other Charges		2,804,417	4,245,857	1,441,440					
Expenditure Transfer & Reimbursement		(17,992,666)	(21,787,513)	(3,794,847)					
Total Expenditures/Appropriations	\$	87,713,274 \$	\$ 84,728,162	\$ (2,985,112)					
Net Cost	\$	- 9	\$ -	\$ -					

DESCRIPTION OF CHANGES FROM APPROVED RECOMMENDED BUDGET:

- <u>Rebudget/Reserve/Fund Balance Changes</u>
 - Appropriations have decreased \$280,372 due to a delay of the Walnut Grove Bridge Crossing Replacement Project. The decrease is offset by a reduction in Fund Balance.
 - Reserves Provisions have decreased \$602,001 due to lower anticipated Fiscal Year 2018-19 construction and right-of-way expenses. Reserves are calculated at ten percent of construction contract and right-of-way costs. This is offset by a reduction in revenues for the Asphalt Concrete Overlay Project.
- Other Changes
 - Appropriations have decreased \$2,102,739 due to shifting timelines of various projects, lower project costs for Asphalt Concrete Overlay project, and increase in cost recovery for the Fair Oaks Boulevard Improvements Phase 3 project.
 - Revenues have decreased \$2,102,739 due to shifting timelines and lower project costs, such as the Asphalt Concrete Overlay Project, which lower reimbursements on projects with other funding sources.

REVISED RESERVE BALANCES FOR FY 2018-19:

- Reserve for Long-term Liabilities \$3,202,850
- Working Capital \$ 3,695,898

SCHEDULE:

State Controller Schedule County Budget Act E January 2010	Detail	of Financing Sc Governr	f Sacramento purces and Fina nental Funds fear 2018-19	nc	ing Uses			S	chedule 9
		Budget Uni	t 29000	00	- Roads				
		Functior	n PUBL	IC	WAYS & FAG	CIL	LITIES		
		Activity	/ Public	: V	Vays				
		Fund	d 005A ·	- R	ROAD				
Detail by Revenue Category and Expenditure Object		2016-17 Actual	2017-18 Actual		2017-18 Adopted	R	2018-19 ecommended	tł	2018-19 Adopted by ne Board of Supervisors
1		2	3		4		5		6
Fund Balance	\$	6,991,746 \$	2,347,923	\$	2,347,923	\$	2,042,577	\$	2,042,577
Taxes		840,485	739,487		813,069		845,612		845,612
Licenses, Permits & Franchises		1,082,264	1,299,678		1,660,300		1,637,000		1,637,000
Revenue from Use Of Money & Property		472,363	402,743		332,414		360,228		360,228
Intergovernmental Revenues		33,551,196	51,155,443		66,828,242		77,455,648		77,455,648
Charges for Services		265,177	307,687		243,000		243,000		243,000
Miscellaneous Revenues		6,210,530	2,989,599		2,655,585		2,144,097		2,144,097
Total Revenue	\$	49,413,761 \$	59,242,560	\$	74,880,533	\$	84,728,162	\$	84,728,162
Reserve Provision	\$	- \$	-	\$	-	\$	3,695,898	\$	3,695,898
Services & Supplies		63,033,324	73,343,152		89,184,159		98,573,920		98,573,920
Other Charges		572,550	656,921		2,478,183		4,245,857		4,245,857
Interfund Charges		433,228	74,590		74,590		41,906		41,906
Interfund Reimb		(16,973,265)	(16,874,680)		(16,856,399)		(21,829,419)		(21,829,419)
Total Expenditures/Appropriations	\$	47,065,837 \$	57,199,983	\$	74,880,533	\$	84,728,162	\$	84,728,162
Net Cost	\$	(2,347,924) \$	(2,042,577)	\$	-	\$	-	\$	-

BU:	2900000	Roads										
	<u>Appropriations</u>	<u>Reimbu</u> Realignment/ Prop 172	rsements Other	Net Appropriations	Federal	State	Fees/ Other	Fund Balance	Net Cost	Positi	ons V	ehicl
UNDE	ED											
rogram	No. and Title: <u>001</u> <u>Roa</u>											
	106,557,581	0	-21,829,419	84,728,162	24,909,619	52,645,435	5,130,531	2,042,577		0	0.0	0
	Program Type: Mandate tywide Priority: 1 F		ated County	wide/Municipal	or Financial	Obligations						
Count Strate		lexible Manda Bolster safe an	d efficient m	novement of peo		-						
Count Strate	tywide Priority: 1 F egic Objective: T F um Description: Funding	lexible Manda Bolster safe an	d efficient m	novement of peo		-	5,130,531	2,042,577		0	0.0	(

Classification	2016-17 Actual	2017-18 Actual	2017-18 Adopted	2018-19 Recommend	2018-19 Adopted by the Board o Supervisors	
1	2	3	4	5	6	
Total Requirements	12,937,022	12,089,252	13,329,745	12,648,422	12,648,422	
Total Financing	17,375,422	17,235,039	13,329,745	12,648,422	12,648,422	
Net Cost	(4,438,400)	(5,145,787)	-	-		

- The Roadways Fund provides financing for public road improvements within several geographical districts in response to land use decisions, population growth and anticipated future development (all requiring road improvements to mitigate traffic congestion). Development fees provide the funding for the improvements and are charged when commercial and residential building permits are approved.
- Sacramento County has three major funding sources for road activities: Road Fund, Sacramento Roadways Fund (Sacramento County Transportation Development Fees) and Transportation Sales Tax Fund. Projects undertaken can receive funding from one or more of these sources; however, even when there is more than one funding source, only one fund acts as the "manager" of a project and accounts for all associated costs. This requires that the fund acting as the manager includes the entire cost of a project in its budget and recovers shared costs through the Interfund reimbursement process.

MISSION:

To provide financing through building permit fees for needed transportation infrastructure improvements within specified fee districts in Sacramento County.

GOAL:

Using fees collected from developers, construct and maintain roads at a level that promotes and supports well-planned housing and business development.

SIGNIFICANT DEVELOPMENTS DURING FY 2017-18:

- Transferred \$11,751 to the Road Fund to finance improvements within the Asphalt Concrete Overlay – Elverta Road to Elkhorn Boulevard and the Stonehouse Road at Escuela Drive projects.
- Transferred \$5,898,471 to the Sales Tax fund to finance road improvements for the Elverta Road Widening, the Hazel Avenue Phase II – Curragh Downs Drive to Sunset Avenue, the Hazel Avenue Phase III – Sunset Avenue to Madison, and the Madison Avenue – Fair Oaks Boulevard to Hazel Avenue projects.
- Applied \$391,859 of Sales Tax Measure A Bond monies to the Hazel Avenue and US 50 Interchange project.

SIGNIFICANT DEVELOPMENTS DURING FY 2017-18 (cont.):

 Completed the Fair Oaks Boulevard Improvements, Phase II – Landis Avenue to Engle Road project. This project provided streetscape improvements including: sidewalks built (including gasps) or increased to a more pedestrian friendly 8' width; a 12' wide landscaped median replacing the two-way left-turn lane; 5' wide Class 2 bike lanes; five existing bus stops enhanced as bus pullouts; new roadway surface (rubberized asphalt) to reduce traffic noise; Americans with Disabilities Act compliance upgrades (curb ramps, sidewalk obstructions, bus stops); and traffic signal installation (at Landis Avenue) and signal modifications (at Grant Avenue and Engle Road).

FY 2018-19 APPROVED RECOMMENDED BUDGET

SIGNIFICANT CHANGES FOR FY 2018-19:

- Transfer \$45,991 to the Road Fund to finance the Alta Florin Road Power Inn Road to Florin Perkins Road project.
- Transfer \$2,467,456 to the Sales Tax fund to finance road improvements for the Elverta Road Widening, the Hazel Avenue Phase II – Curragh Downs Drive to Sunset Avenue, the Hazel Avenue Phase III – Sunset Avenue to Madison, and the Madison Avenue – Fair Oaks Boulevard to Hazel Avenue projects.
- Apply \$609,338 of Sales Tax Measure A Bond monies to the Hazel Avenue and US Highway 50 Interchange project.
- Make the first of three annual payments for costs incurred during the Bradshaw Road Traffic Signal Improvement project, which provided roadway and traffic signal improvements on Bradshaw Road, Jackson Road, and Kiefer Boulevard.

FUND BALANCE FOR FY 2018-19:

Available fund balance is \$3,853,599 due to utilization of \$584,803 of unreserved fund balance as a funding source for Fiscal Year 2017-18.

BUDGET RESERVE BALANCES FOR FY 2018-19:

Fund Balance Reserved — \$12,064,654

This reserve was established in Fiscal Year 2008-09 to fund capital projects included in the Sacramento County Transportation Development Fee Master Plan. Reserve reflects an increase of \$7,506,135 from the Fiscal Year 2017-18 Adopted Budget.

CAPITAL IMPROVEMENT PLAN FOR FY 2018-19:

For detailed information regarding Fiscal Year 2018-19 capital projects, equipment and operating impacts by project, please refer to the Fiscal Year 2018-19 Capital Improvement Plan.

FY 2018-19 BUDGET RECOMMENDED FOR ADOPTION

ADJUSTMENTS TO APPROVED RECOMMENDED 2018-19 BUDGET Budget Unit: 2910000 - Roadways									
Detail by Revenue Category and Expenditure Object		Approved Recommended Budget 2018-19	I	Recommended For Adopted Budget 2018-19		Variance			
Fund Balance	\$	3,853,599	\$	5,145,785	\$	1,292,186			
Reserve Release		156,731		172,459		15,728			
Licenses, Permits & Franchises		6,893,440		6,893,440					
Revenue from Use Of Money & Property		100,486		100,486					
Intergovernmental Revenues		-		79,751		79,751			
Miscellaneous Revenues		195,011		256,501		61,490			
Total Revenue	\$	11,199,267	\$	12,648,422	\$	1,449,155			
Reserve Provision	\$	7,662,866	\$	7,310,473	\$	(352,393)			
Services & Supplies		1,616,792		2,426,338		809,546			
Other Charges		15,500		14,900		(600)			
Expenditure Transfer & Reimbursement		1,904,109		2,896,711		992,602			
Total Expenditures/Appropriations	\$	11,199,267	\$	12,648,422	\$	1,449,155			
Net Cost	\$	-	\$	-	\$				

DESCRIPTION OF CHANGES FROM APPROVED RECOMMENDED BUDGET:

- Rebudget/Reserve/Fund Balance Changes
 - Appropriations have increased \$1,307,914 due to increased capital contribution to projects, such as the Hazel Phase II. The increase in appropriations is offset by:
 - Increase in Fund Balance of \$1,292,186 due to higher than anticipated Development Fee collection and shifts in capital projects' timelines.
 - Increase in Reserve Release of \$15,728 to fund projects related to the development fee update.
 - Decrease in Reserve Provisions of \$352,393 due to increased fund balance.
- Other Changes
 - Appropriations have increased \$141,241 due to increased costs associated with shifts in project timelines and revised estimates for projects budgeted within this budget unit, such as the Fair Oaks Blvd – Landis Ave to Engle Rd project.
 - Revenues have increased \$141,241 due to additional reimbursement for projects, such as the Fair Oaks Blvd Landis Ave to Engle Rd project.

REVISED RESERVE BALANCES FOR FY 2018-19:

Fund Balance Reserved — \$11,696,533

SCHEDULE:

State Controller Schedule County Budget Act January 2010	Detail	of Financing So Governm	Sacramento urces and Finan nental Funds ear 2018-19	ncing Uses		Schedule 9
		Budget Unit	29100	00 - Roadways	5	
		Function	PUBL	IC WAYS & FA	CILITIES	
		Activity	Public	: Ways		
		Fund	025A -	ROADWAYS		
Detail by Revenue Category and Expenditure Object		2016-17 Actual	2017-18 Actual	2017-18 Adopted	2018-19 Recommended	2018-19 Adopted by the Board of Supervisors
1		2	3	4	5	6
Fund Balance	\$	4,014,654 \$	4,438,402	\$ 4,438,402	2 \$ 5,145,785	\$ 5,145,785
Reserve Release		1,742,507	1,814,582	1,814,582	172,459	172,459
Licenses, Permits & Franchises		8,232,641	10,622,770	6,632,589	6,893,440	6,893,440
Revenue from Use Of Money & Property		99,841	156,058	52,656	5 100,486	100,486
Intergovernmental Revenues		2,835,792	23,765	103,516	5 79,751	79,751
Miscellaneous Revenues		449,987	179,462	288,000	256,501	256,501
Total Revenue	\$	17,375,422 \$	17,235,039	\$ 13,329,745	5 \$ 12,648,422	\$ 12,648,422
Reserve Provision	\$	- \$	1,228,078	\$ 1,228,078	3 \$ 7,310,473	\$ 7,310,473
Services & Supplies		6,241,984	2,353,468	2,761,296	2,426,338	2,426,338
Other Charges		340,572	42,600	44,500	14,900	14,900
Interfund Charges		10,659,687	17,098,382	17,911,014	4,606,760	4,606,760
Interfund Reimb		(4,305,221)	(8,633,276)	(8,615,143)) (1,710,049)	(1,710,049)
Total Expenditures/Appropriations	s \$	12,937,022 \$	12,089,252	\$ 13,329,745	5 \$ 12,648,422	\$ 12,648,422
Net Cost	\$	(4,438,400) \$	(5,145,787)	\$-	- \$ -	\$ -

BU:	2910000	Roadways										
	<u>Appropriations</u>	Realignment/	<u>ents</u> Other	Net Appropriations	Federal	State	Fees/ Other	Fund Balance	Net Cost	Posit	ions Ve	hicl
UND	ED											
Program	No. and Title: <u>001</u> Sac	ramento County T	ranspor	tation Developm	ent Fees (SC)	TDF) Distri	i <u>ct 1</u>					
	1,661,801	0 -	211,913	1,449,888	0	0	616,232	833,656		0	0.0	0
i	Program Type: Mandat	ed										
	tywide Priority: 1		-	-		oligations						
Progra	am Description: Road r	naintenance and con	nstructio	on within SCTDF	1							
Program	No. and Title: <u>002</u> <u>SC</u>	<u>TDF 2</u>										
	6,065,879	0 -1,	281,384	4,784,495	79,751	0	2,696,768	2,007,976		0	0.0	0
i	Program Type: Mandat	ed										
	tywide Priority: 1 1 tegic Objective: T			1		oligations						
Progra	am Description: Road r	naintenance and con	nstructio	on within SCTDF	2							
Program	No. and Title: <u>003</u> <u>SC</u>	<u>TDF 3</u>										
	4,420	0	0	4,420	0	0	469	3,951		0	0.0	0
i	Program Type: Mandat	ed										
	tywide Priority: 1					oligations						
Strat	tegic Objective: T	Boister sale and en	icient m	ovement of peop	le and goods							
Progra	am Description: Road r	naintenance and con	nstructio	on within SCTDF	3							
Program	No. and Title: 004_SC	TDF 4										
3	5,473,949	0	0	5,473,949	0	0	3,407,751	2,066,198		0	0.0	0
i	Program Type: Mandat	ed										
Coun	tywide Priority: 1	Flexible Mandated	Countyv	vide/Municipal o	r Financial Ol	oligations						
	tegic Objective: T	Bolster safe and eff	icient m	ovement of peop	le and goods							
Strat	tegic Objective: T am Description: Road r			1 1	C							

Appropriations	Reimbu	rsements	Net Appropriations	Federal	State	Fees/ Other	Fund Balance	Net Cost	Positio	s Vehic
	Realignment/ Prop 172	Other	Appropriations			Other	Balance	Cost		
Program No. and Title: <u>005</u> <u>SCT</u>	<u>DF 5</u>									
296,151	0	0	296,151	0	0	257,999	38,152		0	0.0 0
Program Type: Mandate	d									
Countywide Priority: 1 F Strategic Objective: T F		5	1		0					
Program Description: Road m	aintenance and	constructio	on within SCTDF	5						
Program No. and Title: 006 SCT	DF6									
222,384	0	0	222,384	0	0	11,871	210,513		0).0 0
Program Type: Mandate	d									
Countywide Priority: 1 F		ted County	wide/Municipal o	r Financial O	bligations					
Strategic Objective: T H	Bolster safe and	l efficient n	novement of peop	le and goods						
Program Description: Road m	aintenance and	constructio	on within SCTDF	6						
Program No. and Title: 007 SCT	DF Administr	ation								
633,887	0	-216,752	417,135	0	0	259,337	157,798		0).0 0
Program Type: Mandate	d									
Countywide Priority: 1 F Strategic Objective: T F										
Program Description: Adminis	stration of the	SCTDF Dis	stricts							
FUNDED										
14,358,471	0	-1,710,049	12,648,422	79,751	0	7,250,427	5,318,244		0).0 0
GRAND TOTAL FUNI	DED									

	Summar	у				
Classification	2016-17 Actual	2017-18 Actual	2017-18 Adopted	2018-19 Recommend	2018-19 Adopted by the Board o Supervisors	
1	2	3	4	5	6	
Total Requirements	2,367,694	2,560,101	3,860,779	3,960,420	3,960,420	
Total Financing	1,732,105	1,991,352	3,428,836	3,556,938	3,556,938	
Net Cost	635,589	568,749	431,943	403,482	403,482	

The Rural Transit Program provides transit services to the rural areas of the County outside the service boundaries of Sacramento Regional Transit District. Currently there are two programs, South County Transit and East County Transit.

- South County Transit, also known as SCT/Link, has been serving the South County region, City
 of Galt and Delta communities since October 13, 1997. Services include dial-a-ride, deviated
 fixed route, and commuter transit services. This region is not served by Regional Transit.
 Funding for this program is provided by the Transportation Development Act (TDA); Federal
 Transit Administration Operating Assistance Grant 5311; fare box revenues; and the City of Galt.
- The East County Transit Program provides morning/evening commuter transit service from Rancho Murieta to Downtown Sacramento. The Sacramento County Department of Transportation instituted this Board approved program as a pilot project on September 21, 1999. Regional Transit was the initial provider of service and Amador Transit has been providing the service since January 2, 2001. Funding for this program is provided by the TDA, and fare box revenues.

MISSION:

To continuously improve, operate, and maintain a safe and efficient rural transit system that serves our citizens and commerce not otherwise served by Regional Transit.

GOALS:

- To increase awareness and encourage the community to utilize the transit services that are provided.
- To implement the short range transit plan and fulfill the Sacramento Area Council of Governments (SACOG) identified unmet transit needs.

SIGNIFICANT DEVELOPMENTS DURING FY 2017-18:

Acquired three replacement buses for South County Transit.

FY 2018-19 APPROVED RECOMMENDED BUDGET

SIGNIFICANT CHANGES FOR FY 2018-19:

- Acquiring a replacement bus for the Galt-Sacramento Commuter Express route and seven replacement buses for South County Transit.
- Planning an additional route as a mid-day option for East County Transit.

FUND BALANCE FOR FY 2018-19:

Available retained earnings are \$1,806,527 due to remaining book value of assets for which depreciation will occur in future fiscal years.

CAPITAL IMPROVEMENT PLAN FOR FY 2018-19:

For detailed information regarding Fiscal Year 2018-19 capital projects, equipment and operating impacts by project, please refer to the Fiscal Year 2018-19 Capital Improvement Plan.

FY 2018-19 BUDGET RECOMMENDED FOR ADOPTION

		APPROVED RECOMMENDI nit: 2930000 - Rural Transi			
Operating Detail		Approved Recommended Budget 2018-19		Recommended For Adopted Budget 2018-19	Variance
Operating Revenues			1		
Charges for Services	\$	220,000	\$	220,000	\$ -
Miscellaneous Sales		-		-	
Total Operating Revenues	\$	220,000	\$	220,000	\$
Operating Expenses					
Services and Supplies	\$	538,438	\$	538,438	\$
Other Charges		1,818,000		1,818,000	
Depreciation		399,644		403,482	3,838
Total Operating Expenses	\$	2,756,082	\$	2,759,920	\$ 3,838
Operating Income (Loss)	\$	(2,536,082)	\$	(2,539,920)	\$ (3,838
Non-Operating Revenues (Expenses)					
Interest/Investment Income and/or Gain	\$	11,219	\$	11,219	\$
Interest/Investment (Expense) and/or Other Expenses (Loss)		-		-	
Gain or Loss on Sale of Capital Assets		49,000		63,000	14,000
Total Non-Operating Revenues (Expenses)	\$	60,219	\$	74,219	\$ 14,000
Income Before Capital Contributions and Transfers	\$	(2,475,863)	\$	(2,465,701)	\$ 10,162
Capital Contributions - Intergovernmental, etc.	\$	3,276,719	\$	3,262,719	\$ (14,000
Transfers-In/(Out)		-		-	
Change in Net Assets	\$	800,856	\$	797,018	\$ (3,838
Net Assets - Beginning Balance		1,806,527		1,580,710	(225,817
Net Assets - Ending Balance	\$	2,607,383	\$	2,377,728	\$ (229,655
Positions		-		-	 -
	1			SCH 1, COL 5 SCH 1, COL 7	
Revenues Tie To					
Expenses Tie To	>				
	\$	-	\$		\$ -
Expenses Tie To Memo Only:		· .	\$	-	\$ -

DESCRIPTION OF CHANGES FROM APPROVED RECOMMENDED BUDGET:

- <u>Rebudget/Reserve/Fund Balance Changes</u>
 - Beginning Net Assets have decreased by \$225,817 due to the delay in receipt of replacement buses and associated reimbursement.
- Other Changes
 - Appropriations have increased \$3,838 due to higher depreciation costs for the bus fleet that was calculated using an updated book value adjusted for actual acquisition cost.
 - Revenues have not changed in total, however, the following changes were made:
 - Increase in Gain on Sale of Fixed asset by \$14,000 due to a delay in receipt of replacement buses.
 - Decrease in eligible funds from outside sources by \$14,000 due to Gain on Sale revenue.

SCHEDULE:

State Controller Schedules		County of S					Sch	edule 11
County Budget Act January 2010		Operation of E Fiscal Yea	•		Sei	nd Title vice Activity dget Unit		Rural Transit Fransportation 2930000
Operating Detail		2016-17 Actual	2017-18 Actual	2017-18 Adopted		2018-19 Recommended	A	2018-19 Adopted by the Board of Supervisors
Operating Revenues								
Charges for Services Miscellaneous Sales	\$	226,254	\$ 211,168 -	\$ 220,000	\$	220,000	\$	220,000
Total Operating Revenues	\$	226,254	\$ 211,168	\$ 220,000	\$	220,000	\$	220,000
Operating Expenses								
Services and Supplies Other Charges Depreciation	\$	279,578 1,588,255 332,363	\$ 252,322 1,723,154 342,091	\$ 495,836 1,793,000 431,943	\$	538,438 1,818,000 403,482	\$	538,43 1,818,00 403,48
Total Operating Expenses	\$	2,200,196	\$ 2,317,567	\$ 2,720,779	\$	2,759,920	\$	2,759,920
Operating Income (Loss)	\$	(1,973,942)	\$ (2,106,399)	\$ (2,500,779)	\$	(2,539,920)	\$	(2,539,92
Non-Operating Revenues (Expenses)								
Interest/Investment Income and/or Gain Interest/Investment (Expense) and/or Other Expenses (Loss)	\$	11,423	\$ 17,845 -	\$ 4,802	\$	11,219	\$	11,21
Gain or Loss on Sale of Capital Assets		12,400	-	21,000		63,000		63,000
Total Non-Operating Revenues (Expenses)	\$	23,823	\$ 17,845	\$ 25,802	\$	74,219	\$	74,21
Income Before Capital Contributions and Transfers	\$	(1,950,119)	\$ (2,088,554)	\$ (2,474,977)	\$	(2,465,701)	\$	(2,465,70
Capital Contributions - Intergovernmental Revenue, etc. Transfers-In/(Out)	\$	1,482,028	\$ 1,762,339 -	\$ 3,183,034	\$	3,262,719	\$	3,262,71
Change in Net Assets	\$	(468,091)	\$ (326,215)	\$ 708,057	\$	797,018	\$	797,01
Net Assets - Beginning Balance		2,375,015	1,906,925	1,906,926		1,580,710		1,580,71
Equity and Other Account Adjustments	\$	2	-	-		-		
Net Assets - Ending Balance Positions	\$	1,906,926	\$ 1,580,710	\$ 2,614,983	\$	2,377,728	\$	2,377,728
Revenues Tie To Expenses Tie To	-							SCH 1, COL 5 SCH 1, COL 7
Memo Only: Land Improvements	\$	-	\$ -	\$ -	\$	-	\$	

BU:	2930000	Rural Tr	ansit Pr	ogram							
	<u>Appropriations</u>	<u>Reimbu</u> Realignment/ Prop 172	r <u>sements</u> Other	Net Appropriations	Federal	State	Fees/ Other	Fund Balance	Net Po Cost	sitions V	Vehicl
UNDI	ED										
Program	No. and Title: <u>001</u> Sout	h County Trai	<u>ısit Area</u>								
	3,738,036	0	0	3,738,036	284,225	1,991,123	1,092,706	0	369,982	0.0	0
i	Program Type: Mandated	1									
	ntywide Priority: 1 Fi tegic Objective: T B			-		-					
Sirui	egic Objective: 1 B	oister sale and	i emcient m	lovement of peop	sie and goods						
Progra	am Description: Dial-A-I	Ride, deviated	fixed route	and commuter tr	ansit services	in the Soutl	n County regio	on			
	No and Tidos 002 Fast	Courter Trees									
rogram	No. and Title: <u>002</u> <u>East</u> 222,384	<u>County Trans</u> 0	<u>u Area</u> 0	222,384	0	187,371	1,513	0	33,500	0.0	
j	Program Type: Mandated		Ū	222,501	0	107,071	1,010	Ū	55,500	0.0	
	<i>tywide Priority:</i> 1 F		ted Countys	vide/Municipal o	or Financial ()hligations					
	tegic Objective: T B			1		0					
					me and goods						
		<i>,</i> .					~				
Progra	am Description: Morning	/evening com	muter transi	t service from Ra			wn Sacramen	to			
Progra	am Description: Morning	/evening com	muter transi	t service from Ra			wn Sacramen	to			
		/evening com	muter transi	t service from R			wn Sacramen	to			
Progra		/evening com	muter transi	t service from Ra			1,094,219	to	403,482	0.0	
	DED				ancho Muriet	a to Downto			403,482	0.0	(
	DED				ancho Muriet	a to Downto			403,482	0.0	
	DED				ancho Muriet	a to Downto			403,482	0.0	
FUN	DED	0			ancho Muriet	a to Downto			403,482	0.0	

TRANSPORTATION - SACRAMENTO COUNTY LANDSCAPE MAINTENANCE CFD 2004-2

	Summar	у			
Classification	2016-17 Actual	2017-18 Actual	2017-18 Adopted	2018-19 Recommend	2018-19 Adopted by the Board o Supervisors
1	2	3	4	5	6
Total Requirements	126,062	136,889	160,180	206,560	206,560
Total Financing	187,356	166,193	160,180	206,560	206,560
Net Cost	(61,294)	(29,304)	-	-	

PROGRAM DESCRIPTION:

- Sacramento County Landscape Maintenance Community Facilities District 2004-2 (the District) is located within the unincorporated area of Sacramento County. Annexations of subdivisions into the District will occur as development progresses within its boundaries.
- This District is financed by special taxes that appear as direct levies on all property tax bills within the boundaries of the District, except those exempt by statute.
- The District provides landscape maintenance services for public landscape corridors within the district.
- Services funded by the District are managed by the Department of Transportation

MISSION:

To provide funding for landscape maintenance associated with the Landscape Maintenance CFD 2004-2. Maintenance includes repair and replacement of landscape facilities including masonry walls associated with the subdivision(s).

GOALS:

- Ensure district funding is available for landscape maintenance within the District.
- Provide landscape maintenance and other services in a manner that enhances and improves the Sacramento Community receiving benefit.

FY 2018-19 APPROVED RECOMMENDED BUDGET

FUND BALANCE FOR FY 2018-19:

Available fund balance is \$18,534.

BUDGET RESERVE BALANCES FOR FY 2018-19:

Working Capital Reserve — \$554,000

Special taxes are collected as direct levies via property tax bills. Since property taxes are only paid twice a year (December 10th and April 10th), a Working Capital Reserve was established to pay for on-going operating expenses from July 1 until the first of the two direct levy installments is received. Reserve reflects a decrease of \$66,000 from the Fiscal Year 2017-18 Adopted Budget.

TRANSPORTATION - SACRAMENTO COUNTY LANDSCAPE MAINTENANCE CFD 2004-2

FY 2018-19 BUDGET RECOMMENDED FOR ADOPTION

	 PPROVED RECOMMEN 000 - Sacramento Cour	 	
Detail by Revenue Category and Expenditure Object	Approved Recommended Budget 2018-19	Recommended For Adopted Budget 2018-19	Variance
Fund Balance	\$ 18,534	\$ 29,302	\$ 10,768
Reserve Release	66,000	90,600	24,600
Revenue from Use Of Money & Property	6,258	6,258	-
Charges for Services	105,000	80,400	(24,600)
Total Revenue	\$ 195,792	\$ 206,560	\$ 10,768
Services & Supplies	\$ 193,792	\$ 204,560	\$ 10,768
Other Charges	2,000	2,000	-
Total Financing Uses	\$ 195,792	\$ 206,560	\$ 10,768
Total Expenditures/Appropriations	\$ 195,792	\$ 206,560	\$ -
Net Cost	\$ - :	\$ -	\$

DESCRIPTION OF CHANGES FROM APPROVED RECOMMENDED BUDGET:

<u>Rebudget/Reserve/Fund Balance Changes</u>

Γ

- Fund Balance has increased \$10,768 due to lower engineering labor and water costs.
- Revenues have decreased \$24,600 due to a reduction in anticipated assessments and are being offset by an increase in Reserve Release.
- Appropriations have increased \$10,768 due to rebudgeting for additional contract maintenance services. The increase in appropriations is offset by increased fund balance.

REVISED RESERVE BALANCES FOR FY 2018-19:

Working Capital Reserve — \$529,400

SCHEDULE:

State Controller ScheduleCounty Budget ActJanuary 2010Finance		pecial Distric Sources and	ts a Us	Sacramento and Other Age ses by Budget ar 2018-19					S	chedule 15
				14	10			nto County LM		
Detail by Revenue Category and Expenditure Object		2016-17 Actual		2017-18 Actual		2017-18 Adopted	R	2018-19 ecommended	t	2018-19 Adopted by he Board of Supervisors
1		2		3		4		5		6
Fund Balance	\$	67,003	\$	61,294	\$	61,294	\$	29,302	\$	29,30
Reserve Release		23,715		19,186		19,186		90,600		90,60
Revenue from Use Of Money & Prope	erty	6,447		9,504		3,700		6,258		6,25
Charges for Services		90,191		76,209		76,000		80,400		80,40
Total Revenue	\$	187,356	\$	166,193	\$	160,180	\$	206,560	\$	206,56
Services & Supplies	\$	125,096	\$	135,685	\$	158,180	\$	204,560	\$	204,56
Other Charges		966		1,204		2,000		2,000		2,00
Total Financing Uses	\$	126,062	\$	136,889	\$	160,180	\$	206,560	\$	206,56
Total Expenditures/Appropriations	\$	126,062	\$	136,889	\$	160,180	\$	206,560	\$	206,56
Net Cost	\$	(61,294)	\$	(29,304)	\$	_	\$	_	\$	

	1410000	Sacrame	nto Cou	nty Landsca	pe Maint	enance C	FD No. 2	004-2			
	<u>Appropriations</u>	<u>Reimbur</u> Realignment/ Prop 172	<u>sements</u> Other	Net Appropriations	Federal	State	Fees/ Other	Fund Balance	Net Cost	Positions	Vehicle
FUNDE	ED										
Program 1	<i>No. and Title: <u>001</u> <u>Sac</u></i> 206,560	ramento Count	y Landscaj 0	<i>e Maintenance</i> 206,560	<u>CFD No. 200</u> 0	<u>4-2</u>	86,658	119,902		0 0.	0 0
מ	Program Type: Mandat	-	0	200,500	0	0	80,038	119,902		0 0.	0 0
Prograi	<i>m Description:</i> Assessibuted boundary		it funds the	maintenance of	landscaped co	orridors, med	ians and ope	n spaces with	in the D	istrict	
FUNI	DED 206,560	0	0	206,560	0	0	86,658	119,902		0 0.	0 0
FUNI		0	0	206,560	0	0	86,658	119,902		0 0.	0 0

Classification	2016-17 Actual	2017-18 Actual	2017-18 Adopted	2018-19 Recommend	2018-19 Adopted by the Board o Supervisor
1	2	3	4	5	6
Total Requirements	27,912,326	25,581,050	33,587,723	38,086,428	38,086,42
Total Financing	31,089,620	31,854,223	33,587,723	38,086,428	38,086,42
Net Cost	(3,177,294)	(6,273,173)	-	-	

- The Transportation Sales Tax Fund provides financing for public road improvements in the Unincorporated Area of Sacramento County using funds derived primarily from the Measure A Transportation Sales Tax initiative originally approved by the voters in November 1988. This initiative was in effect for twenty years. The voters approved a renewal effective in 2009 which will continue for 30 years. The County receives this revenue from the Sacramento Transportation Authority in accordance with a regional formula and an approved Entity Annual Expenditure Plan. The funds are used to:
 - Provide ongoing road maintenance.
 - Improve and construct new bikeways and pedestrian walkways.
 - Design and construct new roads.
 - Support elderly and disabled accessibility projects.
 - Construct and improve existing traffic signals.
 - Conduct State highway project studies.
 - Finance the School Crossing Guard Program.
- Sacramento County has three major funding sources for road activities Road Fund, Sacramento Roadways Fund (Sacramento County Transportation Development Fees) and Transportation Sales Tax Fund. Projects undertaken can receive funding from one or more of these sources; however, even when there is more than one funding source, only one fund acts as the "manager" of a project and accounts for all costs associated with it. This requires that the fund acting as the manager includes the entire cost of a project in its budget and recovers shared costs through the Interfund reimbursement process.
- The construction program is managed through a series of approved annual expenditure plans and an adopted five- to seven-year plan. Long range planning is necessary because the life cycle of most construction projects is greater than one year. The project life cycle is affected by numerous factors which are outside the control of the project manager, such as legislation, environmental issues, public discussion, legal opinions, timing/complication of rights-of-way acquisitions, availability of consultants and contractors, timing of contract bids and awards, and weather. Actual project expenditures during the fiscal year generally differ from the budget due to the many factors affecting the project life cycle. Typically, construction contracts are bid and awarded in the spring with contract dollars actually spent in one or more subsequent years.

MISSION:

To increase public safety and enhance the quality of life for Sacramento County's residents, by providing essential countywide roadway improvements using transportation sales tax proceeds.

GOAL:

Repair existing roadways, construct new highways and local streets, expand public transit, relieve traffic congestion, and improve air quality using Transportation Sales Tax funding.

SIGNIFICANT DEVELOPMENTS DURING FY 2017-18:

- Completed construction of Countywide Sidewalks Phase 1. This project will improve curb, gutter, sidewalk infill, curb ramps, and pedestrian modifications at Walnut and Engle, Eastern and Entrada, American River and Los Rios, and Becerra Way North of Marconi. This project has been funded by the Federal Highway Safety Improvement Program.
- Completed construction of Countywide Sidewalks Phase 2. This project constructed new curb, gutter, sidewalk infill, and curb ramps at Watt Avenue, north of Quinn Way; Arden Way, east of Watt Avenue; Watt Avenue, south of Arden Middle School, north of El Ricon; and Main Avenue, south of Twin Lakes Avenue. This project has been funded by the Federal Highway Safety Improvement Program.
- Hazel Avenue Phase 2 construction phase is nearly complete. This phase widens Hazel Avenue from four to six lanes from Curragh Downs Drive to Sunset Avenue, improving existing and projected traffic congestion, enhancing pedestrian and bicycle mobility, improving safety, and generally improving the aesthetics of the corridor. This program has been funded by Developer Fees, Measure A Sales Tax funds, State Transportation Improvement Program funds, and the Federally funded Reginal Surface Transportation Program.
- Recognition of 3.9 million in revenue from the Sacramento Transportation Authority to the Transportation Sales Tax Fund.

FY 2018-19 APPROVED RECOMMENDED BUDGET

SIGNIFICANT CHANGES FOR FY 2018-19:

- Garfield Avenue Bike and pedestrian Improvements construction in Fiscal Year 2018-19. This project proposes to install bicycles lanes, sidewalk infill improvements, ADA upgrades and signal intersection improvements along Garfield between Madison and Whitney.
- Hazel Avenue Sidewalk Improvements construction in Fiscal Year 2018-19. Proposed work includes signalized mid-block crossing, sidewalks, bike lanes, and transit stop improvements on Hazel between Central and Elm.
- Power Inn Road Sidewalk Improvements construction in Fiscal Year 2018-19. This project is located on Power Inn Road from Loucreta to Florin. Proposed work consists of the construction of sidewalks and bike lanes.
- Fair Oaks Blvd Bicycle and Pedestrian Mobility construction in Fiscal Year 2018-19. This project proposes to develop a master plan for Fair Oaks Boulevard between Howe and Monroe to provide bicycle and pedestrian improvements and signalized intersections.

FUND BALANCE FOR FY 2018-19:

Available fund balance is \$5,689,289

BUDGET RESERVE BALANCES FOR FY 2018-19:

Working Capital Reserve — \$3,900,000

This reserve will be established in fiscal year 2018-19 to act as a working capital reserve. This revenue has been held in an unbudgeted "Advances From Others" account for approximately 30 years, and will be placed in Fund Balance Reserve for Fiscal Year 2018-19 to continue to act as the Fund's working capital reserve. The Transportation Sales Tax Fund funds several large capital improvement projects with State and Federal revenue. This revenue must be claimed after the expense has been incurred. The claiming process can take a few months before reimbursement is received. Therefore, to maintain positive cash balance, required to pay contractors, the Fund must maintain a working capital reserve.

FY 2018-19 BUDGET RECOMMENDED FOR ADOPTION

	 PROVED RECOMMEN 2140000 - Transportati	DED 2018-19 BUDGET ion-Sales Tax	
Detail by Revenue Category and Expenditure Object	Approved Recommended Budget 2018-19	Recommended For Adopted Budget 2018-19	Variance
Fund Balance	\$ 5,689,289	\$ 6,273,175 \$	583,886
Taxes	22,292,124	24,830,835	2,538,711
Revenue from Use Of Money & Property	48,525	48,525	
Intergovernmental Revenues	5,279,057	6,522,765	1,243,708
Miscellaneous Revenues	670,987	411,128	(259,859
Total Revenue	\$ 33,979,982	\$ 38,086,428 \$	4,106,446
Reserve Provision	\$ 3,900,000	\$ 3,900,000 \$	
Services & Supplies	15,327,648	15,952,066	624,418
Other Charges	1,136,777	1,816,550	679,773
Expenditure Transfer & Reimbursement	13,615,557	16,417,812	2,802,255
Total Expenditures/Appropriations	\$ 33,979,982	\$ 38,086,428 \$	4,106,446
Net Cost	\$ -	\$-\$	

DESCRIPTION OF CHANGES FROM APPROVED RECOMMENDED BUDGET:

- <u>Rebudget/Reserve/Fund Balance Changes</u>
 - Appropriations have increased \$583,886 due to rebudgeting for the Hazel Avenue Phase 2 project. The increase in appropriations is offset by increased fund balance from additional development fee contributions to Hazel Avenue Phase 2.

DESCRIPTION OF CHANGES FROM APPROVED RECOMMENDED BUDGET (cont.):

- Other Changes
 - Appropriations have increased \$3,552,560 due to shifting project timelines and delays resulting in additional work for Fiscal Year 2018-19, including Folsom Boulevard and Cottage Way Sidewalk Infill Project, Hazel Ave Phase 2, and Hazel Avenue Phase 3. The increase in appropriations is offset by additional revenues.
 - Revenues have increased \$3,522,560 due to increased claim reimbursement for project costs that are a result of shifting project timelines, including Folsom Boulevard and Cottage Way Sidewalk Infill Project, Hazel Avenue Phase 2, and Hazel Avenue Phase 3.

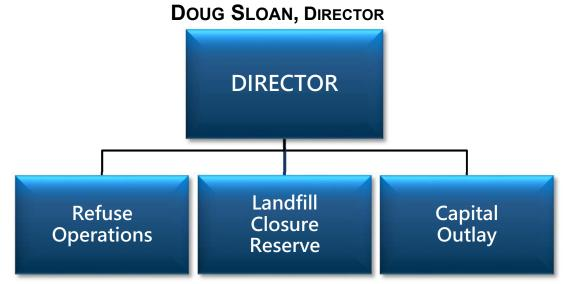
SCHEDULE:

State Controller ScheduleCounty Budget ActDJanuary 2010	etail	of Financing So Governm	ourc men	acramento es and Finar tal Funds 2018-19	ncir	ng Uses			Schedule	9
		Budget Uni	it	214000)0 ·	- Transporta	atic	on-Sales Tax		
		Functior	n	PUBLI	c١	NAYS & FA	CIL	ITIES		
		Activity	у	Public	W	ays				
		Fund	d	026A -	TF	RANSPORT	٩TI	ON-SALES TA	x	
Detail by Revenue Category and Expenditure Object		2016-17 Actual	_	017-18 Actual		2017-18 Adopted	R	2018-19 ecommended	2018-1 Adopted the Boar Supervis	by d of
1		2		3		4		5	6	
Fund Balance	\$	335,614 \$	6	3,177,299 \$	\$	3,177,299	\$	6,273,175	\$ 6,27	3,17
Taxes		19,513,627		18,779,197		21,412,588		24,830,835	24,83	0,83
Revenue from Use Of Money & Property		87,143		83,941		14,588		48,525	4	8,52
Intergovernmental Revenues		8,317,770		5,139,862		8,739,948		6,522,765	6,52	2,76
Miscellaneous Revenues		2,835,466		4,673,924		243,300		411,128	41	1,12
Total Revenue	\$	31,089,620 \$	6	31,854,223 \$	\$	33,587,723	\$	38,086,428	\$ 38,08	6,42
Reserve Provision	\$	- \$	6	- \$	\$	-	\$	3,900,000	\$ 3,90	0,00
Services & Supplies		18,767,942		19,053,915		26,529,681		15,952,066	15,95	2,06
Other Charges		288,997		155,501		1,556,103		1,816,550	1,81	6,55
Interfund Charges		15,067,634		15,154,091		15,366,379		17,007,812	17,00	7,81
Interfund Reimb		(6,212,247)		(8,782,457)		(9,864,440)		(590,000)	(590	,000
Total Expenditures/Appropriations	\$	27,912,326 \$	6	25,581,050 \$	\$	33,587,723	\$	38,086,428	\$ 38,08	6,42
Net Cost	\$	(3,177,294) \$	5	(6,273,173) \$	\$	-	\$	-	\$	

BU:	2140000	Transpor	rtation-S	Sales Tax							
	Appropriations	<u>Reimbur</u> Realignment/ Prop 172	r <u>sements</u> Other	Net Appropriations	Federal	State	Fees/ Other	Fund Balance	Net Cost	Positions	Vehicle
FUNDI	ED										
Program	No. and Title: <u>001</u> <u>Tran</u>			28.087.428	5 701 800	820.042	25 200 488	()7) 175		0 0	0 0
,	38,676,428 Program Type: Mandate	0 - d	-590,000	38,086,428	5,701,823	820,942	25,290,488	6,273,175		0 0.	0 0
Strat	tywide Priority: 1 F tegic Objective: T F am Description: Road pr	Bolster safe and	l efficient n	novement of peo	ple and goods	-					
FUN	DED 38,676,428	0	-590,000	38,086,428	5,701,823	820,942	25,290,488	6,273,175		0 0.	0 0
GRA	ND TOTAL FUNI	DED									

WASTE MANAGEMENT AND RECYCLING - REFUSE ENTERPRISE (OPERATIONS AND CAPITAL OUTLAY) 2200000/ 2250000

DEPARTMENTAL STRUCTURE

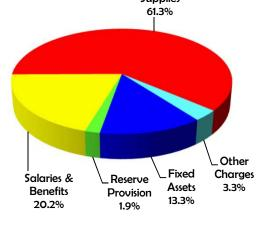


Staffing Trend



Charges Reimburse-For Services ments 49.4% 33.5% Fund Reserve Balance Release Other 8.4% 4.4% Aid-Govn't Revenues Agencies 4.2% 0.1%

Services & Supplies



		SUMMARY	1		
Classification	2016-17 Actual	2017-18 Actual	2017-18 Adopted	2018-19 Recommended	2018-19 Adopted by the Board of Supervisors
1	2	3	4	5	6
Total Requirements Total Financing	79,639,031 96,403,046	88,246,445 102,016,469	95,885,976 95,885,976	106,164,715 106,164,715	106,164,715 106,164,715
Net Cost	(16,764,015)	(13,770,024)	0	0	0
Positions	256.0	260.0	260.0	265.0	265.0

PROGRAM DESCRIPTION:

The Department of Waste Management and Recycling (DWMR) provides a variety of public services including:

- Planning for public health and safety and environmental protection in the area of solid waste management and recycling, state-mandated coordination of the County Integrated Waste Management Plan and preparation of elements of the Plan for the unincorporated area.
- Regional coordination of multi-jurisdictional program:
 - Staff to the Sacramento Regional Solid Waste Authority.
- Numerous interagency and public/private agreements related to waste management services.
- Energy producer at the Kiefer Landfill Gas to Energy Plant.
- Compliance with all regulatory permits for the Kiefer Landfill, Elk Grove Landfill, Grand Island Landfill, North Area Recovery Station, and South Area Transfer Station.
- Municipal services:
 - Exclusive provider for residential collection of garbage, recycling, bulky waste and green waste in the unincorporated area north of Calvine Road.
 - Contract administrator for comparable residential collection in the unincorporated area south of Calvine Road.
 - Service provider for regional landfill operations, a regional transfer station, household hazardous waste drop-off, electronic waste drop-off, and illegal dumping cleanup.
 - Contract administrator for street sweeping services for residential and commercial roadways in the unincorporated area north of Calvine Road.

MISSION:

- The DWMR will pursue its mission with the following guiding principles:
 - Protection of public and employee health and safety.
 - Protection of the environment and good stewardship of natural resources.
 - Protection of consumers and businesses with respect to the cost of service and fair business practices in solid waste management and responsible fiscal management.

MISSION (cont.):

- Our mission is to continually improve customer satisfaction by providing safe, cost effective, efficient and environmentally sound solid waste system services through:
 - Collection of residential garbage.
 - Curbside recycling collection.
 - Curbside green waste collection.
 - Neighborhood cleanup services (bulky waste collection).
 - Transfer operations.
 - Landfill operations.
 - Household hazardous waste services.
 - Education and information services.
 - Management, engineering, planning and support services.

GOALS:

- Manage the Capital Improvement Program to assure timely equipment replacement and infrastructure improvements.
- Provide outstanding curbside service to all residential customers.
- Continue to maintain and support the "SAFETY FIRST" Department attitude including improving training programs and training documentation.

SIGNIFICANT DEVELOPMENTS DURING FY 2017-18:

- Suspended project to build a replacement North Area Recovery Station (NARS) Equipment Maintenance Facility on the NARS property, while Department explores options.
- Increased costs for processing of single-stream recyclables, resulting from changes in the recycled materials commodities market.

FY 2018-19 APPROVED RECOMMENDED BUDGET

SIGNIFICANT CHANGES FOR FY 2018-19:

- Investigating and implementing project alternatives to the NARS Equipment Maintenance Facility Project.
- Expecting completion of Kiefer Landfill Module 4 Perimeter Improvements Project.
- Initiating field demonstration of two electric-powered waste collection vehicles.

RECOMMENDED GROWTH FOR FY 2018-19:

- One-time recommended growth requests include:
 - Appropriations of \$409,474 offset by revenues of \$280,282 and use of \$129,192 in reserves.
 - 4.0 FTE
- Details are included in the Program Information Growth Request Recommended section of this budget unit.

WASTE MANAGEMENT AND RECYCLING - REFUSE ENTERPRISE (OPERATIONS AND CAPITAL OUTLAY)

STAFFING LEVEL CHANGES FOR FY 2018-19:

- The following position changes are included as part of the Fiscal Year 2018-19 Recommended June Budget:

Sanitation Worker		<u>4.0</u>
	Total	4.0

FUND BALANCE FOR FY 2018-19:

Available fund balance is \$4,123,306 due to increased project costs and operating expenses.

BUDGET RESERVE BALANCES FOR FY 2018-19:

• Kiefer Landfill Closure — \$18,350,103

This reserve was established by the County Board of Supervisors in December 1988 by Resolution 88-2763 for the purpose of meeting the requirement of AB 2448 (Eastin 1987). This legislation requires any person operating a solid waste landfill to prepare an initial estimate of cost of landfill closure and post closure maintenance for a period of 30 years, establish an irrevocable trust fund or equivalent financial arrangement for closure and post closure maintenance and to annually deposit in the trust fund monies to provide for such costs. The revised cost for closure and 30 years of post-closure maintenance has been calculated to be \$53.0 million per the Governmental Accounting Standards Board (GASB). The GASB allows for changes to the closure estimate based on planned closure costs occurring on or near the date the Landfill stops accepting waste. Reserve reflects an increase of \$250,000.

• Working Capital — \$29,927,146

- This reserve was established to finance day-to-day operations. Prudent business practices dictate that the County maintains a reserve equal to two to three months of solid waste system operating expenses in order to fund unanticipated future contingencies. Reserve amount has decreased by \$8,802,556.

• Regional Solid Waste (SWA) — \$549,193

 This reserve was established in Fiscal Year 2007-08 to accumulate monies received by the Solid Waste Enterprise Fund from the regional Solid Waste Authority. Upon County Board of Supervisor approval, these monies will be used to finance designated activities. Reserve amount has not changed.

2200000/ 2250000

BUDGET RESERVE BALANCES FOR FY 2018-19 (cont.):

• Kiefer Wetlands Preserve — \$1,270,364

- This reserve was established to eventually provide earnings in perpetuity to pay the operational expenses of the Kiefer Wetlands Preserve. The reserve was decreased by \$1,000.

• Capital Outlay Reserve — \$20,332,845

- This reserve was established in Fiscal Year 2002-03 to provide financing for regular programmed equipment replacement and planned future projects including facility improvements. Reserve reflects a decrease of \$2,710,603.

CAPITAL IMPROVEMENT PLAN FOR FY 2018-19:

For detailed information regarding Fiscal Year 2018-19 capital projects, equipment and operating impacts by project, please refer to the Fiscal Year 2018-19 Capital Improvement Plan.

FY 2018-19 BUDGET RECOMMENDED FOR ADOPTION

		APPROVED RECOMMENDI 2000000/2250000 -Solid Wa		
Operating Detail		Approved Recommended Budget 2018-19	Recommended For Adopted Budget 2018-19	Variance
Operating Revenues	•			
Revenue From Use of Money and Property	\$	319,000	\$ 319,000	\$
Charges for Services		78,821,303	78,821,303	
Miscellaneous Sales		6,135,800	6,135,800	
Total Operating Revenues	\$	85,276,103	\$ 85,276,103	\$
Operating Expenses				
Salaries and Employee Benefits	\$	32,079,453	\$ 32,201,848	\$ 122,39
Services and Supplies		40,871,704	42,159,304	1,287,60
Other Charges		4,810,807	4,810,807	
Total Operating Expenses	\$	77,761,964	\$ 79,171,959	\$ 1,409,99
Operating Income (Loss)	\$	7,514,139	\$ 6,104,144	\$ (1,409,99
Ion-Operating Revenues (Expenses)				
Interest/Investment Income and/or Gain	\$	225,000	\$ 225,000	\$
Debt Retirement		-	-	
Interest/Investment (Expense) and/or Other Expenses (Loss)		(430,211)	(430,211)	
Gain or Loss on Sale of Capital Assets		15,000	15,000	
Total Non-Operating Revenues (Expenses)	\$	(190,211)	\$ (190,211)	\$
Income Before Capital Contributions and Transfers	\$	7,323,928	\$ 5,913,933	\$ (1,409,99
Capital Contributions - Grant, extraordinary items, etc.	\$	146,317	\$ 146,317	\$
Transfers-In/(Out)		(2,780,913)	(2,249,154)	531,75
Change in Net Assets	\$	4,689,332	\$ 3,811,096	\$ (878,23
Net Assets - Beginning Balance		182,935,375	182,935,375	
Net Assets - Ending Balance	\$	187,624,707	\$ 186,746,471	\$ (878,23
Positions		264.0	265.0	1.
Revenues Tie To Expenses Tie To			SCH 1, COL 5 SCH 1, COL 7	
lemo Only:	1		·	
and	\$	-	\$ -	\$ -
nprovements		13,531,235	13,531,235	
Equipment		6,545,562	7,620,562	1,075,00

DESCRIPTION OF CHANGES FROM APPROVED RECOMMENDED BUDGET:

Budget Unit 2200000

- <u>Rebudget/Reserve/Fund Balance Changes</u>
 - Fund Balance has increased \$2,733,999 due to higher than anticipated revenue and lower than anticipated expenses.
 - Reserve release has decreased \$1,990,963 due to increased fund balance.
 - Appropriations have increased a net \$743,036 due the following:
 - \$1 million for recycling services due to increases in costs of single stream recycling contracts.
 - \$77,400 increase for processing and recycling of scrap tire materials collected at Kiefer and NARS due to increased contract costs.
 - \$75,000 increase in purchase of tire derived aggregate for use as engineered construction material at Kiefer due to increased contract costs.
 - \$122,395 to fund addition of a 1.0 FTE Solid Waste Planner 1 to address increased workload in the Regional Solid Waste Authority (SWA).
 - \$120,625 increase for Board approved transfer of funds to the Parks Department for ongoing cost of debris clean up on the American River Parkway.
 - \$652,384 decrease in SWA general fund disbursement to the County.
 - The net increase in appropriations is offset by increased fund balance.
- Additional Recommended Growth
 - Recommended one-time growth request(s) include \$135,200 in appropriations and \$135,200 in reserve release.
 - Growth details are included in the Program Information Growth Requests Recommended for September section of this budget unit.

BUDGET UNIT 2250000

- <u>Rebudget/Reserve/Fund Balance Changes</u>
 - Fund Balance has increased \$6,612,197 due to delayed or modified projects.
 - Reserve provision has increased \$3,626,594 due to increased fund balance.
 - Reserve release has decreased \$2,710,603 due to increased fund balance.
 - Appropriations have increased \$275,000 due to rebudgeting for a knuckle boom truck that is part of the Parkways and Unincorporated Communities Clean Up and Safety Initiative initiated in the prior fiscal year. The increase in appropriations is offset by increased fund balance.
- Additional Recommended Growth
 - Recommended one-time growth request(s) include \$800,000 in expenditures funded by \$800,000 in reduction of reserve release, resulting in a net zero in appropriations.
 - Growth details are included in the Program Information Growth Requests Recommended for September section of this budget unit.

STAFFING LEVEL CHANGES FROM APPROVED RECOMMENDED BUDGET:

The following position changes are included as part of the Fiscal Year 2018-19 Adopted Budget:

	Total 1.0
Senior Collection Equipment Operator	<u>-1.0</u>
Solid Waste Planner 1	1.0
Scale Attendant 1	1.0
Associate Civil Engineer	1.0
Associate Civil Engineer	0.5
Associate Civil Engineer	0.5

REVISED RESERVE BALANCES FOR FY 2018-19:

- Kiefer Landfill Closure \$18,350,103
- Working Capital \$31,782,909
- Regional Solid Waste (SWA) \$549,193
- Kiefer Wetlands Preserve \$1,270,364
- Capital Outlay Reserve \$25,870,042

CAPITAL OUTLAY:

- Transfer Out \$250,278
 - \$250,278 North Area Recovery Station (NARS) Land Purchase. This appropriation provides for the eighth of ten payments for the purchase of land from Department of Economic Development at the NARS formerly owned by the U.S. Government for \$2,500,000.
- Structures \$13,531,235
 - \$6,363,498 Landfill, Liner and Ancillary Features. This appropriation provides for the funding of the multi-year project of planning, designing, and constructing the landfill liner, leachate collection, and landfill gas piping systems at the Kiefer Landfill.
 - \$4,000,000 North Area Recovery Station, Equipment Maintenance Facility. This appropriation provides for the replacement of the existing Equipment Maintenance Facility built in 1973.
 - \$886,000 North Area Recovery Station, Asphalt Pavement Rehabilitation. This appropriation is for the rehabilitation of pavement in various locations at the North Area Recovery Station.
 - \$726,020 Landfill, Gas and Leachate Management Systems Improvement. This appropriation provides for the expansion of the gas collection systems into module M3, and for the installation of additional gas and leachate infrastructure in modules M1, M1-L, and M2.

• Structures – \$13,531,235 (cont.)

- \$618,000 Landfill, Groundwater Remediation. This appropriation provides for the design and construction to replace an extraction well that is no longer functional.
- \$325,467 Landfill, Stormwater Improvements. This appropriation provides for the design, construction, construction management, inspections, and reporting associated with drainage improvements at the Kiefer Landfill site.
- \$250,000 Landfill, Frontage Roads Improvements. This project will regrade the land around the existing wells along Kiefer Blvd, relocate existing fence, and apply a rock surface for all weather access. This will allow for a parking space for Landfill engineers while servicing water wells and other pipeline features.
- \$90,000 Landfill, Groundwater Monitoring Wells. This appropriation provides for the construction of one to three monitoring wells to provide for testing and detection of groundwater contamination.
- \$85,750 Landfill, Final Cover. This project includes the planning, design, construction, construction management, inspections, and reporting associated with the construction of the landfill final cover.
- \$80,000 Facility Improvements Capital Renewal Forecast. The appropriation provides for the forecasted replacement needs of building systems and equipment at various DWMR buildings.
- \$62,000 Landfill Entrance Gate Improvements. This appropriation provides for the replacement and improvements of aging entry gate equipment.
- \$38,500 Landfill Asphalt Pavement Rehabilitation. This project is for the rehabilitation of asphalt roads at the Kiefer Landfill.
- \$6,000 Landfill Wheel Wash Equipment. The project provides for the improvements to the existing wheel wash system with the installation of replacement pumps.

• Equipment – \$6,545,562

- \$3,262,000 Collections, Automated Collection Trucks 3-Axle (7). This appropriation provides for seven three-axle side-loading CNG refuse collection truck to replace existing fully- depreciated collection trucks.
- \$827,500 North Area Recovery Station, Transfer Tractors (4). This appropriation provides for the purchase of four CNG transfer tractors to replace existing fully-depreciated units.
- \$600,000 Collections, RFID / GPS System. This appropriation provides for the replacement of existing collection, transfer, and light vehicle GPS systems, and to purchase radio frequency identification (RFID) readers in residential collection vehicles.
- \$451,855 Collections, Automated Collection Truck 2-Axle. This appropriation provides for a two-axle refuse collection truck to replace an existing fully-depreciated collection truck.
- \$275,000 Collections, Knuckle Boom Truck. This appropriation will provide for a knuckle boom truck for Appointment Based Neighborhood Clean Up (ABNCU) routes. This will replace a fully-depreciated vehicle in current use.

• Equipment – \$6,545,562 (cont.)

- \$272,121 North Area Recovery Station, Trailers, Transfer (3). This appropriation provides for the purchase of three transfer trailers to replace existing fully-depreciated units.
- \$201,571 Can Yard, Cart Delivery Vehicles (2). This appropriation provides for the purchase of two cart delivery trucks. This purchase will replace two fully-depreciated vehicles in current use.
- \$180,000 Landfill, Back Hoe. This appropriation is for the replacement of a fullydepreciated back hoe vehicle at the Landfill.
- \$95,000 Special Waste, Hazardous Material Storage Units (2). This appropriation provides for two container storage units for hazardous waste. This purchase will replace fully-depreciated units in current use.
- \$68,604 Landfill, Light Trucks (2). This purchase is for two light trucks for use by Landfill operations. These vehicles will replace fully-depreciated units in current use.
- \$62,500 Facility Improvements, Electric Vehicle Charging Stations. This appropriation will provide for the installation of electric vehicle charging stations at DWMR facilities.
- \$50,000 Collections Camera System Install. This project is for the installation of cameras and recording equipment in the Department's refuse collection vehicles. This project will address liability concerns, customer service concerns, and material contamination in the collected waste.
- \$43,497 Special Waste, Electric Forklift. This appropriation is for the purchase of an electric forklift for use by the Household Hazardous Waste facility staff at the North Area Transfer Station. This unit will replace a fully depreciated unit in current use.
- \$30,000 Landfill, Litter Screens. This project is for litter screens to control the wind driven refuse at the Landfill. The units will replace fully depreciated items in current use.
- \$25,000 Landfill, GPS Upgrades. This project is for the purchase of additional and replacement GPS grade control equipment for use by Landfill operations. The replacement items will be for fully depreciated units in current operation.
- \$25,000 Landfill, Surface Monitoring Equipment. This appropriation is for the replacement of a fully depreciated item in current use. The unit is for air quality-related landfill surface monitoring.
- \$20,000 Collections, Server Install. This project is for a new server at the South Collections location. The server will allow for the storage of video files from the perimeter cameras around the truck park and the CNG station.
- \$20,000 Goethe Road, Camera System Expansion. This project will add to the surveillance cameras installed at the Department of Waste Management and Recycling's administration building.
- \$20,000 Goethe Road, Server Storage Expansion. This project enhances the current servers located at the Goethe Road location with increased storage capacity.
- \$15,914 Landfill, Towable Air Compressor. This project is for an air compressor for Landfill operations. This purchase will replace a fully depreciated unit in current use.

WASTE MANAGEMENT AND RECYCLING - REFUSE ENTERPRISE (OPERATIONS AND CAPITAL OUTLAY)

SCHEDULE:

State Controller Schedules		County of S						Sc	hedule 11
County Budget Act Ianuary 2010		Operation of E Fiscal Yea				Se	ind Title ervice Activity idget Unit		aste Management Sanitation 2200000/2250000
Operating Detail		2016-17 Actual	2017-18 Actual		2017-18 Adopted		2018-19 Recommended		2018-19 Adopted by the Board of Supervisors
Operating Revenues								-	
Licenses, Permits and Franchises	\$	(79)	\$ -	\$	-	\$	-	\$	-
Forfeitures and Penalties		-	-		-		-		-
Revenue From Use of Money and Property		303,350	273,692		311,000		319,000		319,000
Charges for Services		72,636,125	75,356,690		71,182,208		78,821,303		78,821,303
Miscellaneous Sales		7,337,566	6,982,232		6,906,102		6,135,800		6,135,800
Total Operating Revenues	\$	80,276,962	\$ 82,612,614	\$	78,399,310	\$	85,276,103	\$	85,276,103
Operating Expenses									
Salaries and Employee Benefits	\$	27,460,077	\$ 28,913,829	\$	29,447,148	\$	32,201,848	\$	32,201,848
Services and Supplies		29,972,999	35,819,797		34,222,873		42,159,304		42,159,304
Other Charges		4,662,766	4,636,997		4,870,713		4,810,807		4,810,807
Total Operating Expenses	\$	62,095,842	\$ 69,370,623	\$	68,540,734	\$	79,171,959	\$	79,171,959
Operating Income (Loss)	\$	18,181,120	\$ 13,241,991	\$	9,858,576	\$	6,104,144	\$	6,104,144
Non-Operating Revenues (Expenses)									
Interest/Investment Income and/or Gain	\$	752,389	\$ 1,273,974	\$	175,000	\$	225,000	\$	225,000
Debt Retirement		-	-		-		-		-
Interest/Investment (Expense) and/or Other Expenses (Loss)		(411,019)	(394,059)		(430,211)		(430,211)		(430,211)
Gain or Loss on Sale of Capital Assets		40,609	733,477		15,000		15,000		15,000
Total Non-Operating Revenues (Expenses)	\$	381,979	\$ 1,613,392	\$	(240,211)	\$	(190,211)	\$	(190,211)
Income Before Capital Contributions and Transfers	\$	18,563,099	\$ 14,855,383	\$	9,618,365	\$	5,913,933	\$	5,913,933
Capital Contributions - Grant, extraordinary items, etc.	\$	361,263	\$ 317,712	\$	141,326	\$	146,317	\$	146,317
Transfers-In/(Out)		(1,145,856)	(2,807,879)		(3,029,005)		(2,249,154)		(2,249,154)
Change in Net Assets	\$	17,778,506	\$ 12,365,216	\$	6,730,686	\$	3,811,096	\$	3,811,096
Net Assets - Beginning Balance		156,735,212	177,652,417		177,652,417		182,935,374		182,935,374
Equity and Other Account Adjustments		3,138,699	(7,082,259)						
	¢	177,652,417	\$ 182,935,374	\$	184,383,103	\$	186,746,470	\$	186,746,470
Net Assets - Ending Balance	\$		260.0		260.0		265.0		265.0
	¢	256.0	200.0	_		_			
Net Assets - Ending Balance		256.0	200.0						SCH 1, COL 5 SCH 1, COL 7
Net Assets - Ending Balance Positions Revenues Tie To		256.0	200.0						
Net Assets - Ending Balance Positions Revenues Tie To Expenses Tie To			\$ 23,426	\$	9,079,827	\$	- 13,531,235	\$	

2018-19 PROGRAM INFORMATION

BU:	2200000	So	olid Was	ste Ente	erprise							
	<u>Appropria</u>	Rea	<u>Reimburs</u> lignment/ rop 172	ements Other	Net Appropriations	Federal	State	Fees/ Other	Fund Balance	Net Cost	Positions	Vehicle
UNDE	ED											
Program	No. and Title: <u>001</u>	<u>Collection</u>	ns South									
	20,253,	.359	0	0	20,253,359	0	6,000	19,688,000	0	559,35	59 48.0) 4
ŀ	Program Type: Ma	ndated										
	<i>tywide Priority:</i> 1 egic Objective: HS						bligations					
Progra		d one free	annual res	idential pi	f residential solid ick up of non regu throughout the s	ular trash item	is such as fi	ırniture, appli	0			
Program	No. and Title: <u>002</u>		-		-							
	250,	,000	0	-200,000	50,000	0	0	50,000	0		0 0.0	0 0
Count	Program Type: Ma tywide Priority: 1 egic Objective: PS	Flexib		•	-		•	sasters				
Coum Strate Progra	tywide Priority: 1 egic Objective: PS um Description: Fu No. and Title: <u>003</u>	Flexib 2 Keep nd recogn	the commu	nity safe f	from environment	tal hazards an with the clos	d natural di	r as mandated	<u> </u>) 5
Count Strate Progra Program	tywide Priority: 1 egic Objective: PS um Description: Fu No. and Title: <u>003</u> 36,381,	Flexib 2 Keep nd recogn <u>Collection</u> 185	the communizes the pro-	inity safe f	from environment	tal hazards an	d natural di		l by the State	of Califo 6,343,18) 5
Coun Strate Progra Program F Coun	tywide Priority: 1 egic Objective: PS um Description: Fu No. and Title: <u>003</u>	Flexib 2 Keep nd recogn <u>Collection</u> 185 ndated Flexib	the commu izes the pro <u>ns North</u> 0 le Mandato	nity safe f ojected exp 0 ed County	from environment penses associated 36,381,185 wide/Municipal c	tal hazards and with the close 0 or Financial O	d natural di ing of Kiefe 11,000	r as mandated	<u> </u>) 5
Count Strate Progra Program F Count Strate	tywide Priority: 1 egic Objective: PS um Description: Fu No. and Title: <u>003</u> 36,381. Program Type: Ma tywide Priority: 1 egic Objective: HS um Description: Pro- an	Flexib 2 Keep nd recogn <u>Collection</u> .185 ndated Flexib i3 Keep ovides for d one free	the commu izes the pro ns North 0 le Mandato the commu the weekly annual res	nity safe f ojected exp 0 ed County nity free f pickup of sidential pi	from environment penses associated 36,381,185 wide/Municipal c from communicat	tal hazards an with the closs 0 or Financial O ole disease waste and biv ular trash item	d natural di ing of Kiefe 11,000 bligations veekly/alter as such as fu	ar as mandated 30,027,000 nating pickup urniture, appli	0 of green was	6,343,18	35 71.0	3
Count Strate Program Program H Count Strate Progra	tywide Priority: 1 egic Objective: PS um Description: Fu No. and Title: <u>003</u> 36,381. Program Type: Ma tywide Priority: 1 egic Objective: HS um Description: Pro- an	Flexib 2 Keep nd recogn (185 ndated Flexib 3 Keep ovides for d one free sposal of il	the commu izes the pro- ns North 0 le Mandata the commu the weekly annual res legally dur	nity safe f ojected exp 0 ed County nity free f pickup of sidential pi nped trash	from environment penses associated 36,381,185 wide/Municipal of from communicat f residential solid ick up of non regu	tal hazards an with the closs 0 or Financial O ole disease waste and biv ular trash item	d natural di ing of Kiefe 11,000 bligations veekly/alter as such as fu	ar as mandated 30,027,000 nating pickup urniture, appli	0 of green was	6,343,18	35 71.0	3
Count Strate Program Program F Count Strate Program	tywide Priority: 1 egic Objective: PS um Description: Fu No. and Title: <u>003</u> 36,381, Program Type: Ma tywide Priority: 1 egic Objective: HS um Description: Pr an dis No. and Title: <u>004</u> 51,	Flexib 2 Keep nd recogn (Collection 185 ndated Flexib 3 Keep ovides for d one free sposal of il (Kiefer Wit 000	the commu izes the pro- ns North 0 le Mandata the commu the weekly annual res legally dur	nity safe f ojected exp 0 ed County nity free f pickup of sidential pi nped trash	from environment penses associated 36,381,185 wide/Municipal of from communicat f residential solid ick up of non regu	tal hazards an with the closs 0 or Financial O ole disease waste and biv ular trash item	d natural di ing of Kiefe 11,000 bligations veekly/alter as such as fu	ar as mandated 30,027,000 nating pickup urniture, appli	0 of green was	6,343,18 ste and rec piles, rem	35 71.0	5
Count Strate Program Program F Count Strate Program	tywide Priority: 1 egic Objective: PS um Description: Fu No. and Title: <u>003</u> 36,381, Program Type: Ma tywide Priority: 1 egic Objective: HS um Description: Pri an dis No. and Title: <u>004</u>	Flexib 2 Keep nd recogn (Collection 185 ndated Flexib 3 Keep ovides for d one free sposal of il (Kiefer Wit 000	the commu izes the pro- n <u>s North</u> 0 le Mandato the commu the weekly annual res legally dur <u>etlands Pro</u>	nity safe f ojected exp 0 ed County nity free f pickup of sidential pi nped trash eserve Tru	from environment penses associated 36,381,185 wide/Municipal of from communicat f residential solid ick up of non regu throughout the n	tal hazards an with the closs 0 or Financial O ole disease waste and biv ular trash item orthern uninc	d natural di ing of Kiefe 11,000 bligations veekly/alter is such as fi orporated c	ar as mandated 30,027,000 nating pickup Irniture, appli ounty.	0 of green was ances, wood j	6,343,18 ste and rec piles, rem	35 71.6 cyclables toval and	5
Count Strate Program Program Gount Strate Program Frogram	tywide Priority: 1 egic Objective: PS um Description: Fu No. and Title: <u>003</u> 36,381, Program Type: Ma tywide Priority: 1 egic Objective: HS um Description: Pr an dis No. and Title: <u>004</u> 51,	Flexib 2 Keep nd recogn (<i>Collection</i>) (185 ndated Flexib 3 Keep ovides for d one free sposal of il (<i>Kiefer W</i>) (000 ndated Flexib	the commu izes the pro- ns North 0 le Mandata the commu the weekly annual res legally dur etlands Pro- 0 le Mandata	ojected exp ojected exp o ed County inity free f pickup of sidential pi nped trash -50,000 ed County	from environment penses associated 36,381,185 wide/Municipal of fresidential solid ick up of non regn throughout the n 1,000 wide/Municipal of	tal hazards and with the closs 0 or Financial O ole disease waste and biv ular trash item northern uninc 0 or Financial O	d natural di ing of Kiefe 11,000 bligations weekly/alter as such as fi corporated c 0 bligations	ar as mandated 30,027,000 nating pickup urniture, appli ounty.	0 of green was ances, wood j	6,343,18 ste and rec piles, rem	35 71.0 cyclables toval and	8

WASTE MANAGEMENT AND RECYCLING - REFUSE ENTERPRISE (OPERATIONS AND CAPITAL OUTLAY)

2200000/ 2250000

	Realignment/ Prop 172	r <u>sements</u> Other	Net Appropriations	Federal	State	Fees/ Other	Fund Balance	Net Cost	Positions	Vehicle
Program No. and Title: <u>005 Kief</u>										
29,536,959		-12,700,000	16,836,959	0	0	19,476,800	0	-2,639,841	41.0	1
Program Type: Mandate										
Countywide Priority: 1 F Strategic Objective: HS3 K			-		bligations					
Program Description: Provide	s for Kiefer op	erations. K	iefer currently or	erates seven	lays a week	•				
Program No. and Title: <u>006</u> <u>Nort</u>	th Area Recov	ery Station	(NARS)							
28,920,820	0	-7,600,000	21,320,820	0	0	14,640,500	0	6,680,320	43.0	4
Program Type: Mandate	:d									
Countywide Priority: 1 F Strategic Objective: HS3 F		•	1		bligations					
Program Description: Provide	s for North Ar	ea Recovery	Station (NARS)	operations se	even days a	week.				
Program No. and Title: <u>007</u> <u>Fina</u>	uncial and Bus	siness Servio	<u>ces</u>							
8,152,593	0	-7,846,572	306,021	0	0	306,021	10,943,023	-10,943,023	3 28.0	5
Program Type: Mandate	:d									
Countranida Designitar 1 E	lexible Manda	ted Countyv	wide/Municipal c	r Financial O	hligations					
			1		ongutions					
Strategic Objective: IS I		t	Ĩ		ongations					
Strategic Objective: IS I Program Description: Provide	nternal Suppor	gerial and a	-	rnal services	of the Direc			Financial		
Strategic Objective: IS I Program Description: Provide Adminis	internal Support s for the manages strative Officer	gerial and a	dministrative inte	rnal services	of the Direc			Financial		
Strategic Objective: IS I Program Description: Provide Adminis	internal Support s for the manages strative Officer	gerial and a	dministrative inte	rnal services	of the Direc			Financial) 7.0	0
Strategic Objective: IS I Program Description: Provide Adminis Program No. and Title: <u>008</u> <u>Plan</u>	Internal Support of the managestrative Officer ming 0	gerial and ac	Iministrative inte , Information Tec	rnal services hnology, Sat	of the Direc ety, and Ac	counting staf	f.) 7.0	0
Strategic Objective: IS I Program Description: Provide Adminis Program No. and Title: <u>008</u> <u>Plan</u> 1,585,974 Program Type: Mandate Countywide Priority: 1 F	Internal Support s for the managestrative Officer ming 0 ed Flexible Manda	gerial and ac r, Personnel -1,045,974 ted Countyv	dministrative inte , Information Tec 540,000 vide/Municipal c	rnal services hnology, Sat 0 r Financial O	of the Direct Tety, and Ac 0 bligations	540,000	f.) 7.0	0
Strategic Objective: IS I Program Description: Provide Adminis Program No. and Title: <u>008</u> <u>Plan</u> 1,585,974 Program Type: Mandate	Internal Support s for the managestrative Officer ming 0 ed Flexible Manda	gerial and ac r, Personnel -1,045,974 ted Countyv	dministrative inte , Information Tec 540,000 vide/Municipal c	rnal services hnology, Sat 0 r Financial O	of the Direct Tety, and Ac 0 bligations	540,000	f.) 7.0	0
Strategic Objective: IS I Program Description: Provide Adminis Program No. and Title: <u>008</u> <u>Plan</u> 1,585,974 Program Type: Mandate Countywide Priority: 1 F Strategic Objective: C1 I Program Description: Provide	Internal Support s for the managestrative Officer aning 0 ed Flexible Manda Develop and su es for the Depart	gerial and ac -, Personnel. -1,045,974 ted Countyv astain livable rtment's dive	dministrative inte , Information Tec 540,000 vide/Municipal c e and attractive n	rnal services hnology, Sat 0 r Financial O eighborhoods outreach/edu	of the Direct ety, and Ac 0 bligations and commu	540,000	f0	(0
Strategic Objective: IS I Program Description: Provide Adminis Program No. and Title: <u>008</u> <u>Plan</u> 1,585,974 Program Type: Mandate Countywide Priority: 1 F Strategic Objective: C1 I Program Description: Provide	Internal Support s for the managestrative Officer ming 0 ed Flexible Manda Develop and su es for the Depart ns, and staff to	gerial and ac -, Personnel. -1,045,974 ted Countyv astain livable rtment's dive	dministrative inte , Information Tec 540,000 wide/Municipal c e and attractive n ersion and public	rnal services hnology, Sat 0 r Financial O eighborhoods outreach/edu	of the Direct ety, and Ac 0 bligations and commu	540,000	f0	(0
Strategic Objective: IS I Program Description: Provide Adminis Program No. and Title: <u>008</u> <u>Plan</u> 1,585,974 Program Type: Mandate Countywide Priority: 1 F Strategic Objective: C1 I Program Description: Provide program	Internal Support s for the managestrative Officer ming 0 ed Flexible Manda Develop and su es for the Depart ns, and staff to	gerial and ac -, Personnel. -1,045,974 ted Countyv astain livable rtment's dive	dministrative inte , Information Tec 540,000 wide/Municipal c e and attractive n ersion and public	rnal services hnology, Sat 0 r Financial O eighborhoods outreach/edu	of the Direct ety, and Ac 0 bligations and commu	540,000	f0	(andated	0
Strategic Objective: IS I Program Description: Provide Adminis Program No. and Title: <u>008</u> <u>Plan</u> 1,585,974 Program Type: Mandate Countywide Priority: 1 F Strategic Objective: C1 I Program Description: Provide program	Internal Support aning o d Clexible Manda Develop and su as for the Depar ns, and staff to inteering 0	gerial and ac -, Personnel. -1,045,974 ted Countyv istain livable rtment's dive the Sacrame	dministrative inte , Information Tec 540,000 wide/Municipal c e and attractive n ersion and public ento Solid Waste	rnal services chnology, Saf 0 r Financial O eighborhoods outreach/edu Authority.	of the Direct ety, and Ac 0 bligations and communicational pro-	540,000 states	f. ompliance wi	th State ma	andated	
Strategic Objective: IS I Program Description: Provide Adminis Program No. and Title: <u>008</u> <u>Plan</u> 1,585,974 Program Type: Mandate Countywide Priority: 1 F Strategic Objective: C1 I Program Description: Provide program Program No. and Title: <u>009</u> <u>Eng</u> 7,076,851 Program Type: Mandate	Internal Support as for the managestrative Officer ming 0 ed Flexible Manda Develop and su as for the Depart ns, and staff to inteering 0 ed	gerial and ac -, Personnel. -1,045,974 ted Countyv istain livable rtment's dive the Sacrame -7,076,851	dministrative inte , Information Tec 540,000 wide/Municipal of e and attractive n ersion and public ento Solid Waste	rnal services chnology, Saf 0 r Financial O eighborhoods outreach/edu Authority. 0	of the Direct ety, and Ac 0 bligations and commu cational pro	540,000 states	f. ompliance wi	th State ma	andated	
Strategic Objective: IS I Program Description: Provide Adminis Program No. and Title: <u>008 Plan</u> 1,585,974 Program Type: Mandate Countywide Priority: 1 F Strategic Objective: C1 I Program Description: Provide program Program No. and Title: <u>009 Eng</u> 7,076,851	Internal Support s for the managestrative Officer ming 0 ed Flexible Manda Develop and su es for the Depart ns, and staff to inteering 0 ed Flexible Manda	erial and ac -1,045,974 ted Countyv istain livable rtment's dive the Sacrame -7,076,851 ted Countyv	dministrative inte , Information Tec 540,000 wide/Municipal of e and attractive n ersion and public ento Solid Waste 0 vide/Municipal of	rnal services chnology, Sat 0 r Financial O eighborhoods outreach/edu Authority. 0 r Financial O	of the Direct ety, and Ac 0 bligations and commu cational pro 0 bligations	540,000 unities ograms and co	f. ompliance wi	th State ma	andated	

	<u>Reimbur</u> Realignment/ Prop 172	<u>sements</u> Other	Net Appropriations	Federal	State	Fees/ Other	Fund Balance	Net I Cost	Positions	Vehicle
Program No. and Title: <u>010 Spec</u> 2,513,039 Program Type: Mandate	0	<i>ices</i> -1,916,222	596,817	0	129,317	467,500	0	0	9.0	1
Countywide Priority: 1 F Strategic Objective: PS2 F	lexible Mandat	•	*		-	asters				
Program Description: Provide	s for Business I	Developmen	nt, Contract Adm	inistration an	d the Specia	l Waste Serv	vices at Kiefer	and NAR	S.	
FUNDED 134,721,780	0	-38,435,619	96,286,161	0	146,317	85,195,821	10,944,023	0	261.0	23
GROWTH REQUEST R	ECOMME	NDED (A	APPROVED	IN JUNE)						
Program No. and Title: <u>001</u> <u>Coll</u> 140,141	<u>ections South</u> 0	0	140,141	0	0	140,141	0	0	2.0	0
Program Type: Mandate Countywide Priority: 1 F	d lexible Mandat	ed Countyv	vide/Municipal c	r Financial O		110,111	Ŭ	Ū	210	Ū
Strategic Objective: HS3 F Program Description: Add 2.0	-	-			contaminatio	on in single-s	stream recyclin	g (SSR).		
Program No. and Title: <u>003</u> <u>Coll</u> 140,141	<u>ections North</u> 0	0	140,141	0	0	140,141	0	0	2.0	C
Program Type: Mandate		ed Country	vide/Municipal o	r Financial O	bligations					
Countywide Priority: 1 F Strategic Objective: HS3 F			-		-					
Countywide Priority: 1 F	Keep the comm	unity free fr	rom communicat	le disease	-	on in single-s	stream recyclin	g (SSR).		
Countywide Priority: 1 F Strategic Objective: HS3 F Program Description: Add 2.0	Keep the comm	unity free fr	rom communication assist with the	le disease	-	on in single-s	stream recyclin	g (SSR). 0	0.0	0
Countywide Priority: 1 F Strategic Objective: HS3 F Program Description: Add 2.0 Program No. and Title: <u>007 Find</u> 129,192 Program Type: Discretic Countywide Priority: 1 F	Keep the community FTE Sanitation International Action International Action Operation International Action International Actional Action International Actional Actional International Actional Actional International Actional Actional International Actional Actional International Actional Actional International Actional Actional Actional International Actional Actional Actional International Actional Actional Actional International Actional Actional Actional Actional Actional International Actional Actional Actional Actional International Actional Actional Actional Actional Actional International Actional Actional Actional Actional Actional Actional International Actional Actional Actional Actional Actional Actional Actional International Actional Action	unity free fr n Workers t iness Servia 0 ed Countyv	com communication assist with the co	le disease reduction of c	contaminatio 0				0.0	0
Countywide Priority: 1 F Strategic Objective: HS3 F Program Description: Add 2.0 Program No. and Title: <u>007</u> <u>Find</u> 129,192 Program Type: Discretic	Keep the communication FTE Sanitation uncial and Busin 0 onary lexible Mandat nternal Support	iness Service 0 eed Countyv	com communication to assist with the ces 129,192 vide/Municipal of	le disease reduction of c 0 r Financial O	contaminatio 0 bligations	0			0.0	0
Countywide Priority: 1 F Strategic Objective: HS3 F Program Description: Add 2.0 Program No. and Title: <u>007</u> <u>Find</u> 129,192 Program Type: Discretic Countywide Priority: 1 F Strategic Objective: IS I	Keep the community of FTE Sanitation Incial and Busic 0 onary Clexible Mandat nternal Support g for Sr. Contract	unity free fr n Workers t iness Servic 0 ed Countyv t ct Services	com communication to assist with the 129,192 wide/Municipal of Officer in the De	le disease reduction of c 0 r Financial O epartment of C	contaminatio 0 bligations	0			0.0	C

0 -38,435,619

96,830,835

135,266,454

0 265.0 23

		Reimburseme lignment/ rop 172 O		Net Appropriations	Federal	State	Fees/ Other	Fund Balance	Net Cost	Positions	Vehic
ROWTH REQU	JEST REC	OMMEND	ED (Al	PPROVED	IN SEPTE	MBER)					
rogram No. and Title:	<u>007</u> <u>Financia</u>	l and Busines	s Service	<u>'s</u>							
	135,200	0	0	135,200	0	0	0	135,200		0 0.	0 (
Program Type:	Mandated										
Countywide Priority Strategic Objective:			Countyw	ide/Municipal o	r Financial O	bligations					
Program Description	Funding for move to a ne		Analyst i	n the Departme	nt of Technol	ogy for speci	ial projects a	nd to help wit	th the De	epartmen	t
GROWTH REQ	UEST REC	OMMEND	ED (AF	PROVED I	N SEPTEM	IBER)					

0

146,317 85,476,103

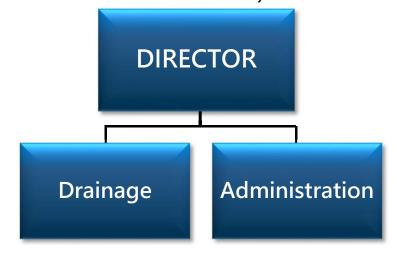
11,208,415

OPERATIONS AND CAPITAL OUTLAY (2250000):

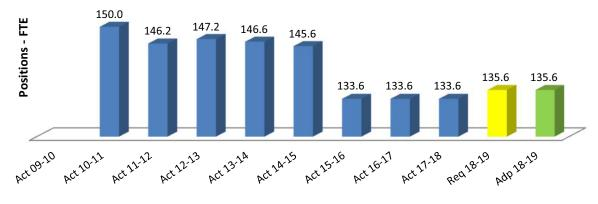
2018-19 PROGRAM INFORMATION

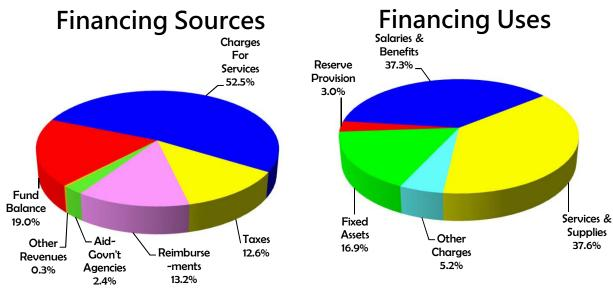
BU:	2250000	Solid Waste	Enterprise-Cap	ital Outlay	7					
	<u>Appropriations</u>	Realignment/	<u>tts</u> Net Appropriations her	Federal	State	Fees/ Other	Fund Balance	Net Cost	Positions	Vehic
UNDI	ED									
Program	No. and Title: <u>011</u> <u>Cap</u>	<u>pital Outlay Fund</u>								
	24,333,880	0 -15,00	9,333,880	0	0	125,000	9,208,880	(0.0	0
1	Program Type: Mandat	ed								
	tywide Priority: 1 1 egic Objective: HS3		•		bligations					
Progra	am Description: Activit	y in this fund reflects	all the actions surrou	nding the capit	al asset activ	vity for the c	lepartment.			
FUN	DED									
	24,333,880	0 -15,00	9,333,880	0	0	125,000	9,208,880	(0.0	0
Program	<i>No. and Title: <u>011</u> <u>Cap</u> 0</i>	pital Outlay Fund 0	0 0	0	0	0	0	(0.0	0
1	Program Type: Mandat	ed								
	tywide Priority: 1 egic Objective: HS3				bligations					
Progra	and Bu bulky v Reques residen	nent includes 1 knucl Ilky Waste Collection waste at no additiona sts for service have in tts. Residents have b	unt of \$800,000 to fun kle boom, 1 claw load h Program. DWMR all l charge. Additional a hcreased significantly een denied this service which is estimated to	er, and 1 rear le ows customers ppointments an which has affect e in the past. P	bader in the to schedule re \$25 each teted the Dep positions to c	Appointment one appoint for piles not artment's cap operate equip	It Based Neigh tment per year to exceed 5 cu pacity and abil	borhood for collect bic yards ity to serv	Clean Uj etion of (5'x4'x4 vice all	').
GRO	WTH REQUEST	RECOMMENDE	ED (APPROVED]	IN SEPTEM	(BER)					
	0	0	0 0	0	0	0	0	(0.0	0
1										
GRA	ND TOTAL FUN	DED								
	24,333,880	0 -15,00	9,333,880	0	0	125,000	9,208,880	(0.0	0

DEPARTMENTAL STRUCTURE MICHAEL L. PETERSON, DIRECTOR



Staffing Trend





	Summar	у			
Classification	2016-17 Actual	2017-18 Actual	2017-18 Adopted	2018-19 Recommend	2018-19 Adopted by the Board of Supervisors
1	2	3	4	5	6
Total Requirements	33,860,335	30,706,613	47,583,826	39,599,263	39,599,263
Total Financing	41,075,414	39,370,715	47,583,826	39,599,263	39,599,263
Net Cost	(7,215,079)	(8,664,102)	-	-	
Positions	133.6	133.6	134.6	135.6	135.6

PROGRAM DESCRIPTION:

The Department of Water Resources:

- Manages, staffs and operates the Stormwater Utility Program (SWU). The Stormwater Utility Program was formed July 1, 1995, for the purpose of minimizing flood damage to private and public properties in the urban and urbanizing areas of the unincorporated portion of Sacramento County. The program is funded with Stormwater Utility fees, ad valorem tax proceeds, interest income, and various other revenues. Functions performed by the SWU include:
 - Managing flood preparedness activities including planning, public information, and sandbag storage and distribution.
 - Designing and monitoring the construction of major and minor remedial flood control and drainage facility improvements that benefit the SWU.
 - Maintaining and operating storm drainage and flood control facilities, including channels, ditches, pipelines, basins, pump stations, and levee systems.
 - Conducting engineering studies to develop long range strategies and plans to limit potential loss of life and property damage due to flooding.
 - Managing the urban stormwater quality program to evaluate the impacts of existing stormwater runoff on receiving waters and to reduce the pollutants in urban stormwater runoff in the Sacramento County area to the maximum extent practicable in compliance with the State National Pollution Discharge Elimination System (NPDES) permit issued to the County.
- Provides personnel to manage, operate, and staff the Sacramento County Water Agency (SCWA). The SCWA is charged with providing water service, both retail and wholesale, to customers spanning a 120+ square mile area. In addition, the SCWA is responsible for planning, designing, constructing and operating water supply and drainage facilities and is responsible for the creation and implementation of comprehensive long-range plans for water supply development and management. The SCWA program budgets include:
 - SCWA Zone 13 Water/Drainage Planning and Studies
 - SCWA Zone 11 Drainage Infrastructure
 - SCWA Zone 40, 41 and 50 Water Supply Enterprise Fund.

MISSION:

To provide storm drainage, flood control, flood preparation and stormwater quality management services in the urban and urbanizing areas of the unincorporated portion of Sacramento County, as well as to provide personnel to manage and operate the SCWA.

GOALS:

- Clean drainage channels, pipes, and basins, and maintain pumping stations, to allow for maximum flow of stormwater.
- Design and construct improvements to drainage infrastructure.
- Meet the requirements of the NPDES permit.
- Implement best management practices.
- Provide a high level of flood preparedness to the residents of the unincorporated area of Sacramento County.

SIGNIFICANT DEVELOPMENTS DURING FY 2017-18:

- Work related to the Hazard Mitigation Grant is expected to begin during current fiscal year and reimbursements will be requested on a quarterly basis following payouts to residents for home elevations. The majority of grant revenues and expenses associated with the grant are now expected to occur in Fiscal Year 2018-19 through Fiscal Year 2020-21.
- Completed the following storm water improvement projects Elder Creek Phase 4 Improvement, Kenneth Avenue/Vernon Way Storm Drain Improvement, and Mather Dam Improvement.
- Multiple capital projects were pushed out to future years Kings Way/Verna Way, North Mayhew Storm Drain Pump Station Rehab, Franklin-Morrison Storm Drain Pump Station Rehab, Chicken Ranch Slough Channel Lining Rehab, Silver Legends Storm Drain Improvement Project, and North Lindale Storm Pump Station Rehab.

FY 2018-19 APPROVED RECOMMENDED BUDGET

SIGNIFICANT CHANGES FOR FY 2018-19:

- Staff will work on the following storm water improvement projects: Channel Lining Rehabilitation

 Chicken Ranch Slough, D06 North Mayhew Storm Drain Pump Station Rehabilitation, D24 North Lindale Storm Drain Pump Station Rehabilitation, D45 Franklin-Morrison Storm Drain Pump Station Rehabilitation, Foster Way Storm Drain Improvement, I Street/32nd Street Storm Drain Improvement, Kings Way/Verna Way Storm Drain Improvement, and Silver Legends Storm Drain Improvement.
- Complete the following storm water improvement projects D01 Hagginbottom Storm Drain Pump Station Rehabilitation, Gerber Creek - Phase 3 Improvement, and Miramar Road/Kent Drive Storm Drain Improvement.

RECOMMENDED GROWTH FOR FY 2018-19:

- On-going recommended growth request includes:
 - Appropriations of \$554,840 (includes one-time cost \$252,000) partially offset by revenue of \$388,654
 - 2.0 FTE

- On-going recommended growth request includes (cont.):
 - Two Light Vehicles and three Heavy Equipment.
- Details are included in the Program Information Growth Request Recommended section of this budget unit.

STAFFING LEVEL CHANGES FOR FY 2018-19:

• The following positions changes were made by various Salary Resolution Amendments during Fiscal Year 2017-18:

Stormwater Utility Worker	2.0	
Supervising Engineering Technician	1.0	
Senior Accountant	1.0	
Accountant	1.0	
Maintenance Worker	2.0	
Principal Engineering Technician	1.0	
Stormwater Utility Supervisor	<u>-1.0</u>	
	Total -1.0	

• The following position changes are included as part of Fiscal Year 2018-19 Recommended June Budget:

Associate Civil Engineer		1.0
Assistant Civil Engineer I/II		<u>1.0</u>
	Total	2.0

FUND BALANCE FOR FY 2018-19:

Available fund balance is \$5,866,686 due to postponement of capital projects and salary savings from vacancies.

BUDGET RESERVE BALANCES FOR FY 2018-19:

Water Resources - \$14,074,322

This reserve was established to finance capital improvements of new and existing drainage facilities; construction of new drainage systems, drainage channels and detention basins; and repair, replacement, and construction of pump stations. Reserve reflects a total decrease of \$1,343,113 from the Fiscal Year 2017-18 Adopted Budget. The decrease is due to increase in various services and supplies accounts, and worker's compensation insurance costs. The decrease in reserve balance includes net reduction of \$166,186 for growth requests.

CAPITAL IMPROVEMENT PLAN (CIP) OPERATING IMPACT FOR FY 2018-19:

For more detailed information regarding Fiscal Year 2018-19 capital projects, equipment and operating impacts by project, please refer to the Fiscal Year 2018-19 Capital Improvement Plan.

BOARD OF SUPERVISOR CHANGES MADE DURING THE RECOMMENDED BUDGET HEARINGS:

Appropriations have increased \$97,200 for contract services, to be awarded through a Request for Proposal process, to provide stormwater education services to public schools in unincorporated areas of the County.

FY 2018-19 BUDGET RECOMMENDED FOR ADOPTION

s mmended For pted Budget 2018-19 8,664,110 \$ 22,260 5,751,835 110,397 1,088,019	Variance 2,797,424 (1,320,853)
8,664,110 \$ 22,260 5,751,835 110,397 1,088,019	2,797,424
22,260 5,751,835 110,397 1,088,019	, ,
5,751,835 110,397 1,088,019	(1,320,853
110,397 1,088,019	
1,088,019	
~~~~~	
23,932,642	
30,000	
39,599,263 \$	1,476,571
1,373,347 \$	1,373,347
17,029,324	
13,409,732	10,224
2,467,910	93,000
7,562,150	(979,200)
134,000	
7,696,150	(979,200)
(2,377,200) \$	979,200
39,599,263 \$	1,476,571
39,599,263 \$	-
¢	-
	39,599,263 \$

#### DESCRIPTION OF CHANGES FROM APPROVED RECOMMENDED BUDGET:

- <u>Rebudget/Reserve/Fund Balance Changes</u>
  - Reserve release has decreased \$1,320,853 due to higher than anticipated fund balance.
  - Reserve provision has increased \$1,373,347 due to higher than anticipated fund balance.
  - Fund Balance has increased \$2,797,424 due to:
    - Delay in capital projects and being rebudgeted in FY2018-19 (e.g. Kings Way/ Verna Way, Miramar Road/Kent Drive, North Mayhew Stormdrain Pump Station Rehab, Franklin-Morrison Stormdrain Pump Station Rehab, Foster Way, Chicken Ranch Slough Channel Linning Project).
    - Delay in Reasonable Assurance Analysis and pushed to Fiscal Year 2018-19.
    - Salary savings and less than anticipated costs in various services and supplies accounts.
- Additional Recommended Growth
  - On-going growth request of \$10,224 is for the general services light fleet annual charge for upgrading two existing vehicles offset by an increase in fund balance.
  - One-time growth request of \$93,000 is for the acquisition costs of upgrading two existing light vehicles offset by an increase in fund balance.
  - Growth details are included in the Program Information Growth Requests Recommended for September section of this budget unit.

#### STAFFING LEVEL CHANGES FROM APPROVED RECOMMENDED BUDGET:

Water Agency Enterprise Budget Unit 3050000 contained several position changes that are reflected in the Summary of Positions for Water Resources, as it contains all position information for both Budget Units.

#### **REVISED RESERVE BALANCES FOR FY 2018-19:**

Water Resources — \$16,768,522

#### SCHEDULE:

State Controller ScheduleCounty Budget ActJanuary 2010Financ		ecial District	<b>of Sacramento</b> s and Other Ager Uses by Budget U Year 2018-19				Sched	ule 15
				322A - STOR		220001 - Water NATER UTILITY		
Detail by Revenue Category and Expenditure Object		2016-17 Actual	2017-18 Actual	2017-18 Adopted	R	2018-19 ecommended	Adop the B	8-19 ted by oard of rvisors
1		2	3	4		5		6
Fund Balance	\$	5,619,002	\$ 7,215,087 \$	\$ 7,215,087	\$	8,664,110	\$	3,664,110
Reserve Release		1,970,917	-	-		22,260		22,260
Taxes		5,654,974	6,096,122	5,636,545		5,751,835	4	5,751,83
Fines, Forfeitures & Penalties		-	897	-		-		
Revenue from Use Of Money & Prope	erty	151,931	195,347	20,742		110,397		110,39
Intergovernmental Revenues		2,655,109	2,710,398	9,961,174		1,088,019		1,088,019
Charges for Services		23,706,525	23,017,197	24,286,199		23,932,642	2	3,932,642
Miscellaneous Revenues		1,294,634	135,667	464,079		30,000		30,000
Other Financing Sources		22,322	-	-		-		
Total Revenue	\$	41,075,414	\$ 39,370,715 \$	\$ 47,583,826	\$	39,599,263	\$3	9,599,26
Reserve Provision	\$	275,716	\$ 2,106,898 \$	\$ 2,106,898	\$	1,373,347	\$	1,373,347
Salaries & Benefits		14,180,556	13,940,461	16,251,578		17,029,324	1	7,029,324
Services & Supplies		13,354,291	13,443,524	15,823,596		13,409,732	1	3,409,732
Other Charges		1,609,341	785,596	9,282,068		2,467,910	:	2,467,91
Capital Assets								
Improvements		6,426,893	3,991,373	8,406,235		7,562,150		7,562,15
Equipment		175,738	42,064	318,000		134,000		134,00
Total Capital Assets		6,602,631	4,033,437	 8,724,235		7,696,150		7,696,15
Interfund Reimb	\$	(2,150,000)	\$ (3,603,303) \$	\$ (4,604,549)	\$	(2,377,200)	\$ (2	,377,200
Intrafund Charges		7,546,761	7,680,791	2,719,819		2,776,921	:	2,776,92 ⁻
Intrafund Reimb		(7,558,961)	(7,680,791)	(2,719,819)		(2,776,921)	(2	,776,921
Total Financing Uses	\$	33,860,335	\$ 30,706,613 \$	\$ 47,583,826	\$	39,599,263	\$3	9,599,26
Total Expenditures/Appropriations	\$	33,860,335	\$ 30,706,613 \$	\$ 47,583,826	\$	39,599,263	\$ 3	9,599,26
Net Cost	\$	(7,215,079)	\$ (8,664,102) \$	\$ -	\$	-	\$	
Positions		133.6	133.6	134.6		135.6		135.

FUNDE	Appropriations	<u>Reimbur</u> Realignment/ Prop 172	r <u>sements</u> Other	Net Appropriations	Federal	State	Fees/	Fund	Net	Positions	Vehicle
	מי						Other	Balance	Cost		
Duccuant	JU .										
r rogram 1	No. and Title: <u>001</u> <u>Storr</u>	nwater Utility	- Unincor	oorated Area							
	38,094,664	0	-2,280,000	35,814,664	1,013,353	0	26,384,351	8,416,960		0 109.0	6 37
Pr	rogram Type: Mandated	ł									
Strateg	<i>ywide Priority:</i> 1 F gic Objective: PS2 K <i>m Description:</i> Provides boundar	teep the comm	unity safe f	rom environmen	tal hazards an	d natural di		ment services	within t	he distric	t
Program N	No. and Title: <u>002</u> <u>Wate</u> 5,903,456	e <b>r Resources</b> A	l <i>dministrat</i> -2,776,921	<i>ion</i> 3,126,535	0	0	3,126,535	0		0 24.0	0 6
Pr	rogram Type: Mandated	1									
	ywide Priority: 1 F gic Objective: PS2 K		5	1		0	sasters				
Program	<i>m Description:</i> Provides Supply I		11	the entire Depa lies, Water Supp				s Drainage Inf	rastruct	ure, Wate	er
EUNIC	DED										

### 2018-19 PROGRAM INFORMATION

												_	_
Ann	ropriations	Daim	bursements		Net	Federal	State	Fees/	Fund	Net	Posit	tions V	hi
App	<u>ropriations</u>	Realignmen Prop 172		А	ppropriations	Feueral	State	Other	Balance	Cost	1 0510	iioiis v	em
ROWTH REQU	UEST RI	ECOMM	ENDED	) (AP	PROVED	IN JUNE)							
ogram No. and Title:	001 Storn	nwater Util	ity - Uninc	<u>corpor</u>	ated Area								
	245,340		)	0	245,340	0	0	388,654	-143,314		0	2.0	
Program Type:	Mandated	1											
Countywide Priority Strategic Objective:				•	-		-	asters					
Program Description				o Zone	es 11A, 11B, &							will	
		ed by Zone	es 11A, 11I	3, & 1	1C.								
ogram No. and Title:	reimburs	ed by Zone	· ·			0	0	0	309,500		0	0.0	
ogram No. and Title: Program Type:	reimburs	ed by Zone	ity - Uninc	corpor	ated Area	0	0	0	309,500		0	0.0	
rogram No. and Title: Program Type: Countywide Priority Strategic Objective:	reimburs <u>001</u> <u>Storm</u> 309,500 Mandated : 1 Fl	eed by Zond nwater Util 1 exible Mar	ity - Uninc	o o ntywid	ated Area 309,500 de/Municipal o	r Financial O	bligations		309,500		0	0.0	
Program Type: Countywide Priority	reimburs <u>001 Storn</u> 309,500 Mandatec : 1 Fl PS2 K	nwater Util nwater Util exible Mar eep the cor	ity - Uninc	0 0 ntywid	ated Area 309,500 de/Municipal o n environment	r Financial O al hazards and	bligations d natural dis	asters	,	Utility T			
Program Type: Countywide Priority Strategic Objective: Program Description	reimburs           001         Storn           309,500         Mandated           ::         1            PS2          K           ::         Growth r	and by Zond anwater Util exible Mar eep the cor request is fo	ity - Uninco dated Cour nmunity sa or 2 light vo	o o ntywic fe fron ehicles	ated Area 309,500 de/Municipal o n environment s (Class 142) a	or Financial O al hazards and nd 3 heavy re	bligations d natural dis	asters	,	Utility T			
Program Type: Countywide Priority Strategic Objective:	reimburs           001         Storn           309,500         Mandated           ::         1            PS2          K           ::         Growth r	ed by Zond nwater Util exible Mar eep the cor request is fo ECOMM	ity - Uninco dated Cour nmunity sa or 2 light vo	o o ntywic fe fron ehicles	ated Area 309,500 de/Municipal o n environment s (Class 142) a	or Financial O al hazards and nd 3 heavy re	bligations d natural dis	asters	,	Utility T			
Program Type: Countywide Priority Strategic Objective: Program Description	OO1         Storn           309,500         Mandated           × 1          Fl           PS2          K           Corowth          K	ed by Zond nwater Util exible Mar eep the cor request is fo ECOMM	dated Coun nmunity sa or 2 light vo	o o ntywid fe fror ehicles	ated Area 309,500 de/Municipal o n environment s (Class 142) a PROVED II	or Financial O al hazards and nd 3 heavy re N JUNE)	bligations d natural dis quests (2 Po	asters rta-Potty trai	lers and one l	Utility T	railer	).	
Program Type: Countywide Priority Strategic Objective: Program Description GROWTH REQ	verimburs           001         Storn           309,500         Mandated           * 1          FI           PS2          K           * Growth         *         •           •         Growth         *           •         \$554,840         *	eed by Zond nwater Util exible Mar eep the cor request is for ECOMN	ity - Uninc idated Cour nmunity sa or 2 light vo IENDED	entywic o ntywic fe from ehicles	ated Area 309,500 de/Municipal o n environment s (Class 142) a PROVED IN 554,840	or Financial O al hazards and nd 3 heavy re N JUNE) 0	bligations d natural dis quests (2 Po	asters rta-Potty trai	lers and one l	Utility T	railer	).	
Program Type: Countywide Priority Strategic Objective: Program Description	OO1 Storn         309,500         Mandated         * 1 Fl         PS2 K         * Growth         • OUEST R         554,840         • DURIN         001 Storn	nwater Util nwater Util exible Mar eep the cor request is for ECOMM	ity - Uninc dated Cour nmunity sa or 2 light vo IENDED E BUDG	corport o ntywic fe fror ehicles o (API o ET H corport	ated Area 309,500 de/Municipal o n environment s (Class 142) a PROVED IN 554,840 IEARINGS ated Area	r Financial O al hazards and nd 3 heavy re N JUNE) 0	bligations d natural dis quests (2 Po 0	asters rta-Potty trai 388,654	lers and one l	Utility T	0	2.0	
Program Type: Countywide Priority Strategic Objective: Program Description GROWTH REQ OS APPROVEI	OO1       Storn         309,500       Mandated         309,500       Mandated         * 1        FI         PS2        K         * Growth       *         PUEST R       554,840         D DURIN         001       Storn         97,200	ed by Zond mwater Util exible Mar eep the cor request is for ECOMM	ity - Uninc ity - Uninc dated Cour nmunity sa or 2 light vo ENDED	corport o ntywic fe fror ehicles o (API o ET H corport	ated Area 309,500 de/Municipal o n environment s (Class 142) a PROVED IN 554,840	or Financial O al hazards and nd 3 heavy re N JUNE) 0	bligations d natural dis quests (2 Po	asters rta-Potty trai	lers and one l	Utility T	railer	).	

**Program Description:** The Board of Supervisors approved a transfer from the General Fund in order to secure funding for a request for proposal to provide water and other environmental related education to children.

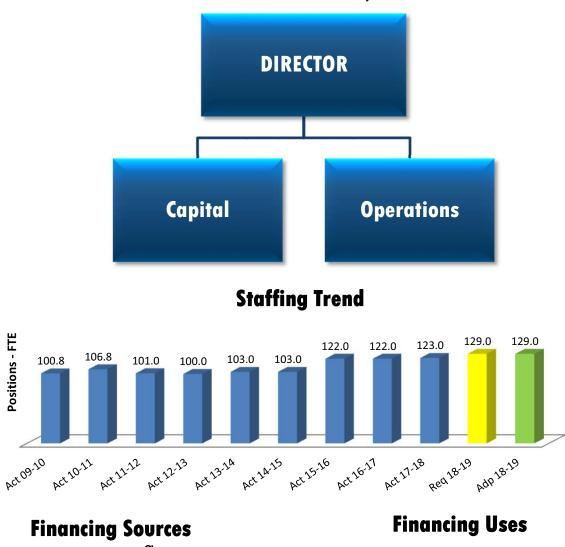
BOS APPR	OVED DURING	JUNE I	BUDGET H	EARINGS							
	97,200	0	-97,200	0	0	0	0	0	0	0.0	0

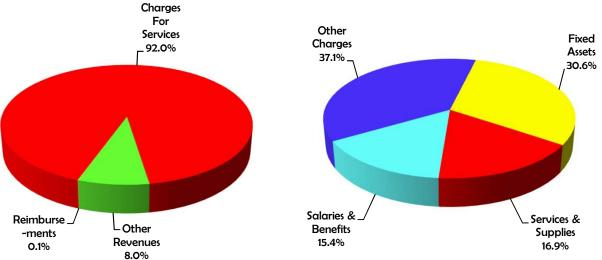
	OURC	ES								322	200	00
	_											
Арр	ropriations	<u>Reir</u> Realignmer Prop 172		Net Appropr		State	Fees/ Other	Fund Balance	Net Cost	Positio	ns Ve	hicle
ROWTH REQU	UEST R	ECOMN	IENDED	(APPRO	OVED IN SEPT	EMBER)						
rogram No. and Title:				·								
Program Type:	103,224 Mandate		0	0 103,	,224 0	0	0	103,224		0	0.0	0
Countywide Priority	:1 F	lexible Ma		•	nicipal or Financial ironmental hazards a	0	sasters					
Program Description				chicles to be to class 142.		0-624 and 14	0-508 are due	e for replacem	ent. Up	grade 14	40-	
GROWTH REC	UEST R	RECOMN		(APPRO) 0 103,	VED IN SEPTE	MBER)	0	103,224		0	0.0	0

GRAND TOTAL FUNDED										
44,753,384	0	-5,154,121	39,599,263	1,013,353	0	29,899,540	8,686,370	0	135.6	45

**Positions - FTE** 

# **DEPARTMENTAL STRUCTURE** MICHAEL L. PETERSON, DIRECTOR





	Summar	у			
Classification	2016-17 Actual	2017-18 Actual	2017-18 Adopted	2018-19 Recommend	2018-19 Adopted by the Board of Supervisors
1	2	3	4	5	6
Total Requirements	80,029,682	75,211,064	92,123,317	102,907,484	102,907,484
Total Financing	68,284,381	83,447,321	74,679,258	80,989,772	80,989,772
Net Cost	11,745,301	(8,236,257)	17,444,059	21,917,712	21,917,712
Positions	122.0	123.0	123.0	129.0	129.0

#### **PROGRAM DESCRIPTION:**

- The Sacramento County Water Agency (SCWA) provides a reliable supply of clean, safe water through its various service areas including a conjunctive use program that utilizes a combination of surface water and groundwater sources for more than 180,000 residents located in urbanized areas of central Sacramento County and in portions of the cities of Rancho Cordova and Elk Grove. Activities include planning, developing, operating and maintaining water facilities and infrastructure necessary to treat and deliver water to both retail and wholesale customers.
- Operated as an enterprise fund, the SCWA Water Supply Division is financially self-supporting with expenses paid for by revenue generated from developer fees and water sales to both businesses and individuals.
- Promoting the safe and efficient use of the water system, the SCWA continues to meet increasingly stringent regulatory requirements for drinking water quality and environmental protection in a service area covering a 120+ square mile region.
- The SCWA and County provide staff, administration, and partial funding for the Sacramento Central Groundwater Authority, (a Joint Powers Authority) which is responsible for maintaining the long-term sustainable yield of the Central Sacramento County Groundwater Basin; devising and implementing strategies to safeguard groundwater quality and working collaboratively with other entities in order to promote coordination of water policies and activities throughout the region.

#### MISSION:

- To provide funding and oversight for the construction of major new water supply facilities in Zone 40 (including portions of the Cities of Elk Grove and Rancho Cordova and unincorporated Sacramento County) by designing and constructing quality water facilities for the purpose of delivering a safe and reliable water supply to the community. To ensure the safety of that water supply through periodic testing for established quality and flow requirements.
- To provide water connections in eight separate service areas with a reliable supply of high quality potable water at the lowest possible price. Finance and manage the SCWA operations and maintenance of the existing system by developing, reviewing, and administering the water service charges necessary for the continuing operation of the Agency.
- To provide funding to purchase increments of capacity in the City of Sacramento's water system to serve Zone 50 (Metro Air Park (MAP) Special Planning Area).
- To achieve sustainable groundwater management within Sacramento County.

#### GOALS:

- Provide funding and oversight for the construction of major water supply facilities, and to ensure urban development is consistent with approved Water Supply Master Plans, the County General Plan and the County water system improvement standards.
- Maintain sufficient infrastructure including wells, treatment facilities, transmission facilities and distribution facilities to meet water quality and delivery needs.
- Meet or exceed the Water Forum Goals and Water Supply Master Plan goals for efficient water use.
- To create a water supply program to meet Zone 50's urban water demand through build out.
- Continue participation in and development of groundwater sustainability programs throughout Sacramento County.

#### SIGNIFICANT DEVELOPMENTS DURING FY 2017-18:

- Added 409 (as of January 31, 2018) new meter billed water customers, resulting in approximately 94.4 percent of current customers having metered billing.
- Groundwater Sustainability Agencies' applications were filed on behalf of the County of Sacramento and the Sacramento Central Groundwater Authority.
- Completed a Strategic Business Plan for Water Supply.
- Received direction from the Board to explore a short-term water transfer for 2018.
- Completed the Water Supply Assessment for Mather South.
- Completed the Water Recycle Feasibility Study and approval of water recycle policy from the Board.
- Completed Hood Storage Tank, Well, and Water Treatment Plant Phase 1 and Rhone River Well Site water supply improvement projects.
- Sacramento County Groundwater Authority (SCGA) received tentative approval for a Proposition 1 grant for \$970,693 to help fund the development of a Groundwater Sustainability Plan (GSP) in the South American Subbasin (grant to be awarded should the Alternative Submittal be denied).
- Completion of Phase I and II of a rate study analysis for SCGA.
- A working group was developed with American River Contractors; City of Roseville, Placer County Water Agency, and Sacramento Municipal Utility District (SMUD) to negotiate a 40-year Surface Water Contract with the United States Bureau of Reclamation (USBR) (Long Term Surface Water Contract)
- Request for Proposal (RFP) was sent out for an Environmental Consultant for the USBR Long Term Surface Water Contract
- Preliminary approval of a \$90k Proposition 1 grant for Franklin Booster plumbing modification for regional water sharing.

### FY 2018-19 APPROVED RECOMMENDED BUDGET

#### SIGNIFICANT CHANGES FOR FY 2018-19:

- Implement the groundwater management program as required by the Sustainable Groundwater Management Act of 2014 (SGMA). Begin implementation of additional requirements as set forth in SGMA within the South American Sub-basin. Initiate Phase III of a rate study analysis for the Groundwater Authority.
- Work with the City of Elk Grove on the New Growth Area Construct Transmission Main Projects.
- Work with developer to acquire two Sterling Meadows well sites.
- Purchase land for the North Service Area (NSA) Phase 2 Terminal Tank & Booster Pumps.
- Purchase land for the Cordova Hills Tank.
- Deploy field devices for Maximo and (Geographic Information Services) GIS.
- Water storage tank mixer pump improvement project to be completed this year. When completed, every storage tank owned by Water Resources will have a mixer pump installed in them, improving the water quality.
- Continue to participate in the development and implementation of the Governor's Executive Order making Conservation a California Way of Life.

# FY 2018-19 BUDGET RECOMMENDED FOR ADOPTION

State Controller Schedules		County of Sacramento		Schedule 11
County Budget Act		Operation of Enterprise Fund		
January 2010 A	DJUSTMENT TO A	DOPTED PROPOSED 2018-19 BUI		Fund Title: Water Agency Enterprise Fund (320) Service Activity: Water Supply Operations / Capital Outlay
Operating Detail		Approved Recommended Budget 2018-19	Recommended For Adopted Budget 2018-19	Variance
1		2	3	4
Operating Revenues				
Licenses, Permits and Franchises	:	\$ 22,850,000		\$ -
Forfeitures and Penalties		5,878	5,878	-
Revenue From Use of Money and Property				•
Charges for Services		54,087,189	54,869,189	782,000
Intergovernmental Revenue (Operating)				-
Miscellaneous Sales		1,380,925	1,380,925	
Total Operating Revenues	:	\$ 78,323,992	\$ 79,105,992	\$ 782,000
Operating Expenses	_			
Salaries and Employee Benefits		\$ 17,632,361	\$ 18,218,617	\$ 586,256
Services and Supplies		¢ 17,523,871	17,741,693	φ <u>360,230</u> 217,822
Other Charges		3,603,706	3,827,172	223,466
Depreciation & Amortization		19,352,412	19,352,412	-
Capitalized Labor Costs		(3,154,812)	(3,154,812)	
Total Operating Expenses		\$ 54,957,538		\$ 1,027,544
· · ···· · · · · · · · · · · · · · · ·			*	· · · · · · · · · · · · · · · · · · ·
Operating Income (Loss)		\$ 23,366,454	\$ 23,120,910	\$ (245,544)
Ion-Operating Revenues (Expenses)	_			
Interest/Investment Income and/or Gain		\$ 1,767,552	\$ 1,883,780	\$ 116,228
Interest/Investment (Expense) and/or (Loss)		\$ 1,767,552 (14,219,000)	\$ 1,003,700 (15,439,000)	¢ (1,220,000)
Gain or Loss on Sale of Capital Assets		(14,219,000)	(13,439,000)	(1,220,000)
Total Non-Operating Revenues (Expenses)	:	\$ (12,451,448)	\$ (13,555,220)	\$ (1,103,772)
Income Before Capital Contributions and Transfers	1	\$ 10,915,006	\$ 9,565,690	\$ (1,349,316)
Cap Contributions - Grant, Intergovernmental Rev, extraordinary ite	ems, etc.	\$		\$-
Transfers-In/(Out)				
			¢	
Change in Net Assets	:	\$ 10,915,006		
Net Assets - Beginning Balance	:		545,501,178	\$ 11,307,983
Net Assets - Beginning Balance Equity and Other Account Adjustments		\$ 10,915,006 534,193,195 -	545,501,178	\$ 11,307,983 \$ -
Net Assets - Beginning Balance		\$ 10,915,006	545,501,178	\$ 11,307,983 \$ -
Net Assets - Beginning Balance Equity and Other Account Adjustments	Revenues Tie To	\$ 10,915,006 534,193,195 -	545,501,178	\$ 11,307,983 \$ -
Net Assets - Beginning Balance Equity and Other Account Adjustments		\$ 10,915,006 534,193,195 -	545,501,178	\$ 11,307,983 \$ -
Net Assets - Beginning Balance Equity and Other Account Adjustments Net Assets - Ending Balance Positions	Revenues Tie To	\$ 10,915,006 534,193,195 -	545,501,178 - \$ 555,066,868	\$ 11,307,983 \$ - \$ 9,958,667
Net Assets - Beginning Balance Equity and Other Account Adjustments Net Assets - Ending Balance Positions Memo Only:	Revenues Tie To Expenses Tie To	\$ 10,915,006 534,193,195 - \$ 545,108,201 123.0	\$45,501,178 - \$ 555,066,868 \$ 129.0	\$ 11,307,983 \$ - \$ 9,958,667 \$ 6
Net Assets - Beginning Balance Equity and Other Account Adjustments Net Assets - Ending Balance Positions Memo Only: Land	Revenues Tie To Expenses Tie To	\$ 10,915,006 534,193,195 - \$ 545,108,201 123.0 \$ 2,768,035	\$45,501,178 - \$ 555,066,868 \$ 129.0 976,000	\$ 11,307,983 \$ - \$ 9,958,667 
Net Assets - Beginning Balance Equity and Other Account Adjustments Net Assets - Ending Balance Positions Memo Only: Land Improvements	Revenues Tie To Expenses Tie To	\$ 10,915,006 534,193,195 - \$ 545,108,201 123,0 \$ 2,768,035 27,489,881	\$45,501,178 - \$ 555,066,868 \$ 129,0 976,000 29,999,919	\$ 11,307,983 \$ - \$ 9,958,667 
Net Assets - Beginning Balance Equity and Other Account Adjustments Net Assets - Ending Balance Positions Memo Only: Land Improvements Equipment	Revenues Tie To Expenses Tie To	\$ 10,915,006 534,193,195 - \$ 545,108,201 123.0 \$ 2,768,035 27,489,881 245,825	\$45,501,178 - \$ 555,066,868 \$ 129,0 976,000 29,999,919 507,483	\$ 11,307,983 \$ - \$ 9,958,667 
Net Assets - Beginning Balance Equity and Other Account Adjustments Net Assets - Ending Balance Positions Memo Only: Land Improvements	Revenues Tie To Expenses Tie To	\$ 10,915,006 534,193,195 - \$ 545,108,201 123,0 \$ 2,768,035 27,489,881	\$45,501,178 - \$ 555,066,868 \$ 129,0 976,000 29,999,919 507,483	\$ 11,307,983 \$ - \$ 9,958,667 
Net Assets - Beginning Balance Equity and Other Account Adjustments Net Assets - Ending Balance Positions Memo Only: Land Improvements Equipment Total Capital	Revenues Tie To Expenses Tie To	\$ 10,915,006 534,193,195 - \$ 545,108,201 123.0 \$ 2,768,035 27,489,881 245,825	\$45,501,178 - \$ 555,066,868 \$ 129,0 976,000 29,999,919 507,483	\$ 11,307,983 \$ - \$ 9,958,667 
Net Assets - Beginning Balance Equity and Other Account Adjustments Net Assets - Ending Balance Positions Memo Only: Land Improvements Equipment Total Capital Sources of Working Capital Change in Net Assets	Revenues Tie To Expenses Tie To	\$ 10,915,006 534,193,195 - \$ 545,108,201 123.0 \$ 2,768,035 27,499,881 245,825 \$ 30,503,741 \$ 10,915,006	\$45,501,178 - \$555,066,868 \$129,0 976,000 29,999,919 507,483 \$31,483,402 \$9,565,690	\$ 11,307,983 \$ - \$ \$ 9,958,667 \$ 6 \$ (1,792,035) 2,510,038 261,658 \$ 979,661 \$ (1,349,316)
Net Assets - Beginning Balance Equity and Other Account Adjustments Net Assets - Ending Balance Positions Memo Only: Land Improvements Equipment Total Capital Sources of Working Capital	Revenues Tie To Expenses Tie To	\$ 10,915,006 534,193,195 - \$ 545,108,201 123.0 \$ 2,768,035 27,489,881 245,825 \$ 30,503,741	\$45,501,178 - \$555,066,868 \$129,0 976,000 29,999,919 507,483 \$31,483,402	\$ 11,307,983 \$ - \$ \$ 9,958,667 \$ 6 \$ (1,792,035) 2,510,038 261,658 \$ 979,661 \$ (1,349,316)

Total Sources	\$ 23,442,418 \$	22,093,102 \$	(1,349,316)
Uses of Working Capital			
Fixed Asset Acquisitions	\$ 23,728,657 \$	23,932,485 \$	203,828
Bond / Other Principal Payment	11,194,000	11,194,000	-
Total Uses	\$ 34,922,657 \$	35,126,485 \$	203,828
Increase (Decrease) in Working Capital	\$ (11,480,239) \$	(13,033,383) \$	(1,553,144
Beginning Working Capital	\$ 63,375,495	63,375,495 \$	-
Ending Working Capital	\$ 51,895,256 \$	50,342,112 \$	(1,553,144

#### DESCRIPTION OF CHANGES FROM APPROVED RECOMMENDED BUDGET:

- <u>Rebudget/Reserve/Fund Balance Changes</u>
  - Working Capital Reserves have decreased \$1,553,144 primarily due to the increase of \$1,220,000 in Zone 40 Bond interest expense and other increases and decreases to various costs.
  - \$35,888 increase in Services and Supplies due to rebudgeting conversion costs of a light to heavy vehicle offset by Working Capital Reserves.
  - \$35,000 increase in Other Charges due to rebudgeting conversion costs of a light to heavy vehicle offset by Working Capital Reserves.
- <u>Additional Recommend Growth</u>
  - Recommended on-going growth request include \$1,001,293 in appropriations offset by \$782,000 in revenue from the water service rate increase effective October 1, 2018, and the remainder from Working Capital Reserves.
    - \$586,256 of salaries and employee benefits related to adding 6.0 FTE.
    - \$261,658 of equipment related to 2 heavy vehicles.
    - \$153,379 of Services and Supplies and other charges related to three light vehicles and one light vehicle upgrade.
  - Growth details are included in the Program Information Growth Requests Recommended for September section of this budget unit.
- Other Changes
  - Appropriations have increased \$2,155,024 in net, which is offset by additional interest revenues of \$116,228 and the remainder from Working Capital Reserves. The appropriation increase consists of the following:
    - \$139,750 increase in Services and Supplies for Zone 41 operating costs (GPS retrofit, water maintenance/supplies)
    - \$77,271 increase in Other Charges from Zone 41 for the contribution to Sacramento Ground Water Authority.
    - \$1,220,000 increase in Zone 40 Bond interest expense.
    - \$1,792,035 decrease in land due to:
      - Postponement of NSA Terminal Tank & Booster Site. Pre-Design completed by Fiscal Year 2019-20. Further design and construction costs Fiscal Year 2023-24 to Fiscal Year 2028-29.
      - Cordova Hills Tank Site credit agreement removed due to duplication.

#### Other Changes (cont.)

- \$2,510,038 increase in buildings and improvements due to:
  - Higher than expected Fiscal Year 2018-19 costs for the Rhone River Well Site Improvement Project.
  - AKT development settlement costs of approximately \$1,000,000 in Fiscal Year 2018-19.
  - Arden Service Area Pipe/Meter Phase 1A and Phase 1B expected cost increase.
  - Postponement of Mather Tanks Seismic Retrofit Engineering to Fiscal Year 2019-20.
- Revenues have increased \$116,228 due to a more accurate projection of interest revenues as a result of having a full year's worth of data available.

#### STAFFING LEVEL CHANGES FROM APPROVED RECOMMENDED BUDGET:

The following position changes are included as part of the Fiscal Year 2018-19 Adopted Budget.

	Total 6.0
Principal Engineering Technician	<u>-1.0</u>
Assistant Civil Engineer Level 2	1.0
Water System Operator	2.0
Senior Water Distribution Operator	1.0
Maintenance Worker	2.0
Senior Engineering Technician	1.0

#### **REVISED RESERVE BALANCES FOR FY2018-19:**

Water Agency Enterprise Fund — \$48,464,752

#### SCHEDULE:

tate Controller Schedules ounty Budget Act		(	County of Sacra Operation of Enter		ıd		Schedule 11
January 2010			Fund Title: Service Activity:	Fund (320)			
Operating Detail		2016-17 Actual	2017-18 Actual		2017-18 Adopted	2018-19 Recommended	2018-19 Adopted by the Board o Supervisors
1		2	3		4	5	6
perating Revenues							
Licenses, Permits and Franchises	\$	13,804,181	\$ 26	,149,522	\$ 22,017,000	\$ 22,850,000	\$ 22,850,0
Forfeitures and Penalties		6,989		9,024	5,763	5,878	5,8
Revenue From Use of Money and Property		-		-	-	-	
Charges for Services		50,523,120	53	,950,919	49,830,966	54,869,189	54,869,1
Intergovernmental Revenue (Operating)		4,508		2,385	-	-	
Miscellaneous Sales		1,561,064	1	,275,718	1,350,878	1,380,925	1,380,9
Total Operating Revenues	\$	65,899,862	\$ 81	,387,567	\$ 73,204,607	\$ 79,105,992	\$ 79,105,9
perating Expenses							
Salaries and Employee Benefits	\$	15,330,978	\$ 16	,058,009	\$ 16,156,480	\$ 18,218,617	\$ 18,218,6
Services and Supplies		13,781,626	14	,712,708	14,862,357	17,741,693	17,741,6
Other Charges		3,133,396	3	,217,355	3,697,350	3,827,172	3,827,7
Depreciation & Amortization		18,071,485	18	,834,676	18,884,102	19,352,412	19,352,4
Capitalized Labor Costs		(3,216,248)	(5	,633,257)	(3,012,687	) (3,154,812	) (3,154,8
Total Operating Expenses	\$	47,101,237	\$ 47	,189,491	\$ 50,587,602	\$ 55,985,082	\$ 55,985,0
Operating Income (Loss)	\$	18,798,625	\$ 34	,198,076	\$ 22,617,005	\$ 23,120,910	\$ 23,120,9
on-Operating Revenues (Expenses)							
Interest/Investment Income and/or Gain	\$	1,619,406	\$ 2	,100,456	\$ 1,474,651	\$ 1,883,780	\$ 1,883,7
Interest/Investment (Expense) and/or (Loss)		(15,921,878)	(14	,212,686)	(15,984,000	(15,439,000	) (15,439,0
Gain or Loss on Sale of Capital Assets		-		-	-	-	
Total Non-Operating Revenues (Expenses)	\$	(14,302,473)	\$ (12	,112,230)	\$ (14,509,349	\$ (13,555,220	) \$ (13,555,2
Income Before Capital Contributions and Transfers	\$	4,496,153	\$ 22	,085,846	\$ 8,107,656	\$ 9,565,690	\$ 9,565,
Cap Contributions - Grant, Intergovernmental Rev, extraordinary items, etc.	\$	765,115	\$	(40,703)	\$-	\$ -	\$
Transfers-In/(Out)		-		-	-	-	
Change in Net Assets	\$	5,261,268	\$ 22	,045,143	\$ 8,107,656	\$ 9,565,690	\$ 9,565,
Net Assets - Beginning Balance		499,385,187	526	,047,678	526,047,677	545,501,178	545,501,
Equity and Other Account Adjustments		21,401,223	(2	,591,643)	-		
Net Assets - Ending Balance	\$	526,047,677	\$ 545	,501,178	\$ 534,155,333	\$ 555,066,868	\$ 555,066,8
Revenues Tie To	•						SCH 1, COL 5
Expenses Tie To							SCH 1, COL 7
Positions		122.0		129.0	123.0	129.0	12
Memo Only:							
Land	\$	40,692		-	\$1,082,745		
Improvements		16,903,843		,445,089	23,767,321	29,999,919	
Equipment		62,030		363,793	551,649		
Total Capital	\$	17,006,565	\$ 13	,808,882	\$25,401,715	\$ 31,483,402	\$ 31,483,4
ources of Working Capital	•		•	A 45 -	•	•	•
Change in Net Assets	\$	5,261,267		,045,143			
	\$	5,261,267 18,071,485 (2,158,343)	18	,045,143 ,834,676 ,494,132)	18,884,102	19,352,412	19,352,4

State Controller Schedules		,		unty of Sacramento						Schedule 11	
County Budget Act January 2010		(		ation of Enterprise Fund Fiscal Year 2018-19	ם			ervice Activity:	Fun Wa	ter Agency Enterprise nd (320) ater Supply Operations/ oital Outlay	
Operating Detail		2016-17 Actual		2017-18 Actual		2017-18 Adopted		2018-19 Recommended		2018-19 Adopted by the Board of Supervisors	
1		2		3		4		5		6	
Total Sources	\$	23,004,408	\$	37,385,688	\$	20,416,758	\$	22,093,102	\$	22,093,10	
Uses of Working Capital											
Fixed Asset Acquisitions	\$	14,827,683	\$	10,585,256	\$	21,927,985	\$	23,932,485	\$	23,932,48	
Bond / Other Principal Payment	\$	11,906,000	\$	12,119,000		12,083,000		11,194,000		11,194,00	
Total Uses	\$	26,733,683	\$	22,704,256	\$	34,010,985	\$	35,126,485	\$	35,126,48	
Increase (Decrease) in Working Capital	\$	(3,729,274)	\$	14,681,432	\$	(13,594,227)	\$	6 (13,033,383)	\$	(13,033,38	
Beginning Working Capital	\$	48,198,278	\$	48,694,063	\$	44,469,003	\$	63,375,495	\$	63,375,49	

	3050000	Water Ag	gency -	Enterprise <b>F</b>	<b>`und</b>						
	Appropriations	Reimbursements		Net	Federal	State	Fees/	Fund	Net	Positions	Vehicle
		Realignment/ Prop 172	Other	Appropriations			Other	Balance	Cost		
FUND	ED										
Program	n No. and Title: <u>001</u> Zond	e 40 Capital De	evelopmen	<u>nt</u>							
	47,766,003	0	0	47,766,003	0	0	46,556,131	0	1,209,87	2 20.0	) 3
	Program Type: Self-Sup	porting									
Coun	ntywide Priority: 1 F	lexible Mandat	ted County	wide/Municipal o	or Financial O	bligations					
Strat	tegic Objective: PS2 k	Keep the comm	unity safe	from environmen	tal hazards an	d natural di	sasters				
Progr	cam Description: Designs	and constructs	capital fa	cilities in order to	deliver a safe	and reliab	le water sunnl	v to its custor	mers		
			1					•			
_											
Program	n No. and Title: <u>002</u> Zone	<u>e 41 Maintenai</u> 0			0	0	22 (51 100	0	20 420 17	2 102 (	
	54,079,271	0	0	54,079,271	0	0	33,651,109	0	20,428,16	2 103.0	) 47
	Program Type: Self-Sup										
Coun	ntywide Priority: 1 F	lexible Mandat					inantora				
Coun	1	lexible Mandat					sasters				
Cour Strat	ntywide Priority: 1 F	lexible Mandat Keep the comm	unity safe	from environmen	tal hazards and	d natural di		n the Zone's t	poundaries	s.	
Coun Strat	ntywide Priority: 1 F tegic Objective: PS2 K	lexible Mandat Keep the comm	unity safe	from environmen	tal hazards and	d natural di		n the Zone's b	poundaries	S.	
Coun Strat Progra	ntywide Priority: 1 F tegic Objective: PS2 k ram Description: Finance	lexible Mandat Leep the comm s and manages	unity safe	from environmen	tal hazards and	d natural di		n the Zone's t	ooundarie:	s.	
Coun Strat Progra	ntywide Priority: 1 F tegic Objective: PS2 K	lexible Mandat Leep the comm s and manages	unity safe	from environmen	tal hazards and	d natural di		n the Zone's b	ooundarie: 60,38		) 0
Cour Strat Progra	ntywide Priority: 1 F tegic Objective: PS2 K cam Description: Finance n No. and Title: <u>003</u> <u>Zona</u> 110,917	lexible Mandat Keep the comm s and manages <u>e 50 Capital Da</u> 0	unity safe the operat	from environmen	tal hazards and	d natural di	system within				) 0
Cour Strat Progra	ntywide Priority: 1 F tegic Objective: PS2 K ram Description: Finance n No. and Title: <u>003</u> <u>Zona</u> 110,917 <b>Program Type:</b> Self-Sup	lexible Mandat Ceep the comm s and manages <u>e 50 Capital De</u> 0 porting	unity safe the operat evelopmen -50,000	from environmen ions and maintena <u>u</u> 60,917	tal hazards and ance of the exi	d natural di isting water 0	system within				) 0
Cour Strat Progra Program Court	ntywide Priority: 1 F tegic Objective: PS2 K cam Description: Finance n No. and Title: <u>003</u> <u>Zona</u> 110,917	lexible Mandat Ceep the comm s and manages <u>e 50 Capital Da</u> 0 porting lexible Mandat	unity safe the operat evelopmen -50,000	from environmen ions and maintena <u>u</u> 60,917 wide/Municipal o	tal hazards and ance of the exi 0 or Financial O	d natural di isting water 0 bligations	system within				) 0
Cour Strat Program Program Cour Strat	ntywide Priority: 1 F tegic Objective: PS2 K cam Description: Finance n No. and Title: <u>003</u> <u>Zona</u> 110,917 Program Type: Self-Sup ntywide Priority: 1 F tegic Objective: PS2 K	lexible Mandat Ceep the comm s and manages s and manages c 50 Capital Da 0 porting lexible Mandat Ceep the comm	unity safe the operat evelopmen -50,000 ted County unity safe	from environmen ions and mainten 60,917 wide/Municipal of from environmen	ance of the exi o or Financial O tal hazards an	d natural di isting water 0 bligations d natural di	system within				) 0
Cour Strat Program Program Cour Strat	ntywide Priority: 1 F tegic Objective: PS2 K ram Description: Finance n No. and Title: <u>003</u> <u>Zona</u> 110,917 Program Type: Self-Sup ntywide Priority: 1 F	lexible Mandat Ceep the comm s and manages s and manages c 50 Capital Da 0 porting lexible Mandat Ceep the comm	unity safe the operat evelopmen -50,000 ted County unity safe	from environmen ions and mainten 60,917 wide/Municipal of from environmen	ance of the exi o or Financial O tal hazards an	d natural di isting water 0 bligations d natural di	system within				) 0
Cour Strat Program Program Cour Strat	ntywide Priority: 1 F tegic Objective: PS2 K cam Description: Finance n No. and Title: <u>003</u> <u>Zona</u> 110,917 Program Type: Self-Sup ntywide Priority: 1 F tegic Objective: PS2 K	lexible Mandat Ceep the comm s and manages s and manages c 50 Capital Da 0 porting lexible Mandat Ceep the comm	unity safe the operat evelopmen -50,000 ted County unity safe	from environmen ions and mainten 60,917 wide/Municipal of from environmen	ance of the exi o or Financial O tal hazards an	d natural di isting water 0 bligations d natural di	system within				) 0
Coun Strat Program Program Coun Strat Progra	ntywide Priority: 1 F tegic Objective: PS2 K cam Description: Finance n No. and Title: <u>003</u> <u>Zona</u> 110,917 Program Type: Self-Sup ntywide Priority: 1 F tegic Objective: PS2 K	lexible Mandat Ceep the comm s and manages s and manages c 50 Capital Da 0 porting lexible Mandat Ceep the comm	unity safe the operat evelopmen -50,000 ted County unity safe	from environmen ions and mainten 60,917 wide/Municipal of from environmen	ance of the exi o or Financial O tal hazards an	d natural di isting water 0 bligations d natural di	system within				) (

### **2018-19 PROGRAM INFORMATION**

	NCY -	ENTE	RPRISI	E Fui	ND					3	3050	00
Appr	opriations	<u>Reim</u> Realignment Prop 172	bursements / Other		Net opriations	Federal	State	Fees/ Other	Fund Balance	Net F Cost	ositions <b>V</b>	'ehicl
ROWTH REQU	JEST RI	ECOMM	ENDED	(APPF	ROVED	IN SEPTE	MBER)					
Program No. and Title:	<u>002</u> <u>Zone</u> 885.426	41 Mainte			<u>8</u> 885,426	0	0	782.000	0	103.426	5.0	3
Program Type:	, .	-		0 0	585,420	0	0	/82,000	0	105,420	5.0	5
Countywide Priority: Strategic Objective: Program Description:	PS2 K Request Operator the new	teep the con to add 2.0 I to support positions, w	nmunity saf FTE Mainte operations ve are reque	e from er nance W and main sting 3 1	nvironmen Vorkers, 2.0 ntenance a ight vehicl	tal hazards and 0 FTE Water S ctivities at the es, 1 light vehi	l natural dis ystem Opera Vineyard Su	itors, and 1.0 irface Water	Treatment plan	nt. In add	ition to	
		ting starr in	order to pe	i ioi iii uik	en assigne	d duties				2		
Program No. and Title:		-			-	d duties						
Program No. and Title:		-	nance & Oj	peration	-	d duties 0	0	0	0	115,867	1.0	0
Program No. and Title: y Program Type:	002 Zone	41 Mainter	nance & Oj	peration	<u>s</u>		0	0				0
-	002 Zone 115,867 Self-Supp 1 Fl	orting exible Man	nance & Op	o <u>eration</u> 0 1 tywide/M	<u>s</u> 115,867 Municipal	0 or Financial Ol	oligations					0
Program Type: Countywide Priority:	002 Zone 115,867 Self-Supp 1 Fl PS2 K • Request	2 41 Mainter oporting lexible Man seep the con to add 1.0 H	nance & OJ	oeration 0 tywide/M e from e	<u>s</u> 115,867 Municipal nvironmen Tech to su	0 or Financial Ol ttal hazards and	bligations l natural dise nagement an	asters nd conservati	0 on efforts. Re	115,867 quest to re	1.0	0
Program Type: Countywide Priority: Strategic Objective: Program Description: GROWTH REQ	002 Zone 115,867 Self-Supp 1 Fl PS2 K Request vacant P UEST R	2 41 Mainter oporting lexible Man leep the con to add 1.0 H rincipal Eng ECOMM	dated Coun nmunity saf TE Sr Eng gineering T ENDED	peration tywide/M from er ineering echnician (APPR	s Municipal nvironmen Tech to su n with an A OVED I	0 or Financial Ol ttal hazards and upport asset ma Assistant Civil N SEPTEM	bligations I natural dis nagement an Engineer Lv BER)	asters nd conservati 2 to meet cu	0 on efforts. Red irrent workloa	115,867 quest to re d needs.	1.0 place	
Countywide Priority: Strategic Objective: Program Description: GROWTH REQ	002 Zone 115,867 Self-Supp 1 Fl PS2 K • Request vacant P	41 Mainter oporting lexible Man deep the con to add 1.0 H rincipal Eng	dated Coun nmunity saf TE Sr Eng gineering T ENDED	peration tywide/M from er ineering echnician (APPR	<b>s</b> Municipal of nvironmen Tech to su n with an A	0 or Financial Ol 1tal hazards and 1pport asset ma Assistant Civil	bligations I natural dist nagement an Engineer Ly	asters nd conservati	0 on efforts. Re	115,867 quest to re	1.0	0
Program Type: Countywide Priority: Strategic Objective: Program Description: GROWTH REQ	002 Zone 115,867 Self-Supp 1 Fl PS2 K Request vacant P UEST R	2 41 Mainter oporting lexible Man leep the con to add 1.0 H rincipal Eng ECOMM	dated Coun nmunity saf TE Sr Eng gineering T ENDED	peration tywide/M from er ineering echnician (APPR	s Municipal nvironmen Tech to su n with an A OVED I	0 or Financial Ol ttal hazards and upport asset ma Assistant Civil N SEPTEM	bligations I natural dis nagement an Engineer Lv BER)	asters nd conservati 2 to meet cu	0 on efforts. Red irrent workloa	115,867 quest to re d needs.	1.0 place	

GRAND TOTAL FUNDED										
102,957,484	0	-50,000	102,907,484	0	0	80,989,772	0	21,917,712	129.0	53

Classification	2016-17 Actual	2017-18 Actual	2017-18 Adopted	2018-19 Recommend	2018-19 Adopted by the Board o Supervisors
1	2	3	4	5	6
Total Requirements	10,320,149	11,490,780	31,863,205	24,566,018	24,566,018
Total Financing	18,079,216	28,142,076	31,863,205	24,566,018	24,566,018
Net Cost	(7,759,067)	(16,651,296)	-	-	

## **PROGRAM DESCRIPTION:**

The Sacramento County Water Agency Zone 11 program is financed only by development drainage permit fees and its functions include:

- Reviewing drainage studies and improvement plans for compliance with County standards.
- Reviewing grading plans for Federal Emergency Management Agency compliance.
- Financing the construction of major trunk drainage facilities in the urban and urbanizing areas of the unincorporated County and the Cities of Citrus Heights, Elk Grove and Rancho Cordova.
- Providing the general public with flood information relevant for their proposed construction projects.
- Permitting phased construction of facilities to conform to master plans.

#### MISSION:

To protect the community from flood hazard through sound planning, construction, repair and improvement of drainage and flood systems within Zone 11's geographic area.

#### GOAL:

Design and construct improvements to drainage infrastructure in a cost-effective and maintainable manner.

#### SIGNIFICANT DEVELOPMENTS DURING FY 2017-18:

- Continue construction of the Elder and Gerber Creek project in order to reduce existing flooding and encourage development in the North Vineyard Station area.
- Less than anticipated reimbursements, credits against development fees, and various construction services and supply accounts.

# FY 2018-19 APPROVED RECOMMENDED BUDGET

#### SIGNIFICANT CHANGES FOR FY 2018-19:

- There will likely be more development activity compared to the past several years during the real estate recession. Currently, there is development activity in the Vineyard area and in Elk Grove.
- Several large development master plan areas are seeking rezones and subdivision maps to accommodate the demand for growth, including Rancho Cordova.

## SIGNIFICANT CHANGES FOR FY 2018-19 (cont.):

- There is coordination of planning activities between the cities and the County to assure no adverse flood impact downstream of developing areas.
- Staff is seeking ways to mitigate flood risk in the Beach Stone Lakes area.

#### **RECOMMENDED GROWTH FOR FY 2018-19:**

On-going recommended growth request includes reimbursement to Stormwater Utility for 2 new positions budgeted in SWU.

• Appropriations of \$388,654.

#### FUND BALANCE FOR FY 2018-19:

Available fund balance is \$10,364,434 due to less than anticipated reimbursements, credits against development fees, and various construction services and supply accounts in Fiscal Year 2017-18.

#### **RESERVE BALANCES FOR FY 2018-19:**

- Sacramento County Water Agency Zone 11 \$26,534,554
  - These reserves were established to finance capital improvements which include construction of drainage facilities, drainage systems, drainage channels and detention basins; and repair, replacement, and construction of pump stations.
  - Fund 315A Reserve reflects a decrease of \$3,510,797. The decrease is due to reimbursements and to fund the portion of growth request for two new positions.
  - Fund 315X Reserve reflects an increase of \$830,189. The increase is due to reduction in construction services and supplies accounts.
  - Fund 315W Reserve reflects a decrease of \$132,024. The decrease is due to costs related to Gerber Creek project.
  - Fund 315N Reserve reflects an increase of \$643,826. The increase is due to an intrafund transfer which will be refunded in subsequent years.
  - Fund 315B Reserve reflects a net increase of \$110,924. The increase is due to more than anticipated revenue for drainage fees in FY 2017-18, offset by additional funding needed for the growth request.
  - Fund 315C Reserve reflects a decrease of \$886,762. The decrease is due to a reduction in drainage fee revenue, an increase in engineering services costs, and to fund the portion of growth request for two new positions.

## • Beach Stone Lakes Flood Mitigation – (Fund 314A) \$995,272

- Beach Stone Lakes Flood Mitigation reserve was established to allow continued flood insurance while seeking flood risk reduction solutions for Beach Stone Lake residents. Reserve reflects an increase of \$583,748. The increase is due to reduction in construction services and supplies accounts.

# FY 2018-19 BUDGET RECOMMENDED FOR ADOPTION

			ED 2018-19 BUDGET Drainage Infrastructure	
Detail by Revenue and Expenditure		 Approved Recommended Budget 2018-19	Recommended For Adopted Budget 2018-19	Variance
Fund Balance		\$ 10,364,434	\$ 16,651,299 \$	6,286,865
Reserve Release		4,620,519	104,273	(4,516,246
Licenses, Permits &	Franchises	1,630,000	1,630,000	
Revenue from Use C	f Money & Property	437,959	437,959	
Charges for Services	i	5,605,704	5,605,704	
Miscellaneous Rever	nues	136,783	136,783	
	Total Revenue	\$ 22,795,399	\$ 24,566,018 \$	1,770,619
Reserve Provision	9	\$ 2,259,623	\$ 4,159,442 \$	1,899,819
Services & Supplies		6,146,551	6,646,551	500,000
Other Charges		8,859,249	8,859,249	
Capital Assets				
Land		1,420,776	1,420,776	
Improvement	S	930,000	1,280,000	350,000
	Total Capital Assets	2,350,776	2,700,776	350,000
Transfers In & Out	9	\$ 3,179,200	\$ 2,200,000 \$	(979,200
	Total Financing Uses	\$ 22,795,399	\$ 24,566,018 \$	1,770,619
Total Expend	litures/Appropriations	\$ 22,795,399	\$ 24,566,018 \$	
	Net Cost \$	\$ - :	\$ - \$	

## DESCRIPTION OF CHANGES FROM APPROVED RECOMMENDED BUDGET:

- <u>Reserve/Fund Balance Changes</u>
  - Reserve release has decreased \$4,516,246 due to higher than anticipated fund balance.
  - Reserve provision has increased \$1,899,819 due to higher than anticipated fund balance.
  - Fund Balance has increased \$6,286,865 due to less than anticipated reimbursement payments, delay in right-of-way acquisitions, and less than anticipated costs in various construction services and supply accounts.
  - Appropriations have decreased net \$129,200 due to:
    - \$350,000 increase for Elder Creek channel work upstream of Elk Grove-Florin Road bridge that was not anticipated to be done in Fiscal Year 2018-19 which will be offset by increased fund balance;
    - \$500,000 increase for Cumulative Flood Impact Analysis to the Point Pleasant and Beach Stone Lakes due to the full development of the Morrison Creek Basin area which will be offset by increased fund balance; and
    - \$979,200 decrease in transfer-out to Stormwater Utility for Gerber Creek Phase 3 due to construction costs being less than anticipated.

## **REVISED RESERVE BALANCES FOR FY 2018-19:**

- Sacramento County Water Agency Zone 11— \$32,763,020
- Beach Stone Lakes Flood Mitigation (Fund 314A) \$1,182,871

## SCHEDULE:

State Controller ScheduleCounty Budget ActJanuary 2010Finance		pecial Districts a Sources and Us	Sacramento and Other Agenc ses by Budget Un ar 2018-19			Schedule 15
		2	810000 - Water		11 - Drainage Inf WATER AGENCY	
Detail by Revenue Category and Expenditure Object		2016-17 Actual	2017-18 Actual	2017-18 Adopted	2018-19 Recommended	2018-19 Adopted by the Board of Supervisors
1		2	3	4	5	6
Fund Balance	\$	9,949,773 \$	7,759,066 \$	7,759,066	\$ 16,651,299	\$ 16,651,299
Reserve Release		2,230,557	10,237,652	10,237,652	104,273	104,273
Licenses, Permits & Franchises		3,947,045	6,142,258	2,380,000	1,630,000	1,630,000
Revenue from Use Of Money & Prope	erty	435,628	683,318	73,544	437,959	437,959
Charges for Services		1,409,906	3,169,579	11,237,090	5,605,704	5,605,704
Miscellaneous Revenues		106,307	150,203	175,853	136,783	136,783
Total Revenue	\$	18,079,216 \$	28,142,076 \$	31,863,205	\$ 24,566,018	\$ 24,566,018
Reserve Provision	\$	3,293,742 \$	511,742 \$	511,742	\$ 4,159,442	\$ 4,159,442
Services & Supplies		2,506,987	2,481,524	6,827,959	6,646,551	6,646,55 ⁻
Other Charges		1,546,713	3,952,072	14,835,491	8,859,249	8,859,249
Capital Assets						
Land		902,707	556,713	1,667,100	1,420,776	1,420,776
Improvements		-	489,426	3,496,364	1,280,000	1,280,000
Total Capital Assets		902,707	1,046,139	5,163,464	2,700,776	2,700,776
Interfund Charges	\$	2,070,000 \$	3,499,303 \$	4,524,549	\$ 2,200,000	\$ 2,200,000
Intrafund Charges		-	-	-	1,225,473	1,225,473
Intrafund Reimb		-	-	-	(1,225,473)	(1,225,473
Total Financing Uses	\$	10,320,149 \$	11,490,780 \$	31,863,205	\$ 24,566,018	\$ 24,566,018
Total Expenditures/Appropriations	\$	10,320,149 \$	11,490,780 \$	31,863,205	\$ 24,566,018	\$ 24,566,018
Net Cost	\$	(7,759,067) \$	(16,651,296) \$	-	\$ - :	\$

## **2018-19 PROGRAM INFORMATION**

	2810000	Water Age	ncy Z	one 11 - Drai	nage Infi	rastructu	ire					
	<u>Appropriations</u>	<u>Reimburser</u> Realignment/ Prop 172	<u>nents</u> Other	Net Appropriations	Federal	State	Fees/ Other	Fund Balance	Net Cost	Position	ns Veh	nic
UNDI	ED											
Program	No. and Title: <u>001</u> Beau	ch Stone Lakes F	lood Mi	<u>tigation</u>								
	1,412,176	0	0	1,412,176	0	0	151,055	1,261,121		0	0.0	(
Coun	Program Type: Discretic tywide Priority: 4 S egic Objective: PS2 F	bustainable and Li			al hazards an	d natural dis	asters					
Progra	am Description: Provide	s flood mitigation	for the	Beach Stone Lake	s area.							
Program	No. and Title: <u>002</u> Zon	e 11A Drainage I	Developn	<u>nent</u>								
	20,808,689	0 -1	,225,473	19,583,216	0	0	6,066,920	13,516,296		0	0.0	(
1	Program Type: Mandate	d										
	tywide Priority: 1 F egic Objective: PS2 F											
		•	•					Starson Carrie	1	L:		
	am Description: Designs	•	•					Stream Group	geograpl	hic area	L	
Progra		and constructs in	nprovem	ents to drainage i				Stream Group	geograp	hic area	L	
Progra	um Description: Designs	and constructs in	nprovem	ents to drainage i				Stream Group 824,796	geograp		0.0	(
Progra Program	um Description: Designs No. and Title: <u>003</u> Zona	s and constructs in <u>e 11B Drainage 1</u> 0	nprovem Developn	nents to drainage i	nfrastructure	for the Mor	rison Creek		geograpl			(
Progra Program I Coun	<i>um Description:</i> Designs <i>No. and Title: <u>003</u> <u>Zona</u> 1,585,430</i>	s and constructs in <u>e 11B Drainage 1</u> 0 d lexible Mandated	nprovem Developn 0	nents to drainage in nent 1,585,430 wide/Municipal o	nfrastructure 0 r Financial O	for the Mor 0 bligations	rison Creek		geograp			(
Program Program I Coun Strate	um Description: Designs No. and Title: <u>003</u> <u>Zona</u> 1,585,430 Program Type: Mandate tywide Priority: 1 F	and constructs in <u>e 11B Drainage 1</u> 0 d lexible Mandated Keep the commun and constructs in	nprovem Developn 0 I County ity safe f	nents to drainage in nent 1,585,430 wide/Municipal o from environment	nfrastructure 0 r Financial O al hazards an	for the Mor 0 bligations d natural dis	rison Creek 760,634 aasters	824,796		0		(
Program Program I Coun Strate Progra	um Description: Designs No. and Title: <u>003</u> <u>Zona</u> 1,585,430 Program Type: Mandate tywide Priority: 1 F egic Objective: PS2 F um Description: Designs Watersh No. and Title: <u>004</u> <u>Zona</u>	e 11B Drainage I o d Clexible Mandated Keep the commun s and constructs in neds. e 11C Drainage I	nprovem 0 l County ity safe f nprovem Developm	nents to drainage in <u>nent</u> 1,585,430 wide/Municipal o from environment nents to drainage in <u>ment</u>	nfrastructure 0 r Financial O al hazards an nfrastructure	for the Mor 0 bligations d natural dis for the Arde	rison Creek 760,634 aasters en/Arcade/A	824,796 merican River		0 y	0.0	(
Program Program I Coun Strat Progra Program	um Description: Designs No. and Title: <u>003</u> <u>Zona</u> 1,585,430 Program Type: Mandate tywide Priority: 1 F egic Objective: PS2 F um Description: Designs Watersh No. and Title: <u>004</u> <u>Zona</u> 1,596,542	and constructs in <u>e 11B Drainage I</u> 0 d lexible Mandated Keep the commun s and constructs in heds. <u>e 11C Drainage I</u> 0	nprovem Developn 0 I County ity safe 1 nprovem	nents to drainage in nent 1,585,430 wide/Municipal o from environment nents to drainage in	nfrastructure 0 r Financial O al hazards an	for the Mor 0 bligations d natural dis	rison Creek 760,634 aasters	824,796		0 y		
Program Program Coun Strate Program Program	um Description: Designs No. and Title: <u>003</u> <u>Zona</u> 1,585,430 Program Type: Mandate tywide Priority: 1 F egic Objective: PS2 F um Description: Designs Watersh No. and Title: <u>004</u> <u>Zona</u>	e 11B Drainage I 0 d d develocities Mandated Ceep the commun and constructs in heds. e 11C Drainage I 0 d	nprovem 0 1 County ity safe 1 nprovem <u>Developn</u> 0	nents to drainage in <u>nent</u> 1,585,430 wide/Municipal o from environment nents to drainage in <u>nent</u> 1,596,542 wide/Municipal o	nfrastructure 0 r Financial O al hazards an nfrastructure 0 r Financial O	for the Mor 0 bligations d natural dis for the Arde 0 bligations	rison Creek ( 760,634 sasters en/Arcade/A: 831,837	824,796 merican River		0 y	0.0	
Program Program Coun Strat Program Program	um Description: Designs No. and Title: <u>003</u> <u>Zonu</u> 1,585,430 Program Type: Mandate tywide Priority: 1 F egic Objective: PS2 F um Description: Designs Watersh No. and Title: <u>004</u> <u>Zonu</u> 1,596,542 Program Type: Mandate tywide Priority: 1 F	and constructs in <u>e 11B Drainage I</u> 0 d lexible Mandated Ceep the commun and constructs in heds. <u>e 11C Drainage I</u> 0 d lexible Mandated Ceep the commun	nprovem 0 1 County ity safe 1 nprovem 0 2 2 2 2 2 2 2 2 2 2 2 2 2 2 2 2 2 2	nents to drainage i <u>nent</u> 1,585,430 wide/Municipal o from environment nents to drainage i <u>nent</u> 1,596,542 wide/Municipal o from environment	nfrastructure 0 r Financial O al hazards an nfrastructure 0 r Financial O al hazards an	for the Mor 0 bligations d natural dis for the Arde 0 bligations d natural dis	rison Creek 760,634 sasters en/Arcade/A 831,837 sasters	824,796 merican River 764,705		0 y	0.0	
Program Program Coun Strat Program Program	um Description: Designs No. and Title: <u>003</u> <u>Zona</u> 1,585,430 Program Type: Mandate tywide Priority: 1 F egic Objective: PS2 F um Description: Designs Watersh No. and Title: <u>004</u> <u>Zona</u> 1,596,542 Program Type: Mandate tywide Priority: 1 F egic Objective: PS2 F um Description: Designs	and constructs in <u>e 11B Drainage I</u> 0 d lexible Mandated Ceep the commun and constructs in heds. <u>e 11C Drainage I</u> 0 d lexible Mandated Ceep the commun	nprovem 0 1 County ity safe 1 nprovem 0 2 2 2 2 2 2 2 2 2 2 2 2 2 2 2 2 2 2	nents to drainage i <u>nent</u> 1,585,430 wide/Municipal o from environment nents to drainage i <u>nent</u> 1,596,542 wide/Municipal o from environment	nfrastructure 0 r Financial O al hazards an nfrastructure 0 r Financial O al hazards an	for the Mor 0 bligations d natural dis for the Arde 0 bligations d natural dis	rison Creek 760,634 sasters en/Arcade/A 831,837 sasters	824,796 merican River 764,705		0 y	0.0	

0 -1,225,473 24,566,018

25,791,491

0 7,810,446 16,755,572 0 0.0 0

Арі	oropriations	<u>Reimbur</u> Realignment/ Prop 172	<u>sements</u> Other	Net Appropriations	Federal	State	Fees/ Other	Fund Balance	Net Cost	Position	Vehicl
ROWTH REQ	UEST R	ECOMME	NDED (	APPROVED	IN JUNE)						
Program No. and Title	: <u>002</u> Zond	e 11A Drainag	e Develop	<u>ment</u>							
	388,654	0	0	388,654	0	0	0	388,654		0 0	0 0
Program Type	· Mandate	d									
Countruido Duionit											
Strategic Objective			-	wide/Municipal of from environmen		0	asters				
	<ul> <li>PS2 k</li> <li>Growth provide</li> </ul>	Keep the comm Request is to r	unity safe eimburse s bor service	from environmen	tal hazards and y for two posit	d natural dis ions (Assoc	Civil Eng an	0	/		1C
Strategic Objective	: PS2 k : Growth provide (Fund C	Keep the comm Request is to r engineering lab center 2817000	unity safe eimburse \$ bor service ).	from environmen Stormwater Utility es to Zone 11A (F	tal hazards and y for two posit fund Center 28	d natural dis ions (Assoc	Civil Eng an	0	/		1C

0

Classification	2016-17 Actual	2017-18 Actual	2017-18 Adopted	2018-19 Recommend	2018-19 Adopted by the Board of Supervisors
1	2	3	4	5	6
Total Requirements	3,035,139	3,246,802	7,087,064	7,171,944	7,171,944
Total Financing	4,186,889	4,036,424	7,087,064	7,171,944	7,171,944
Net Cost	(1,151,750)	(789,622)	-	-	-

## **PROGRAM DESCRIPTION:**

The Sacramento County Water Agency Zone 13 funds regional water supply, drainage and flood control studies. It is financed primarily by assessments levied within the unincorporated area of Sacramento County and the Cities of Citrus Heights, Elk Grove and Rancho Cordova. Functions of the program include:

- Conducting regional water resources planning activities.
- Providing partial funding for the Water Forum Successor Effort for regional water supply planning activities.
- Administering and providing partial funding for the Sacramento Central Groundwater Authority, a Joint Powers Authority, for maintaining the long-term sustainable yield of the Central Basin; overseeing the operation of a Well Protection Program; devising and implementing strategies to safeguard groundwater quality and working collaboratively with other entities in order to promote coordination of water policies and activities throughout the region.
- Providing funding for regional groundwater management efforts.
- Conducting drainage and flood control studies directed toward reducing damage to property and danger to people from flooding.
- Developing and maintaining a countywide natural disaster mitigation plan.
- Developing and implementing policy related to the protection of the Sacramento-San Joaquin Delta.

#### MISSION:

To provide comprehensive long-range planning & engineering studies related to flood control, drainage, water resource development, water supply management, and water conservation for all or part of the unincorporated area of Sacramento County and the cities of Citrus Heights, Elk Grove and Rancho Cordova.

## GOALS:

- Provide long range planning in order to ensure an adequate and reliable regional water supply.
- Develop long range plans to address regional drainage and flood control issues.

#### SIGNIFICANT DEVELOPMENTS DURING FY 2017-18:

- The Water Forum continued modeling efforts to demonstrate how the proposed Lower American River Flow Standard (Flow Standard) impacts area water purveyors' supplies while protecting fish habitats in the Lower American River. The purveyors and other stakeholders continued efforts to move the Flow Standard forward to the State Water Resources Control Board (Water Board) and incorporate the Flow Standard into flow related regulatory processes that are currently underway.
- The Water Forum is playing a role in the implementation of the Sustainable Groundwater Management Act (SGMA) which became effective in early 2015. As sub-basins within Sacramento County work to comply with SGMA, Water Form staff and consultants are helping to facilitate conversations between stakeholders in order to move groundwater management efforts forward. The Water Forum is providing facilitation assistance in the sub-basins south of the American River to resolve stakeholder concerns and assist in the formation of Groundwater Sustainability Agencies (GSAs). Water Forum staff is facilitating the collaborative process to develop the Groundwater Sustainability Plan for the Cosumnes Sub-basin.
- The Draft Bay Delta Conservation Plan (BDCP) and associated EIR/EIS was released in December of 2013 Sacramento County comments were submitted in July of 2014. During 2016-17, Sacramento County staff continued to coordinate with the Delta Counties Coalition and work with state staff and elected representatives to discuss local issues. Staff continued to actively comment and participate in the ongoing process that will have impacts to water supply, land use and flood control decisions in Sacramento County for many years to come.

## FY 2018-19 APPROVED RECOMMENDED BUDGET

#### SIGNIFICANT CHANGES FOR FY 2018-19:

- With the State of California's promulgation of the 2014 Sustainable Groundwater Management Act (SGMA), the Sacramento County Water Agency has been tasked as the implementation agency to support the formation of one or more required Groundwater Sustainability Agencies. Zone 13 funding is available to continue support to groundwater efforts in each of the four Sacramento County sub-basins. The Groundwater Sustainability Agencies will be responsible for completing Groundwater Sustainability Plans as required by SGMA by 2022.
- Zone 13 will reimburse the Sacramento County Water Agency Water Supply for an Environmental Program Manager 2 position to serve as the GSA manager for Sacramento County, who is responsible for representing Sacramento County in the management of those areas in the County that are not managed by other entities. Currently Sacramento County has management responsibility for areas in the Cosumnes and Solano Sub-basins, and may have responsibility for areas in the South American Sub-basin. This position will conduct significant outreach to stakeholders, coordinate with other GSAs in the groundwater sub-basins, communicate with the Board of Supervisors and manage consultant contracts needed in order to prepare technical documents in support of the required groundwater sustainability plans (GSP).
- Water Resources applied for a state grant to prepare a flood risk reduction plan for the Delta communities. This plan intends to establish a path toward resilience so these communities can thrive into the future by reducing the risk of flooding and the cost of flood insurance. The program will be meaningfully influenced by community input. The grant is for 100 percent of the cost compensated quarterly.

#### FUND BALANCE FOR FY 2018-19:

Available fund balance of \$904,321 is due to costs related to groundwater management that were budgeted in Fiscal Year 2017-18 but will not be realized until FY18/19 because of the timing of Proposition 1 grant award.

## BUDGET RESERVE BALANCES FOR FY 2018-19:

#### General Reserve - \$1,474,642

Г

This reserve was established in Fiscal Year 1986-87 to finance comprehensive long-range planning and engineering studies related to flood control, drainage, water resource development, water supply management, and water conservation. Reserve reflects an increase of \$105,783. The increase in reserve is due to a reduction in legal services, no cost-share for the County Sustainability Manager position, and costs for engineering services related to the California Department of Water Resources grant for Delta small communities flood risk reduction. Those grant funds will be available before the end of Fiscal Year 2017-18 and will be used in Fiscal Year 2018-19.

# FY 2018-19 BUDGET RECOMMENDED FOR ADOPTION

	APPROVED RECOMMEN Unit: 3044000 - Water Ag		
Detail by Revenue Category and Expenditure Object	Approved Recommended Budget 2018-19	Recommended For Adopted Budget 2018-19	Variance
Fund Balance	\$ 904,321	\$ 789,623	\$ (114,698
Reserve Release	-	423,903	423,903
Revenue from Use Of Money & Property	24,900	24,900	
Intergovernmental Revenues	2,405,305	3,405,305	1,000,000
Charges for Services	2,298,213	2,298,213	
Miscellaneous Revenues	-	230,000	230,000
Total Revenue S	\$ 5,632,739	\$ 7,171,944	\$ 1,539,20
Reserve Provision S	\$ 105,783	\$-	\$ (105,783
Services & Supplies	4,088,236	6,094,224	2,005,988
Other Charges	1,438,720	1,288,720	(150,000
Transfers In & Out	-	(211,000)	(211,000
Total Financing Uses	\$ 5,632,739	\$ 7,171,944	\$ 1,539,205
Total Expenditures/Appropriations	\$ 5,632,739	\$ 7,171,944	\$
Net Cost S	5 - 1	\$ -	\$

## DESCRIPTION OF CHANGES FROM APPROVED RECOMMENDED BUDGET:

- Reserve/Fund Balance Changes
  - Reserve provision has decreased \$105,783 due to lower than anticipated Fund Balance.
  - Fund Balance has decreased \$114,698 due to the expectation that reimbursement from California DWR Delta Small Communities Flood Risk Reduction Grant may not keep pace with project-related engineering expenses.
  - Reserve release has increased \$423,903 due to lower than anticipated Fund Balance.
    - \$39,000 is being used to fund a portion of the Simmons, Somach & Dunn (SS&D) legal services related to revised estimate for WaterFix State Water Resources Control Board (SWRCB) Protest and WaterFix Environmental Impact Report (EIR) Litigation.
    - \$623 is being used for Clerk of the Board allocation true-up that was provided after proposed budget was submitted.
    - \$375,365 is being used to fund a portion of for technical consultant services for the Cosumnes Groundwater Sustainability Plan Development.

## Other Changes

- Appropriations have increased \$1,080,000 net due to:
  - \$1,230,000 for technical consultant services for the Cosumnes Groundwater Sustainability Plan Development. Increase is due to Cosumnes Groundwater GSP Development and is offset by \$1 million in additional CA DWR Grant Revenue, additional revenue of \$230,000 from Partner Contributions
  - \$211,000 for Simmons, Somach & Dunn (SS&D) legal services related to revised estimate for WaterFix State Water Resources Control Board (SWRCB) Protest and WaterFix Environmental Impact Report (EIR) Litigation. Services are being funded through a transfer-in from General Fund.
  - \$150,000 reduction in contributions to Sacramento Central Groundwater Authority (SCGA) and Sacramento Groundwater Management Compliance.
- Revenues have increased \$1,230,000 due to:
  - \$1,000,000 California DWR Grant for Cosumnes Groundwater Sub-basin Sustainable Groundwater Planning Grant;
  - \$230,000 Cosumnes Groundwater Grant Cost Share from Partners (Amador County, City of Galt, Galt Irrigation District, Clay Water District, Omochumne-Hartnell Water District, and Sloughhouse Resource Conservation District).

#### **REVISED RESERVE BALANCES FOR FY 2018-19:**

#### General Reserve — \$944,956

#### SCHEDULE:

State Controller ScheduleCounty Budget ActJanuary 2010Finance		Special Distric Sources and	ts a Us	Sacramento and Other Age ses by Budget ear 2018-19			Schedule 15
						044000 - Water A - WATER AGENC	
Detail by Revenue Category and Expenditure Object		2016-17 Actual		2017-18 Actual	2017-18 Adopted	2018-19 Recommended	2018-19 Adopted by the Board of Supervisors
1		2		3	4	5	6
Fund Balance	\$	1,014,766	\$	1,151,750	\$ 1,151,750	\$ 789,623	\$ 789,623
Reserve Release		622,058		380,046	380,046	423,903	423,90
Revenue from Use Of Money & Prop	erty	29,162		35,002	4,532	24,900	24,90
Intergovernmental Revenues		108,669		149,627	3,220,000	3,405,305	3,405,30
Charges for Services		2,323,368		2,319,999	2,322,282	2,298,213	2,298,21
Miscellaneous Revenues		88,866		-	8,454	230,000	230,00
Total Revenue	\$	4,186,889	\$	4,036,424	\$ 7,087,064	\$ 7,171,944	\$ 7,171,94
Services & Supplies	\$	1,978,545	\$	2,079,598	\$ 5,546,681	\$ 6,094,224	\$ 6,094,22
Other Charges		1,056,594		1,167,204	1,540,383	1,288,720	1,288,72
Interfund Reimb		-		-	-	(211,000)	(211,000
Total Financing Uses	\$	3,035,139	\$	3,246,802	\$ 7,087,064	\$ 7,171,944	\$ 7,171,94
Total Expenditures/Appropriations	\$	3,035,139	\$	3,246,802	\$ 7,087,064	\$ 7,171,944	\$ 7,171,94
Net Cost	t \$	(1,151,750)	\$	(789,622)	\$ -	\$ -	\$

## **2018-19 PROGRAM INFORMATION**

BU:	3044000	Water Ag	gency - Z	Zone 13								
	<u>Appropriations</u>	<u>Reimbur</u> Realignment/ Prop 172	sements Other	Net Appropriations	Federal	State	Fees/ Other	Fund Balance	Net Cost	Positio	ons Ve	ehicle
FUNDI	ED											
Program	No. and Title: <u>001</u> Zone	13 Water and		<u>Studies</u>								
	7,382,944	0	-211,000	7,171,944	0	3,405,305	2,553,113	1,213,526		0	0.0	0
1	Program Type: Discretion	nary										
<b>C</b>	and J. D. J. Miter A C	11 1	r 11 C	•,•								
Coun	tywide Priority: 4 Su	istainable and	Livable Co	mmunities								
	gwiae Priority: 4 St. Pgic Objective: PS2 K				tal hazards ar	nd natural dis	sasters					
Strate	egic Objective: PS2 K	eep the comm	unity safe fi	rom environment			sasters					
Strate		eep the comm	unity safe fi	rom environment			sasters					
Strate	egic Objective: PS2 K	eep the comm	unity safe fi	rom environment			sasters					
Strata Progra	gic Objective: PS2 K m Description: Funds re	eep the comm	unity safe fi	rom environment			sasters					
Strate	gic Objective: PS2 K m Description: Funds re	eep the comm	unity safe fi	rom environment			2,553,113	1,213,526		0	0.0	0
Strata Progra	gic Objective: PS2 K m Description: Funds re	eep the commu	unity safe fi upply, drair	rom environment	ontrol studie	S.		1,213,526		0	0.0	0
Strata Progra	gic Objective: PS2 K m Description: Funds re	eep the commu	unity safe fi upply, drair	rom environment	ontrol studie	S.		1,213,526		0	0.0	0
Strata Progra	gic Objective: PS2 K m Description: Funds re	eep the commu	unity safe fi upply, drair	rom environment	ontrol studie	S.		1,213,526		0	0.0	0
Strate Progra FUN	gic Objective: PS2 K m Description: Funds re	eep the community of th	unity safe fi upply, drair	rom environment	ontrol studie	S.		1,213,526		0	0.0	0