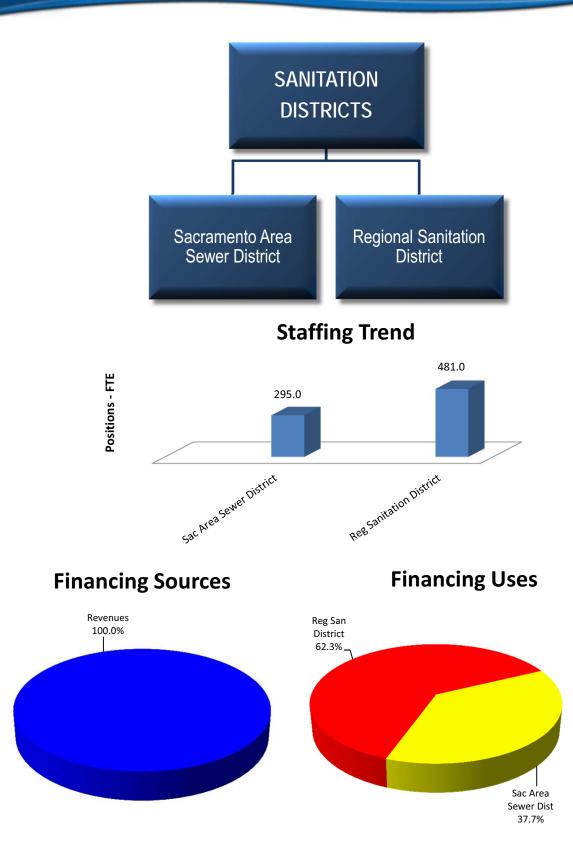
SANITATION DISTRICTS AGENCY

TABLE OF CONTENTS

	<u>BUDGET UNIT</u>	<u>Page</u>
INTRODUCTION		I-3
SACRAMENTO AREA SEWER DISTRICT	3005000	I-6
SACRAMENTO REGIONAL COUNTY SANITATION DISTRICT - SUMMARY	3028000	I-10
SACRAMENTO REGIONAL COUNTY SANITATION DISTRICT - OPERATIONS	3028000	I-13
DEPARTMENT OF INTERNAL SERVICES	/ 3028650/ 3028660	I-16
DEPARTMENT OF POLICY AND PLANNING	3028410/ 3028440	I-18
OFFICE OF DISTRICT'S FINANCE	3028600	I-20
OFFICE OF PUBLIC AFFAIRS	3028670	I-21

INTRODUCTION



INTRODUCTION

The mission of the Sanitation Districts Agency (SDA) is to protect and enhance public health and the environment through safe collection, conveyance and treatment of wastewater in the Sacramento region. The Agency provides the staffing and labor to oversee and carryout the goals and missions of the Sacramento Area Sewer District (SASD) and the Sacramento Regional County Sanitation District (SRCSD), including the operation of the Sacramento Regional Wastewater Treatment Plant (SRWTP).

The Agency consists of five departments whose directors are responsible for the day to day activities to operate and maintain more than 3,000 miles of mainline pipe, 1,250 miles of lower lateral pipe, 98 pump stations, 145 miles of interceptor pipelines, and the SRWTP. The Directors also oversee the master planning process and the plan, design, and construction of capital projects that are not included in the County's budget but in a separate budget document for SASD and SRCSD, respectively. The following departments report directly to the Agency:

Sacramento Area Sewer District – Provides sewer services to build, operate and, maintain the system of piping and pump stations that collect and convey wastewater from homes and businesses to the SRWTP.

Sacramento Regional County Sanitation District Operations – Provides wastewater conveyance, treatment and disposal for residents in the Sacramento Region. This department also operates and maintains an interconnected system of interceptor pipelines, pump stations and the SRWTP.

Department of Policy and Planning – Monitors and directly engages in the regulatory process; advocates on federal and state issues; and works with regulatory agencies to develop permits for both SRCSD and SASD. The Department also evaluates life cycle costs to ensure current and future facilities are sustainable; administers a pretreatment program and local permit programs, new user investigations and initial permitting; and conducts incident response for suspected or actual illegal dischargers of wastewater to the collection system, interceptor or treatment plant.

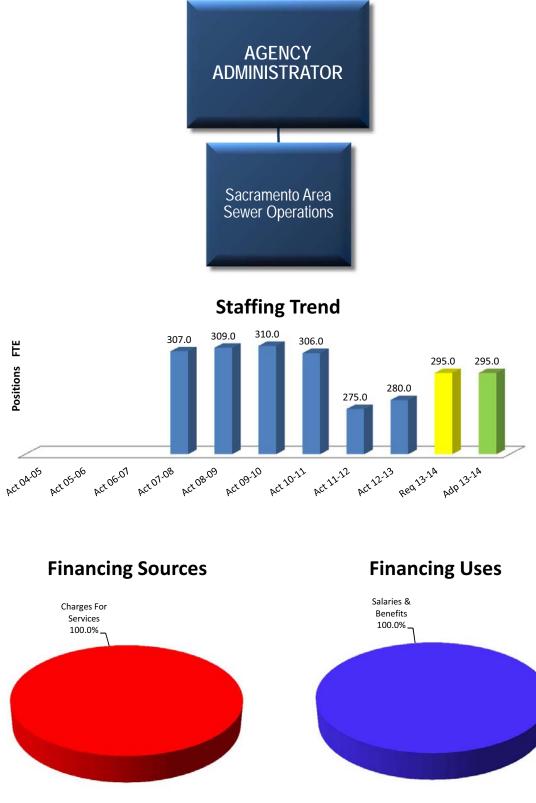
Office of Districts' Finance – Provides financial oversight and support to both SRCSD and SASD; prepares Comprehensive Annual Financial Reports and other financial reports; issues bonds and manages the related debt service; sets rates and fees; reviews and monitors agency budgets; and develops financial policies and procedures.

Office of Public Affairs – Provides communications support to SRCSD and SASD for public outreach, print and web-based materials for both internal and external audiences, media relations, education programs, communications counsel and training, public meeting coordination, event management and strategic planning.

	Fund					
Fund	Center	Department	Requirements	Financing	Net Cost	Positions
267A	3005000	Sacramento Area Sewer District	\$36,191,651	\$36,191,651	\$0	295.0
261A	3028000	Regional Sanitation District	59,837,485	59,837,485	0	481.0
		TOTAL	\$96,029,136	\$96,029,136	\$0	776.0

SACRAMENTO AREA SEWER DISTRICT

DEPARTMENTAL STRUCTURE PRABHAKAR SOMAVARAPU, Agency Administrator



Summary											
Classification	2011-12 Actual	2012-13 Actual	2012-13 Adopted	2013-14 Recommend	2013-14 Adopted by the Board of Supervisors						
1	2	3	4	5	6						
Total Requirements	30,753,563	31,710,321	32,563,280	36,191,651	36,191,651						
Total Financing	30,753,563	31,710,321	32,563,280	36,191,651	36,191,651						
Net Cost		-	-	-	-						
Positions	275.0	280.0	274.0	295.0	295.0						

PROGRAM DESCRIPTION:

- The Department of Sacramento Area Sewer District (SASD) Operations of the Sanitation Districts Agency provides staffing to support and carryout the mission and goals of the SASD.
- The SASD is governed by a Board of Directors comprised of the Sacramento County Board of Supervisors and one representative each from the cities of Sacramento, Folsom, Citrus Heights, Elk Grove, and Rancho Cordova.
- Due to the increase in the number of seats to the District's Board of Directors from member jurisdictions, the Board is no longer a blended component of Sacramento County. As such, the county budget document reflects only the salary and benefit appropriations of the SASD budget. All other appropriations are reflected in a separate SASD budget document.

MISSION:

To efficiently collect sewage from homes and businesses within the Sacramento area – while maintaining its vision – to provide the best value of any sewage collection utility in California, as measured by cost and level of service.

STAFFING LEVEL CHANGES FOR 2013-14:

• Administrative additions, deletions and/or reclassifications resulting in a net zero change in positions consist of the following:

Added Positions:

Sanitation District Planner Scheduler 3		2.0
Sanitation District Data Management Technician 2		1.0
Sanitation District Principal Data Management Technician		1.0
Principal Engineering Technician		<u>1.0</u>
	Total	5.0

Deleted Positions:

Underground Construction and Maintenance Supervisor	1.0
Senior Engineering Technician	2.0
Geographic Information Systems Technician 2	1.0
Mechanical Maintenance Supervisor	<u>1.0</u>
Total	5.0

STAFFING LEVEL CHANGES FOR 2013-14 (CONT.):

- The following 6.0 positions were added: 1.0 Assistant Underground Construction and Maintenance Specialist, 3.0 Underground Construction and Maintenance Specialist, 1.0 Fleet Services Manager; and 1.0 Assistant Engineer Civil 2.
- The following 10.0 positions transferred from the Department of Sacramento Regional County Sanitation District Operations and were reallocated as follows: 5.0 Unfunded Wastewater Treatment Plant Operator 2 to 5.0 Funded Assistant Engineer - Civil 2; 1.0 Unfunded Treatment Plant Operator 4 to 1.0 Funded Assistant Civil-Engineer; 1.0 Unfunded Wastewater Treatment Plant Operator 2 to 1.0 Funded Mechanical Maintenance Supervisor; 1.0 Unfunded Senior Natural Resource Specialist to 1.0 Funded Underground Construction and Maintenance Specialist; 1.0 Unfunded Waterwater Treatment Plant Operator 2 to 1.0 Funded Underground Construction and Maintenance Supervisor; and 1.0 Unfunded Associate Civil Engineer to 1.0 Funded Associate Civil Engineer.
- The following 3.0 positions transferred from the Department of Policy and Planning and were reallocated as follows: 1.0 Unfunded Environmental Specialist 2 to 1.0 Funded Underground Construction and Maintenance Specialist; 1.0 Unfunded Industrial Waste Inspector 2 to 1.0 Funded Assistant Underground Construction and Maintenance Specialist; and 1.0 Unfunded Environmental Compliance Technician 2 to 1.0 Funded Assistant Underground Construction and Maintenance Specialist.
- The following 2.0 positions were reallocated: 2.0 Assistant Engineer Civil 2 Recruitment Allowance to 2.0 Permanent Assistant Engineer Civil 2.

State Controller ScheduleCounty Budget ActJanuary 2010Final		Special District	of Sacramento is and Other Ag Uses by Budge Year 2013-14	jen				Schedule 1	15
							to Area Sewer AREA SEWE		
Detail by Revenue Category and Expenditure Object		2011-12 Actual	2012-13 Actual		2012-13 Adopted		2013-14 ecommended	2013-14 Adopted by the Board of Supervisors	
1		2	3		4		5	6	
Charges for Services	\$	30,753,563	\$ 31,710,32	1\$	32,563,280	\$	36,191,651	\$ 36,191	,65
Total Reven	ue \$	30,753,563	\$ 31,710,32	1\$	32,563,280	\$	36,191,651	\$ 36,191	,65
Salaries & Benefits	\$	30,753,563	\$ 31,710,32	1\$	32,563,280	\$	36,191,651	\$ 36,191	,65
Total Financing Us	ses \$	30,753,563	\$ 31,710,32	1\$	32,563,280	\$	36,191,651	\$ 36,191	,65
Total Expenditures/Appropriation	ons \$	30,753,563	\$ 31,710,32	1\$	32,563,280	\$	36,191,651	\$ 36,191	,65
Net Co	ost \$	-	\$	- \$	-	\$	-	\$	
Positions		275.0	280.0	h	274.0		295.0	0	95.

SCHEDULE:

2013-14 PROGRAM INFORMATION

BU: 3005000	Sacramento Area Sewer Dist	rict

	Appropriations Reim	oursements	Federal Revenues	State Revenues	Realignment	Pro 172	Fees	Other Revenues	Carryover	Net Cost	Positions	Vehicle
FUNDED												
Program No. and Title	: <u>001</u> <u>SASD - Sa</u>	unitation S	Services Su	<u>pport</u>								
	36,191,651	0	0	0	0	0	36,191,651	0	0	0	295.0	87
Program Type:	Mandated											
Countywide Priority:	1 Flexible	Mandated	Countywid	e/Municipa	al or Financial	Obligati	ons					
Strategic Objective:	PS2 Keep the	communit	y safe from	environm	ental hazards	and natur	al disasters					
Program Description:	Provide sanitation	n support s	ervices to l	District so	that the health	and envi	ronment of	the Sacram	ento comm	unity is pro	tected.	
FUNDED	36,191,651	0	0	0	0	0	36,191,651	0	0	0	295.0	87

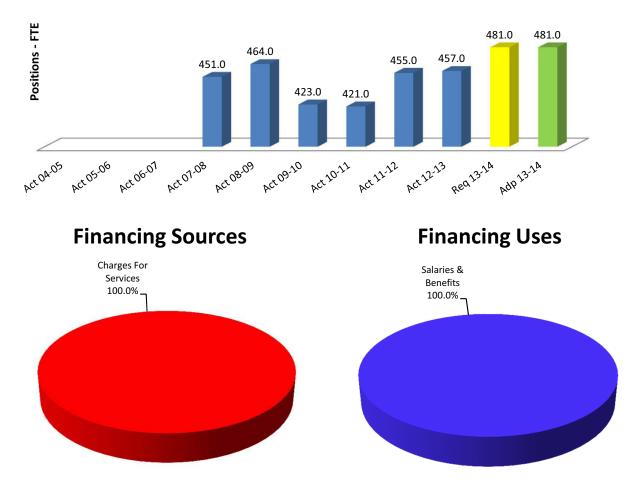
SACRAMENTO REGIONAL COUNTY SANITATION DISTRICT - SUMMARY

DEPARTMENTAL STRUCTURE RUBEN ROBLES, Director

3028000



Staffing Trend



SACRAMENTO REGIONAL COUNTY SANITATION DISTRICT - SUMMARY 3028000

Summary										
Classification	2011-12 Actual	2012-13 Actual	2012-13 Adopted	2013-14 Recommend	2013-14 Adopted by the Board of Supervisors					
1	2	3	4	5	6					
Total Requirements	52,505,170	53,310,086	55,392,821	59,837,485	59,837,485					
Total Financing	52,505,170	53,310,086	55,392,821	59,837,485	59,837,485					
Net Cost	•	-	-	-						
Positions	455.0	457.0	456.0	481.0	481.0					

SCHEDULE:

State Controller ScheduleCounty Budget ActJanuary 2010Finan		Special Districts Sources and I	of Sacramento s and Other Age Uses by Budget Year 2013-14				Schedule 15		
				:			gional Sanitat L SANITATIOI		
Detail by Revenue Category and Expenditure Object		2011-12 Actual	2012-13 Actual		2012-13 Adopted		2013-14 commended	2013-14 Adopted by the Board of Supervisors	
1		2	3		4		5	6	
Charges for Services	\$	52,505,170	\$ 53,310,086	\$	55,392,821	\$	59,837,485	\$ 59,837,485	
Total Revenu	e \$	52,505,170 \$	\$ 53,310,086	\$	55,392,821	\$	59,837,485	\$ 59,837,485	
Salaries & Benefits	\$	52,505,170 \$	\$ 53,310,086	\$	55,392,821	\$	59,837,485	\$ 59,837,485	
Total Financing Use	s\$	52,505,170	\$ 53,310,086	\$	55,392,821	\$	59,837,485	\$ 59,837,485	
Total Expenditures/Appropriation	s\$	52,505,170	\$ 53,310,086	\$	55,392,821	\$	59,837,485	\$ 59,837,485	
Net Co	st\$	- :	\$-	\$	-	\$	-	\$-	
Positions		455.0	457.0		456.0		481.0	481.0	

2013-14 PROGRAM INFORMATION

BU: 3028000	Appropriations Reimbursements	• Fodonal	tion Dis	trict - Op	eration	S Fees	Other	Carryover	Net Cost	Positions	Vahiclas
	Appropriations Reinfoursements	Revenues	Revenues	Keanghinent	1101/2	rees	Revenues	Carryover	Net Cost	T OSITIONS	venicie
FUNDED											
Program No. and Title.	: <u>001</u> <u>SRCSD - Sanitatio</u>	n Services S	Support								
	59,837,485 0	0	0	0	0	59,837,485	0	0	0	481.0	82
Program Type:	Mandated										
Countywide Priority:	1 Flexible Mandated	l Countywid	le/Municipa	al or Financia	Obligatio	ons					
Strategic Objective:	PS2 Keep the commun	ity safe fron	n environm	ental hazards	and natura	l disasters					
Program Description:	Provide sanitation support Regional County Sanitatio protect public health and t	n District, i	ncluding th		•						er to
FUNDED	59,837,485 0	0	0	0	0	59,837,485	0	0	0	481.0	82

SACRAMENTO REGIONAL COUNTY SANITATION DISTRICT - OPERATIONS

State Controller Schedule County Budget Act January 2010 Finar	County of Sacramento Special Districts and Other Agencies Financing Resources and Uses by Budget Unit by Object Fiscal Year 2013-14 3028000 Regional Sanitation District Op										Schedule 15			
Detail by Revenue Category and Expenditure Object		2011-12 Actual		2012-13 Actual		2012-13 Adopted		2013-14 Recommended			2013-14 dopted by the Board of Supervisors			
1			2		3		4		5		6			
Charges for Service		\$	37,386,457	\$	38,073,471	\$	38,742,001	\$	42,129,562	\$	42,129,562			
Total Re	venue	\$	37,386,457	\$	38,073,471	\$	38,742,001	\$	42,129,562	\$	42,129,562			
Salaries & Benefit		\$	37,386,457	\$	38,073,471	\$	38,742,001	\$	42,129,562	\$	42,129,562			
Total Financing	g Uses	\$	37,386,457	\$	38,073,471	\$	38,742,001	\$	42,129,562	\$	42,129,562			
Total Expenditures/Appropri	ations	\$	37,386,457	\$	38,073,471	\$	38,742,001	\$	42,129,562	\$	42,129,562			
Ne	t Cost	\$	-	\$	-	\$	-	\$	-	\$	-			
Position			313.0		316.0		316.0		332.0		332.0			

PROGRAM DESCRIPTION:

- The Department of Sacramento Regional County Sanitation District (SRCSD) Operations provides staffing to support and carryout the mission and goals of the SRCSD including construction, monitoring, repair and maintenance of district assets.
- The SRCSD is governed by a 17 member Board of Directors comprised of the Sacramento County Board of Supervisors; one representative each from the cities of Sacramento, Folsom, Citrus Heights, and Rancho Cordova; one representative from Yolo County; and two from the City of Elk Grove.
- Due to the increase in the number of seats to the District's Board of Directors from member jurisdictions, the Board is no longer a blended component of Sacramento County. As such, the county budget document reflects only the salary and benefit appropriations of the SRCSD budget. All other appropriations are reflected in a separate SRCSD budget document.

MISSION:

To protect public health and the environment through reliable and safe conveyance, treatment and disposal of all wastewater in the most cost effective manner possible now and in the future.

STAFFING LEVEL CHANGES FOR 2013-14:

• Administrative additions, deletions and/or reclassifications resulting in a net zero change in positions consist of the following:

Added Positions:

Associate Civil Engineer		6.0
Mechanical Maintenance Technician		1.0
Maintenance Worker		1.0
Senior Wastewater Treatment Plant Operator		2.0
Deputy Director, SRCSD Operations		1.0
Senior Civil Engineer		2.0
Chief Scientist		1.0
Scientist 2		1.0
Senior Electrical Engineer		1.0
Wastewater Treatment Plant Operations Supervisor		<u>1.0</u>
	Total	17.0

Deleted Positions:

	Total	17.0
Sanitation District Planner Scheduler 2		<u>1.0</u>
Treatment Plant operator 4		1.0
Stationary Engineer		1.0
Biologist		1.0
Supervising Engineering Technician		1.0
Natural Resource Specialist 2		1.0
Principal Engineering Technician		1.0
Senior Engineering Technician		1.0
Business Citizen Assistance Representative 2		1.0
Principal Civil Engineer		1.0
Senior Civil Engineer		0.2
Senior Civil Engineer		0.8
Principal Engineer/Architect		1.0
Wastewater Treatment Plant Operations Supervisor		1.0
Water Quality Laboratory Assistant		1.0
Assistant Mechanical Maintenance Technician		1.0
Assistant Engineer - Civil		1.0
Chemist		1.0

STAFFING LEVEL CHANGES FOR 2013-14 (CONT.):

- The following 10.0 Unfunded positions were reallocated as follows: 1.0 Unfunded Senior Engineering Technician to 1.0 Funded Sanitation District Senior Business Analyst; 2.0 Unfunded Associate Civil Engineer to 2.0 Funded Assistant Engineer – Civil 2; 1.0 Unfunded Treatment Plant Operations and Maintenance Manager 1 to 1.0 Funded Senior Civil Engineer; 2.0 Unfunded Wastewater Treatment Plant Operations Supervisor to 2.0 Funded Senior Civil Engineer; 1.0 Unfunded Senior Electrical Engineer to 1.0 Funded Senior Civil Engineer; 1.0 Unfunded Assistant Mechanical Engineer 2 to 1.0 Funded Associate Civil Engineer; 1.0 Unfunded Assistant Engineer – Civil 2 to 1.0 Funded Associate Civil Engineer; and 1.0 Unfunded Wastewater Treatment Plant Operator 2 to 1.0 Funded Senior Wastewater Treatment Plant Operator.
- The following 6.0 Unfunded positions were Funded: 1.0 Water Quality Control System Technician; 2.0 Assistant Engineer Civil 2; 2.0 Associate Civil Engineer; and 1.0 Senior Wastewater Treatment Plant Operator.
- The following position transferred from the Department of Policy and Planning: 1.0 Assistant Engineer Civil 2.
- The following 10.0 Unfunded positions were transferred to the Department of Sacramento Area Sewer District Operations as follows: 1.0 Treatment Plant Operator 4; 7.0 Wastewater Treatment Plant Operator 2; 1.0 Senior Natural Resource Specialist; and 1.0 Associate Civil Engineer.

State Controller Schedule County Budget Act anuary 2010	Budget Act Special Districts and Other Agencies									Sched	lule 15	
Detail by Revenue Ca and Expenditure Ol	• •		2011-12 Actual	30	28500, 3028 2012-13 Actual		, 3028650 & 2012-13 Adopted		2013-14 commended		2013-14 opted by the Board of	
											Supervisors	
1		-	2		3		4		5		6	
Charges for Servic	es	\$	8,146,811	Ş	8,366,948	Ş	9,665,858	Ş	10,367,496	\$	10,367,496	
	Total Revenue	\$	8,146,811	\$	8,366,948	\$	9,665,858	\$	10,367,496	\$	10,367,496	
Salaries & Benefit	S	Ş	8,146,811	Ş	8,366,948	Ş	9,665,858	Ş	10,367,496	Ş	10,367,496	
Total F	inancing Uses	\$	8,146,811	\$	8,366,948	\$	9,665,858	\$	10,367,496	\$	10,367,496	
Total Expenditures/A	ppropriations	\$	8,146,811	\$	8,366,948	\$	9,665,858	\$	10,367,496	\$	10,367,496	
	Net Cost	\$	-	\$	-	\$	-	\$	-	\$	-	
Positions			91.0		91.0		90.0		98.0		98.0	

PROGRAM DESCRIPTION:

- The Department of Internal Services was created in January 2011 in the Sanitation Districts Agency to consolidate administrative functions being performed throughout the Agency. The Department is responsible for fiscal; administration; payroll and personnel; information technology; records management; training; purchasing and stores.
- The Sacramento Regional County Sanitation District (SRCSD) is governed by a 17 member Board of Directors comprised of the Sacramento County Board of Supervisors; one representative each from the cities of Sacramento, Folsom, Citrus Heights, and Rancho Cordova; one representative from Yolo County; and two from the City of Elk Grove.
- The Sacramento Area Sewer District (SASD) is governed by a Board of Directors comprised of the Sacramento County Board of Supervisors and one representative each from the cities of Sacramento, Folsom, Citrus Heights, Elk Grove, and Rancho Cordova.
- Due to the increase in the number of seats to both Districts' Board of Directors from member jurisdictions, the Boards are no longer a blended component of Sacramento County. As such, the county budget document reflects only the salary and benefit appropriations of the departmental budget. All other appropriations are reflected in separate SRCSD and SASD budget documents.

MISSION:

To provide support services for SRCSD and SASD in the following areas: fiscal; administration; payroll and personnel; information technology; records management; training; purchasing and stores.

STAFFING LEVEL CHANGES FOR 2013-14:

• Administrative additions, deletions and/or reclassifications resulting in a net zero change in positions consist of the following:

Added Positions:

Senior Office Assistant		1.0
Administrative Services Officer 1		1.0
Senior Office Specialist		<u>1.0</u>
	Total	3.0

Deleted Positions:

Office Assistant 2		2.0
Office Specialist Confidential		
	Total	

• The following 8.0 Unfunded positions transferred from the Department of Sacramento Regional County Sanitation District Operations and were reallocated as follows: 1.0 Unfunded Electrician to 1.0 Funded Contract Services Officer 2; 1.0 Unfunded Assistant Mechanical Maintenance Technician to 1.0 Funded Stock Clerk; 1.0 Unfunded Mechanical Maintenance Supervisor to 1.0 Funded Senior Account Clerk; 1.0 Unfunded Mechanical Maintenance Supervisor to 1.0 Funded Secretary; 1.0 Unfunded Maintenance Worker to 1.0 Funded Senior Office Assistant; 1.0 Unfunded Painter to 1.0 Funded Senior Office Assistant; 1.0 Unfunded Mater Quality Control System Technician to 1.0 Funded Senior Office 3.

State Controller Schedule County Budget Act anuary 2010		•	cial Districts a ources and U	and Jse	acramento Other Agend s by Budget I ear 2013-14						Schedule 15
				30	28410 and 3	028 [,]	440 Policy	and	Planning	[2013-14
Detail by Revenue Category and Expenditure Object			2011-12		2012-13		2012-13		2013-14	Adopted by the	
		Actual		Actual		Adopted		Recommended		Board of	
	-						•			Supervisors	
1			2		3		4		5		6
Charges for Service		\$	5,638,652	\$	5,527,724	\$	5,654,555	\$	5,896,011	\$	5,896,011
	Total Revenue	\$	5,638,652	\$	5,527,724	\$	5,654,555	\$	5,896,011	\$	5,896,011
Salaries & Benefits		\$	5,638,652	\$	5,527,724	\$	5,654,555	\$	5,896,011	\$	5,896,011
Tota	al Financing Uses	\$	5,638,652	\$	5,527,724	\$	5,654,555	\$	5,896,011	\$	5,896,011
Total Expenditure	s/Appropriations	\$	5,638,652	\$	5,527,724	\$	5,654,555	\$	5,896,011	\$	5,896,011
	Net Cost	\$	-	\$	-	\$	-	\$	-	\$	-
Position			42.0		40.0		40.0		40.0		40.0

PROGRAM DESCRIPTION:

- The Department of Policy and Planning provides support to the Sacramento Regional County Sanitation District (SRCSD) and the Sacramento Area Sewer District (SASD) to monitor, advocate, and engage in the state and federal regulatory process. The Department is also responsible for the Master Plan updates; sustainability efforts; source control programs; and source reduction programs for both SRCSD and SASD.
- The SRCSD is governed by a 17 member Board of Directors comprised of the Sacramento County Board of Supervisors; one representative each from the cities of Sacramento, Folsom, Citrus Heights, and Rancho Cordova; one representative from Yolo County; and two from the City of Elk Grove.
- The SASD is governed by a Board of Directors comprised of the Sacramento County Board of Supervisors and one representative each from the cities of Sacramento, Folsom, Citrus Heights, Elk Grove, and Rancho Cordova.
- Due to the increase in the number of seats to the Districts' Board of Directors from member jurisdictions, the Boards are no longer a blended component of Sacramento County. As such, the county budget document reflects only the salary and benefit appropriations of the departmental budget. All other appropriations are reflected in separate SRCSD and SASD budget documents.

MISSION:

To monitor, advocate, and directly engage in the state and federal regulatory process to protect public health and the environment in the most cost effective manner possible now and in the future.

STAFFING LEVEL CHANGES FOR 2013-14:

• Administrative additions, deletions and/or reclassifications resulting in a net zero change in positions consist of the following:

Added Positions:		
Scientist 2		1.0
Chief Scientist		<u>1.0</u>
	Total	2.0
Deleted Positions:		
Business Citizen Assistant Representative 1		1.0
Principal Civil Engineer		<u>1.0</u>
	Total	2.0

- The following position transferred from the Department of Sacramento County Regional Sanitation District Operations: 1.0 Senior Civil Engineer.
- The following position transferred to the Department of Sacramento County Regional Sanitation District Operations: 1.0 Assistant Engineer Civil 2.
- The following 3.0 positions transferred to the Department of Sacramento Area Sewer District Operations: 1.0 Unfunded Environmental Specialist 2; 1.0 Unfunded Industrial Waste Inspector 2; and 1.0 Unfunded Environmental Compliance Technician 2.

State Controller Schedule County Budget Act anuary 2010		•	ial Districts a ources and U	and Jses	acramento Other Ageno s by Budget U ear 2013-14					Scl	hedule 15	
				30	28600 Offic	ce o	of Districts' F	inaı	nce			
Detail by Revenue Category and Expenditure Object			2011-12 Actual	2012-13 Actual			2012-13 Adopted		2013-14 Recommended		2013-14 Adopted by the Board of	
			-				-			S	upervisors	
<u>1</u> Charges for Service		Ś	2 792,831	Ś	3 788,797	Ś	4 773,933	Ś	5 882,182	Ś	<u>6</u> 882,182	
	Total Revenue		792,831		788,797		773,933		882,182		882,182	
Salaries & Benefit		\$	792,831	\$	788,797	\$	773,933	\$	882,182	\$	882,182	
Tot	al Financing Uses	\$	792,831	\$	788,797	\$	773,933	\$	882,182	\$	882,182	
Total Expenditure	s/Appropriations	\$	792,831	\$	788,797	\$	773,933	\$	882,182	\$	882,182	
	Net Cost	\$	-	\$	-	\$	-	\$	-	\$	-	
Position			4.0		5.0		5.0		6.0		6.0	

PROGRAM DESCRIPTION:

- The Office of Districts' Finance provides support to the Sacramento Regional County Sanitation District (SRCSD) and the Sacramento Area Sewer District (SASD) and is responsible for the preparation of the Comprehensive Annual Financial Reports, grant reporting and other financial reporting; issuing and monitoring bonds; revenue projection and analysis; financial compliance and auditing, including budget review and analysis.
- The SRCSD is governed by a 17 member Board of Directors comprised of the Sacramento County Board of Supervisors; one representative each from the cities of Sacramento, Folsom, Citrus Heights, and Rancho Cordova; one representative from Yolo County; and two from the City of Elk Grove.
- The SASD is governed by a Board of Directors comprised of the Sacramento County Board of Supervisors and one representative each from the cities of Sacramento, Folsom, Citrus Heights, Elk Grove, and Rancho Cordova.
- Due to the increase in the number of seats to the Districts' Board of Directors from member jurisdictions, the Boards are no longer a blended component of Sacramento County. As such, the county budget document reflects only the salary and benefit appropriations of the budget. All other appropriations are reflected in separate SRCSD and SASD budget documents.

MISSION:

To provide financial support to the SRCSD and the SASD.

STAFFING LEVEL CHANGES FOR 2013-14:

The following position transferred from the Department of Sacramento Regional County Sanitation District Operations and was reallocated as follows: 1.0 Unfunded Maintenance Worker to 1.0 Funded Accountant.

ule		County o	of S	acramento						Schedule 15	
County Budget Act Special Districts and Other Agencies											
	•			0							
0						, ,					
			30	028670 Offic	ce d	of Public Affa	irs				
										2013-14	
Detail by Revenue Category and Expenditure Object		2011-12	2012-13		2012-13		2013-14		Adopted by the		
		Actual		Actual		Adopted		Recommended		Board of	
										Supervisors	
		2		3		4		5		6	
vice	\$	540,419	\$	553,146	\$	556,474	\$	562,234	\$	562,234	
Total Revenue	\$	540,419	\$	553,146	\$	556,474	\$	562,234	\$	562,234	
efit	Ş	540,419	Ş	553,146	Ş	556,474	Ş	562,234	Ş	562,234	
Total Financing Uses	\$	540,419	\$	553,146	\$	556,474	\$	562,234	\$	562,234	
itures/Appropriations	\$	540,419	\$	553,146	\$	556,474	\$	562,234	\$	562,234	
Net Cost	\$	-	\$	-	\$	-	\$	-	\$	-	
				5.0		5.0		5.0		5.	
r	Financing ue Category ure Object rvice Total Revenue efit Total Financing Uses	Financing Res	Financing Resources and U Fisca ue Category ure Object rvice Total Revenue fit Total Financing Uses \$ 540,419 \$ 540,419	Financing Resources and Use Fiscal Y ue Category ure Object Prvice Total Revenue s 540,419 s fit S 540,419 s 540,419 s 540,419 s 540,419 s	Financing Resources and Uses by Budget U Fiscal Year 2013-14 3028670 Offic ue Category 2011-12 2012-13 ure Object 2 3 2 3 3 rvice \$ 540,419 \$ 553,146 efit \$ 540,419 \$ 553,146 Total Revenue \$ 540,419 \$ 553,146	Financing Resources and Uses by Budget Unit Fiscal Year 2013-14 3028670 Office of the optical region of the o	Financing Resources and Uses by Budget Unit by Object Fiscal Year 2013-143028670 Office of Public Affaue Category ure Object2011-12 Actual2012-13 Actual2012-13 Adopted1234rvice\$ 540,419\$ 553,146\$ 556,474Total Revenue\$ 540,419\$ 553,146\$ 556,474efit\$ 540,419\$ 553,146\$ 556,474Total Financing Uses\$ 540,419\$ 553,146\$ 556,474	Financing Resources and Uses by Budget Unit by Object Fiscal Year 2013-14 3028670 Office of Public Affairs ue Category ure Object 2011-12 Actual 2012-13 Actual 2012-13 Adopted Resources vice 2 3 4	Financing Resources and Uses by Budget Unit by Object Fiscal Year 2013-143028670 Office of Public Affairsue Category ure Object2011-12 Actual2012-13 Actual2012-13 Adopted2013-14 Recommended12345rvice\$540,419\$553,146\$556,474\$562,234fit\$\$40,419\$\$553,146\$\$556,474\$562,234Total Revenue\$\$40,419\$\$553,146\$\$556,474\$\$62,234Total Financing Uses\$\$40,419\$\$553,146\$\$556,474\$\$62,234	Financing Resources and Uses by Budget Unit by Object Fiscal Year 2013-143028670 Office of Public Affairsue Category ure Object2011-12 Actual2012-13 Actual2012-13 Adopted2013-14 Recommended//123451rvice\$540,419\$553,146\$556,474\$562,234\$efit\$\$40,419\$\$553,146\$\$556,474\$\$62,234\$Total Revenue\$\$40,419\$\$553,146\$\$556,474\$\$62,234\$Total Financing Uses\$\$40,419\$\$553,146\$\$556,474\$\$62,234\$	

PROGRAM DESCRIPTION:

- The Office of Public Affairs provides communication support to the Sacramento Regional County Sanitation District (SRCSD) and the Sacramento Area Sewer District (SASD) for construction projects; print and web based materials for internal and external audiences; media relations; public outreach and education programs; event management; and strategic planning.
- SRCSD is governed by a 17 member Board of Directors comprised of the Sacramento County Board of Supervisors; one representative each from the cities of Sacramento, Folsom, Citrus Heights, and Rancho Cordova; one representative from Yolo County; and two from the City of Elk Grove.
- SASD is governed by a Board of Directors comprised of the Sacramento County Board of Supervisors and one representative each from the cities of Sacramento, Folsom, Citrus Heights, Elk Grove, and Rancho Cordova.
- Due to the increase in the number of seats to the Districts' Board of Directors from member jurisdictions, the Boards are no longer a blended component of Sacramento County. As such, the county budget document reflects only the salary and benefit appropriations of the budget. All other appropriations are reflected in separate SRCSD and SASD budget documents.

MISSION:

To provide communication support to the SRCSD and the SASD.