WATER RESOURCES - EXECUTIVE SUMMARY

EXECUTIVE SUMMARY

The Department of Water Resources constructs drainage improvement projects intended to mitigate or prevent flood damage in developed areas. The typical annual Capital Improvement Plan (CIP) budget for the drainage program is approximately \$1.6 million to \$6.4 million. Projects are intended to minimize flooding during large storm events through upgrading existing portions of the drainage system, adding new facilities to the existing system and by ensuring the reliability of existing drainage facilities through back-up facilities.

Most of the constructed projects consist of upgrades (either by upsizing in place or by construction of parallel systems) to underground piped drainage systems in existing residential neighborhoods which have experienced flooding in the past. The existing systems that are upgraded are typically 40-years old or more and do not meet the current design standards for drainage capacity and flood protection. The goal of such projects is to bring the existing system as close as possible to meeting current standards and to minimize potential flood damage in a 100-year event.

Some of the planned projects entail providing upgrades to existing drainage pump stations. Many of the existing pump stations in the County require additional pumping capacity to increase the level of protection of low-lying residences. Additionally, many of the pump stations lack a back-up power source in the event that power is lost during a storm event. Further, the performance of pump stations may also be hindered by blockages caused by the build-up of debris carried in the storm runoff. As a result, several projects are planned which will provide for additional pumping capacity where possible, the installation of back-up generators and also the installation of automated debris removal systems to prevent pump intake and outfall pipes from becoming plugged during major storms.

The estimated capital cost for projects identified in the Five-Year CIP is \$23.6 million. Projects proposed to be completed in the Fiscal Year 2008-09 Capital Budget include an "Operating Budget Impact" statement.

There are 27 projects identified in the Fiscal Year 2008-09 CIP that are planned or underway by Water Resources. The following brief descriptions highlight several projects that demonstrate the magnitude and range of construction undertaken by the County:

<u>Wedge Circle/Madison Avenue Storm Drain Improvement</u> -- This project will alleviate garage, yard and street flooding along Capricorn Drive, Taurus Court, Madison Avenue, Wedge Circle and Palmyra Drive. The existing storm drain system is undersized compared to current storm runoff design standards. Therefore, to alleviate the flooding, storm drain system improvements (mainline, laterals and drainage inlets) will need to be made in Wedge Circle and Palmyra Drive. **Estimated Total Cost:** \$335,177

<u>Kinross Road/Root Avenue Storm Drain Improvement</u> -- This project will alleviate structure, yard and street flooding along Kinross Road to Root Avenue. The existing storm drain system is undersized compared to current storm runoff design standards. Therefore, to alleviate the flooding, storm drain system improvements (mainline, ditches, laterals and drainage inlets) will need to be made along Kinross Road, Heatherdale Lane and Root Avenue. **Estimated Total Cost: \$1,317,842**

<u>Wilhaggin Drive Storm Drainage Pump Station (D43) Trash Rake. Discharge Lines and Pump Improvement</u> -- The existing pumping capacity will not protect all structures during a 100-year rainfall concurrent with high flows in the American River. The improvement increases flow capacity from the pumps and through gravity and automates the removal of debris. **Estimated Total Cost: \$3,262,523**

WATER RESOURCES

SUMMARY

| PROJ. | PROJECT | PRIOR YEARS | FISCAL YEAR 2008-09 | FISCAL YEAR 2009-10 | FISCAL YEAR 2010-11 | FISCAL YEAR 2011-12 | FISCAL YEAR 2012-13 | TOTAL |
|-------|--|-------------------|---|---------------------------|---------------------------|---------------------------|---------------------------|-----------|
| 1 | Berrendo Drive/La Sierra | \$100,639 | \$699,611 | \$0 | \$0 | \$0 | \$0 | \$800,250 |
| | Drive Storm Drain Improvement | 7 - 2 - 3 , 2 - 2 | ,,,,,,,,,,,,,,,,,,,,,,,,,,,,,,,,,,,,,,, | ** | 7.0 | ** | , , | 4000,220 |
| 2 | Black Duck Way/Harlequin | 423,618 | 10,000 | 2,835,000 | 125,000 | 0 | 0 | 3,393,618 |
| _ | Way Storm Drain | 123,010 | 10,000 | 2,033,000 | 125,000 | ď | | 3,373,010 |
| | Improvement | | | | | | | |
| 3 | Bonnie Way Storm Drain | 0 | 205,000 | 0 | 0 | 0 | 0 | 205,000 |
| | Improvement | | , | | | | | , |
| 4 | Cedar Dr. Storm Drain | 0 | 109,684 | 0 | 0 | 0 | 0 | 109,684 |
| | Improvement | | | | | | | |
| 5 | Clairidge Way Storm Drain | 213,962 | 1,118,710 | 55,710 | 0 | 0 | 0 | 1,388,382 |
| | Improvement | | | | | | | |
| 6 | Crestview Drive Storm | 46,866 | 40,000 | 193,000 | 16,000 | 0 | 0 | 295,866 |
| | Drain Improvement | | | | | | | |
| 7 | El Nido Way/El Tejon Way | 953,284 | 187,000 | 0 | 0 | 0 | 0 | 1,140,284 |
| | Storm Drain Improvement | | | | | | | |
| 0 | FIG. W. A. C. | 0 | 0 | 0 | 20,000 | 60,000 | 760.500 | 050 500 |
| 8 | El Sur Way/Las Cruces Way Storm Drain | O O | U U | 0 | 30,000 | 68,000 | 760,500 | 858,500 |
| | 1 - | | | | | | | |
| 9 | Improvement Engle Road Storm Drain | 0 | 231,110 | 0 | 0 | 0 | 0 | 231,110 |
| 7 | Improvement | ď | 231,110 | ۷ | U | ٥ | ٥ | 231,110 |
| 10 | Gingerblossom Drive | 0 | 134,098 | 0 | 0 | 0 | 0 | 134,098 |
| 10 | Storm Drain Improvement | ď | 134,070 | ď | | ٥ | ٩ | 134,070 |
| 11 | Glenwood Road/Chelsea | 65,109 | 48,500 | 730,000 | 42,000 | 0 | 0 | 885,609 |
| | Road Storm Drain | 05,105 | 10,200 | 750,000 | .2,000 | | | 002,007 |
| | Improvement | | | | | | | |
| 12 | Kinross Road/Root Avenue | 150,842 | 1,092,000 | 75,000 | 0 | 0 | 0 | 1,317,842 |
| | Storm Drain Improvement | , | | ´ | | | | ,- ,- |
| | · | | | | | | | |
| 13 | Large Oak Court Storm | 0 | 146,563 | 0 | 0 | 0 | 0 | 146,563 |
| | Drain Improvement | | | | | | | • |
| 14 | Leedy Lane Storm Drain | 0 | 128,813 | 0 | 0 | 0 | 0 | 128,813 |
| | Improvement | | | | | | | |
| 15 | Lloyd Lane Strom Drain | 15,352 | 402,500 | 23,720 | 0 | 0 | 0 | 441,572 |
| | Improvement | | | | | | | |
| 16 | Mt. Hood Court Storm | 0 | 134,825 | 0 | 0 | 0 | 0 | 134,825 |
| | Drain Improvements | ## 00 d | | 24.200 | | | | ==0.004 |
| 17 | Old Ranch Road Storm | 57,986 | 661,200 | 31,200 | 0 | 0 | 0 | 750,386 |
| 18 | O Street/Front Street to Dry | 722 507 | 29.775 | 0 | 0 | 0 | 0 | 771 103 |
| 18 | Creek Road Storm Drain | 732,507 | 38,675 | ۷ | U | ۷ | o o | 771,182 |
| | Improvement | | | | | | | |
| 19 | Raleigh Way Storm Drain | 0 | 105,406 | 0 | 0 | 0 | 0 | 105,406 |
| 17 | Improvement | | 105,100 | Ĭ | | ď | | 102,100 |
| 20 | Ravenwood Avenue Storm | 2,369 | 0 | 0 | 14,000 | 42,000 | 727,000 | 785,369 |
| 20 | Drain Improvement | 2,309 | | Ĭ | 11,000 | 12,000 | 727,000 | 702,207 |
| 21 | Silver Legends Pump | 0 | 105,925 | 0 | 0 | 0 | 0 | 105,925 |
| | Station Improvements | | | Ĭ | | | | 100,520 |
| 22 | Somersby/Wixford Strom | 44,327 | 0 | 0 | 20,000 | 1,165,000 | 106,500 | 1,335,827 |
| | Drain Improvement | , | | | ,,,,,, | ,, | , | _, |
| 23 | Tallac and Bell Storm | 0 | 609,125 | 0 | 0 | 0 | 0 | 609,125 |
| | Drain Improvement | | | | | | | , == |
| 24 | Valmonte Drive/Stewart | 1,211,573 | 65,000 | 0 | 0 | 0 | 0 | 1,276,573 |
| | Road Storm Drain | | | | | | | |
| | Improvement | | | | | | | |
| 25 | Von Way Storm Drain | 5,632 | 210,600 | 17,500 | 0 | 0 | 0 | 233,732 |
| | Improvement | | | | | | | |
| 26 | Wedge Circle/Madison | 309,177 | 26,000 | 0 | 0 | 0 | 0 | 335,177 |
| | Avenue Storm Drain | | | | | | | |
| | Improvement | | | | | | | |

PRIOR-YEAR COMPLETED/CANCELLED PROJECTS SUMMARY

| PROJ. | PROJECT | PRIOR YEARS | FISCAL YEAR 2007-08 | FISCAL YEAR 2008-09 | FISCAL YEAR 2009-10 | FISCAL YEAR 2010-11 | FISCAL YEAR 2011-12 | TOTAL | REASON DROPPED |
|-------|--|----------------|------------------------|------------------------|------------------------|------------------------|------------------------|-------------|-------------------|
| 1 | 6th Avenue/K Street Storm Drain Improvement | \$77,903 | \$106,357 | \$0 | \$0 | \$0 | \$0 | | Project Completed |
| 2 | Arden Way/Fair Oaks Boulevard Storm Drain Improvement | 492 | 9,447 | 0 | 0 | 0 | 0 | 9,939 | Project Delayed |
| 6 | Brome Court Storm Drain Improvement | 0 | 203,125 | 0 | 0 | 0 | 0 | 203,125 | Project Completed |
| 8 | Cody Way/Maryal Avenue Storm Drain Improvement | 12,011 | 0 | 0 | 0 | 0 | 0 | 12,011 | Project Delayed |
| 10 | Donnie Lyn Way/Robertson Avenue Storm Drain Improvement | 174,113 | 391,263 | 0 | 0 | 0 | 0 | 565,376 | Project Completed |
| 11 | Eastern Avenue/Arden Way Storm Drain Improvement | 0 | 15,049 | 0 | 0 | 0 | 0 | 15,049 | Project Delayed |
| 16 | Kubel Circle Levee Improvement | 2,616 | 276 | 0 | 0 | 0 | 0 | 2,892 | Project Delayed |
| 18 | Lassen Way Storm Drain Improvement | 359,270 | 198,556 | 0 | 0 | 0 | 0 | 557,826 | Project Completed |
| 21 | Rancho Cordova Channel Lining East of Dawes Street | 117,482 | 1,401,041 | 0 | 0 | 0 | 0 | 1,518,523 | Project Completed |
| 24 | Watt Avenue and Mayfair Drive Storm Drain Improvement | 0 | 0 | 0 | 0 | 0 | 0 | 0 | Project Delayed |
| | TOTAL | \$743,887 | \$2,325,114 | \$0 | \$0 | \$0 | \$0 | \$3,069,001 | |

Berrendo Drive/La Sierra Drive Storm Drain Improvement

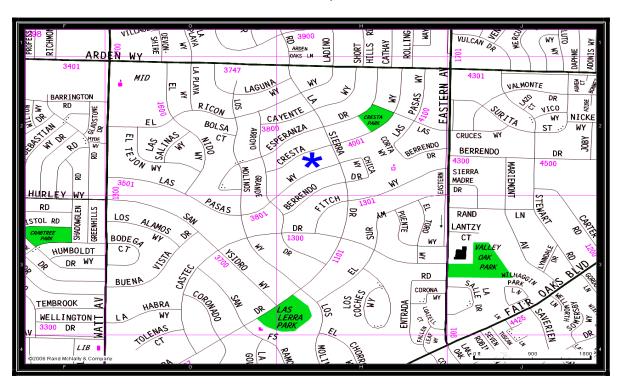
Sacramento, CA 95864

Project #1

Department: Water Resources **Estimated Project Cost:** \$800,250

Expected Completion Date: 2008 Funding Sources: Storm Water Utility (SWU)

Capital Construction Fund



Project Description:

This project will alleviate structure and street flooding along Berrendo Drive, Las Pasas Way, Cresta Way, La Sierra Drive and Esperanza Drive. The existing storm drain system is undersized compared to current storm runoff design standards. Therefore, to alleviate the flooding, storm drain system improvements (mainlines, laterals and drainage inlets) will need to be made on Berrendo Drive, Las Pasas Way, Cresta Way, La Sierra Drive and Esperanza Drive.

Operating Budget Impact:

Berrendo Drive/La Sierra Drive Storm Drain Improvement

| Prior | Fiscal Year | Fiscal Year | Fiscal Year | Fiscal Year | Fiscal Year | |
|---------|----------------------------|--|--|--|--|--|
| Years | 2008-09 | 2009-10 | 2010-11 | 2011-12 | 2012-13 | Total |
| 0 | 642,340 | 0 | 0 | 0 | 0 | 642,340 |
| 99,696 | 13,250 | 0 | 0 | 0 | 0 | 112,946 |
| 943 | 44,021 | 0 | 0 | 0 | 0 | 44,964 |
| 100,639 | 699,611 | 0 | 0 | 0 | 0 | 800,250 |
| Prior | Figure Vers | | | | | |
| FIIOI | Fiscai fear | Fiscal Year | Fiscal Year | Fiscal Year | Fiscal Year | |
| Years | 2008-09 | 2009-10 | Fiscal Year 2010-11 | Fiscal Year 2011-12 | Fiscal Year 2012-13 | Total |
| | Years 0 99,696 943 100,639 | Years 2008-09 0 642,340 99,696 13,250 943 44,021 100,639 699,611 | Years 2008-09 2009-10 0 642,340 0 99,696 13,250 0 943 44,021 0 100,639 699,611 0 | Years 2008-09 2009-10 2010-11 0 642,340 0 0 99,696 13,250 0 0 943 44,021 0 0 100,639 699,611 0 0 | Years 2008-09 2009-10 2010-11 2011-12 0 642,340 0 0 0 99,696 13,250 0 0 0 943 44,021 0 0 0 100,639 699,611 0 0 0 | Years 2008-09 2009-10 2010-11 2011-12 2012-13 0 642,340 0 0 0 0 99,696 13,250 0 0 0 0 943 44,021 0 0 0 0 |

Black Duck Way/Harlequin Way Storm Drain Improvement

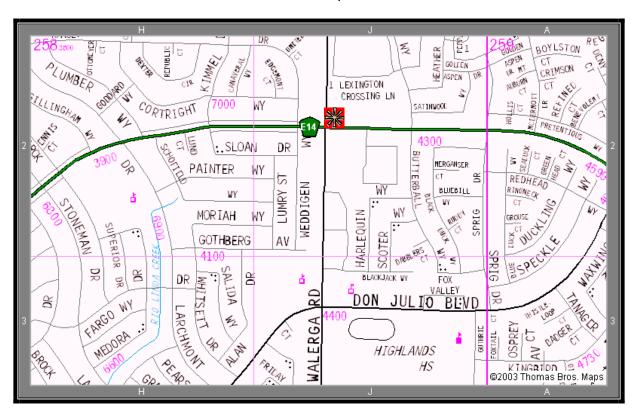
Sacramento, CA 95842

Project #2

Department: Water Resources **Estimated Project Cost:** \$3,393,618

Expected Completion Date: 2010 Funding Sources: Storm Water Utility (SWU)

Capital Construction Fund



Project Description:

This project will alleviate house, garage, yard and street flooding along Black Duck Way, Harlequin Way, Lumry Street, Sea Duck Court, Weddigen Way and other surrounding streets. The existing storm drain system is undersized compared to current storm runoff design standards. Therefore, to alleviate the flooding, a new storm drain trunk line will be installed in Elkhorn Boulevard from McDermott Drive to Schofield Way. The channel culvert on Larchmont Drive will be improved and storm drain system improvements (mainline, laterals and drainage inlets) will be made along Black Duck Way, Butterball Way, Harlequin Way and Weddigen Way. The storm drain project will be coordinated with the Sacramento County Department of Transportation project – Elkhorn Boulevard Widening Project (Watt Avenue to Don Julio Boulevard).

Black Duck Way/Harlequin Way Storm Drain Improvement

| | Prior | Fiscal Year | Fiscal Year | Fiscal Year | Fiscal Year | Fiscal Year | |
|---------------------------|----------------|------------------------|-------------|-------------|---------------------|------------------------|-----------|
| Project Costs | Years | 2008-09 | 2009-10 | 2010-11 | 2011-12 | 2012-13 | Total |
| Construction Costs | 0 | 0 | 2,700,000 | 0 | 0 | 0 | 2,700,000 |
| Project Management/Design | 420,532 | 10,000 | 35,000 | 36,000 | 0 | 0 | 501,532 |
| Construction Inspection | 0 | 0 | 100,000 | 89,000 | 0 | 0 | 189,000 |
| Misc. Project Costs | 3,086 | 0 | 0 | 0 | 0 | 0 | 3,086 |
| TOTAL | 423,618 | 10,000 | 2,835,000 | 125,000 | 0 | 0 | 3,393,618 |
| | | | | F' 13/ | | | |
| | Prior | Fiscal Year | Fiscal Year | Fiscal Year | Fiscal Year | Fiscal Year | |
| Funding Sources | Prior Years | Fiscal Year 2008-09 | 2009-10 | 2010-11 | Fiscal Year 2011-12 | Fiscal Year 2012-13 | Total |

Bonnie Way Storm Drain Improvement

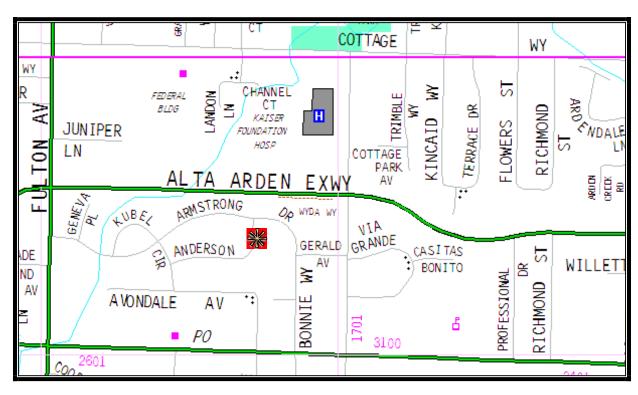
Sacramento, CA 95825

Project #3

Department: Water Resources **Estimated Project Cost:** \$205,000

Expected Completion Date: 2008 Funding Sources: Storm Water Utility (SWU)

Capital Construction Fund



Project Description:

This project will improve drainage at Bonnie Way. The homeowner of 1823 Bonnie Way had severe yard flooding. Sections of the existing storm drain system are damaged. The system is in need of repair to fix several offset joints and corrosion. It is beneficial to improve the mainline, laterals, and drain inlets along Anderson Drive.

Operating Budget Impact:

Bonnie Way Storm Drain Improvement

| | Prior | | Fiscal Year | |
|----------------------------------|-------|---|-------------|-------------|-------------|-------------|-------------|---------|
| Project Costs | Years | | 2008-09 | 2009-10 | 2010-11 | 2011-12 | 2012-13 | Total |
| Construction Costs | | 0 | 164,000 | 0 | 0 | 0 | 0 | 164,000 |
| Project Management/ Design | | 0 | 24,600 | 0 | 0 | 0 | 0 | 24,600 |
| Construction Inspection | | 0 | 16,400 | 0 | 0 | 0 | 0 | 16,400 |
| TOTAL | | 0 | 205,000 | 0 | 0 | 0 | 0 | 205,000 |
| | Prior | | Fiscal Year | |
| Funding Sources | Years | | 2008-09 | 2009-10 | 2010-11 | 2011-12 | 2012-13 | Total |
| SWU Capital Construction Fund | | 0 | 205,000 | 0 | 0 | 0 | 0 | 205,000 |

Cedar Drive Storm Drain Improvement

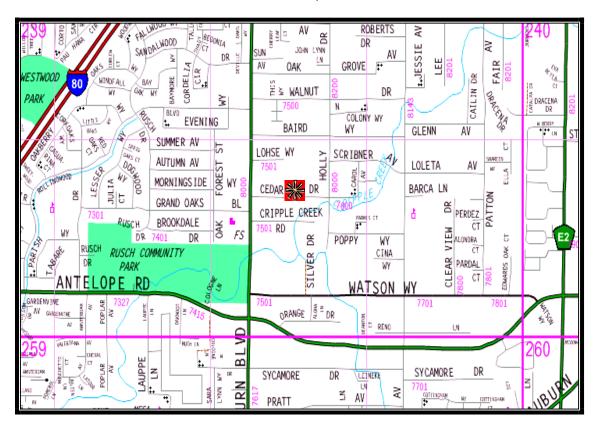
Citrus Heights, CA 95627

Project #4

Department: Water Resources **Estimated Project Cost:** \$109,684

Expected Completion Date: 2008 Funding Sources: Storm Water Utility (SWU)

Capital Construction Fund



Project Description:

This project will improve drainage at Cedar Drive. There has been history of property and garage flooding in the area. This system has been selected for improvements in order to repair several offset joints and severe longitudinal cracking. Improvements will include a new mainline, laterals, and drainage inlets along Cedar Drive.

Operating Budget Impact:

Cedar Drive Storm Drain Improvement

| | Prior | | Fiscal Year | |
|----------------------------------|-------|---|-------------|-------------|-------------|-------------|-------------|---------|
| Project Costs | Years | | 2008-09 | 2009-10 | 2010-11 | 2011-12 | 2012-13 | Total |
| Construction Costs | | 0 | 87,747 | 0 | 0 | 0 | 0 | 87,747 |
| Project Management/ Design | | 0 | 13,162 | 0 | 0 | 0 | 0 | 13,162 |
| Construction Inspection | | 0 | 8,775 | 0 | 0 | 0 | 0 | 8,775 |
| TOTAL | | 0 | 109,684 | 0 | 0 | 0 | 0 | 109,684 |
| | Prior | | Fiscal Year | |
| Funding Sources | Years | | 2008-09 | 2009-10 | 2010-11 | 2011-12 | 2012-13 | Total |
| SWU Capital Construction Fund | | 0 | 109,684 | 0 | 0 | 0 | 0 | 109,684 |

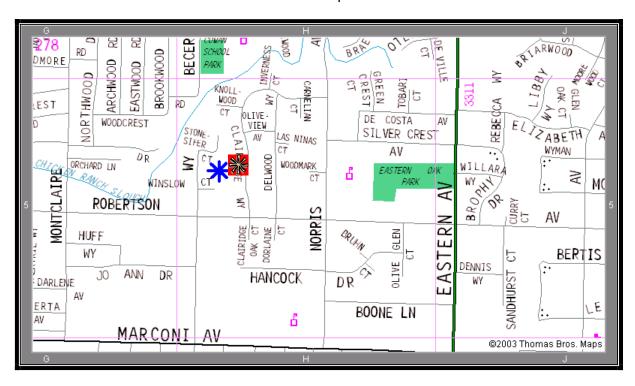
Clairidge Way Storm Drain Improvement

Sacramento, CA 95821

Project #5

Department: Water Resources **Estimated Project Cost:** \$1,388,382

Capital Construction Fund



Project Description:

This project will alleviate structure, garage, yard and street flooding along Clairidge Way. The existing storm drain system is undersized compared to current storm runoff design standards. Therefore, to alleviate the flooding, storm drain system improvements will need to be made along Clairidge Way and Becerra Way. Some of these improvements will involve the use of existing drainage easements.

Clairidge Way Storm Drain Improvement

| | Prior | Fiscal Year | |
|----------------------------------|---------|-------------|-------------|-------------|-------------|-------------|-----------|
| Project Costs | Years | 2008-09 | 2009-10 | 2010-11 | 2011-12 | 2012-13 | Total |
| Construction Costs | 0 | 1,053,000 | 0 | 0 | 0 | 0 | 1,053,000 |
| Project Management/Design | 210,557 | 32,000 | 12,000 | 0 | 0 | 0 | 254,557 |
| Construction Inspection | 0 | 33,710 | 43,710 | 0 | 0 | 0 | 77,420 |
| Misc. Project Costs | 3,405 | 0 | 0 | 0 | 0 | 0 | 3,405 |
| TOTAL | 213,962 | 1,118,710 | 55,710 | 0 | 0 | 0 | 1,388,382 |
| | Prior | Fiscal Year | |
| Funding Sources | Years | 2008-09 | 2009-10 | 2010-11 | 2011-12 | 2012-13 | Total |
| SWU Capital Construction Fund | 213,962 | 1,118,710 | 55,710 | 0 | 0 | 0 | 1,388,382 |

Crestview Drive Storm Drain Improvement

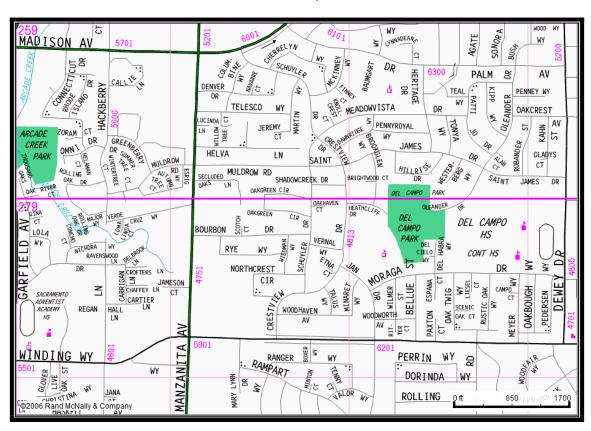
Carmichael, CA 95608

Project #6

Department: Water Resources **Estimated Project Cost:** \$295,866

Expected Completion Date: 2010 Funding Sources: Storm Water Utility (SWU)

Capital Construction Fund



Project Description:

This project will alleviate structure, yard and street flooding along Crestview Drive. The existing channel system is undersized compared to current storm runoff design standards. The culvert capacities are less than the channel capacities. Therefore, to alleviate the flooding, culvert improvements are necessary on Crestview Drive and Schuyler Drive at Verde Cruz Creek.

Crestview Drive Storm Drain Improvement

| | Prior | Fiscal Year | |
|-------------------------------|--------|-------------|-------------|-------------|-------------|-------------|---------|
| Project Costs | Years | 2008-09 | 2009-10 | 2010-11 | 2011-12 | 2012-13 | Total |
| Construction Costs | 0 | 0 | 163,000 | 0 | 0 | 0 | 163,000 |
| Project Management/Design | 46,866 | 38,000 | 16,000 | 8,000 | 0 | 0 | 108,866 |
| Construction Inspection | 0 | 0 | 12,000 | 8,000 | 0 | 0 | 20,000 |
| Misc. Project Costs | 0 | 2,000 | 2,000 | 0 | 0 | 0 | 4,000 |
| TOTAL | 46,866 | 40,000 | 193,000 | 16,000 | 0 | 0 | 295,866 |
| | Prior | Fiscal Year | |
| Funding Sources | Years | 2008-09 | 2009-10 | 2010-11 | 2011-12 | 2012-13 | Total |
| SWU Capital Construction Fund | 46,866 | 40,000 | 193,000 | 16,000 | 0 | 0 | 295,866 |

El Nido Way/El Tejon Way Storm Drain Improvement

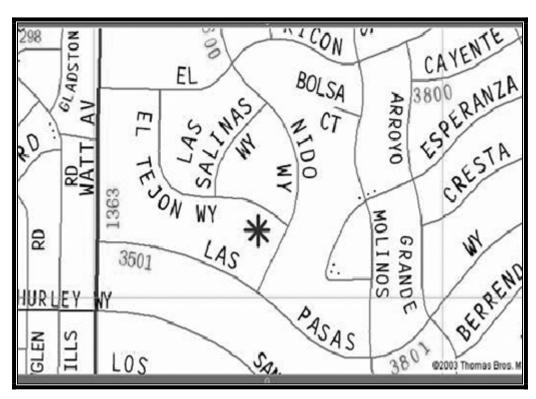
Sacramento, CA 95864

Project #7

Department: Water Resources **Estimated Project Cost:** \$1,140,284

Expected Completion Date: 2008 Funding Sources: Storm Water Utility (SWU)

Capital Construction Fund



Project Description:

This project will alleviate structure, garage, yard and street flooding along El Nido Way and El Tejon Way. The existing storm drain system is undersized compared to current storm runoff design standards. Therefore, to alleviate the flooding, storm drain system improvements (mainline, laterals and drainage inlets) will need to be made along Las Pasas Way, El Tejon Way, Las Salinas Way, El Nido Way and Los Molinos Way. Some of these improvements will involve the use of existing drainage easements.

Operating Budget Impact:

El Nido Way/El Tejon Way Storm Drain Improvement

| | Prior | Fiscal Year | |
|-------------------------------|---------|-------------|-------------|-------------|-------------|-------------|-----------|
| Project Costs | Years | 2008-09 | 2009-10 | 2010-11 | 2011-12 | 2012-13 | Total |
| Construction Costs | 667,152 | 175,000 | 0 | 0 | 0 | 0 | 842,152 |
| Project Management/ Design | 90,040 | 0 | 0 | 0 | 0 | 0 | 90,040 |
| Construction Inspection | 184,711 | 12,000 | 0 | 0 | 0 | 0 | 196,711 |
| Misc. Project Costs | 11,381 | 0 | 0 | 0 | 0 | 0 | 11,381 |
| TOTAL | 953,284 | 187,000 | 0 | 0 | 0 | 0 | 1,140,284 |
| | Prior | Fiscal Year | |
| Funding Sources | Years | 2008-09 | 2009-10 | 2010-11 | 2011-12 | 2012-13 | Total |
| | | | | | | | |
| SWU Capital Construction Fund | 953,284 | 187,000 | 0 | 0 | 0 | 0 | 1,140,284 |

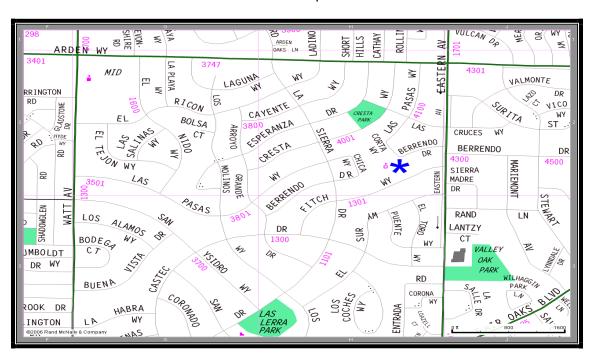
El Sur Way/Las Cruces Way Storm Drain Improvement

Sacramento, CA 95864

Project #8

Department: Water Resources **Estimated Project Cost:** \$858,500

Capital Construction Fund



Project Description:

This project will alleviate structure and street flooding along Fitch Way, El Sur Way, and Las Pasas Way. The existing storm drain system is undersized compared to current storm runoff design standards. Therefore, to alleviate the flooding, storm drain system improvements (mainlines, laterals and drainage inlets) will need to be made on El Sur Way, Fitch Way, Eastern Avenue, Las Pasas Way, and Las Cruces Way.

El Sur Way/Las Cruces Way Storm Drain Improvement

| | Prior | | Fiscal Year | |
|-------------------------------|-------|---|-------------|-------------|-------------|-------------|-------------|---------|
| Project Costs | Years | | 2008-09 | 2009-10 | 2010-11 | 2011-12 | 2012-13 | Total |
| Construction Costs | | 0 | 0 | 0 | 0 | 0 | 700,000 | 700,000 |
| Project Management/Design | | 0 | 0 | 0 | 30,000 | 65,000 | 15,000 | 110,000 |
| Construction Inspection | | 0 | 0 | 0 | 0 | 0 | 45,500 | 45,500 |
| Misc. Project Costs | | 0 | 0 | 0 | 0 | 3,000 | 0 | 3,000 |
| TOTAL | | 0 | 0 | 0 | 30,000 | 68,000 | 760,500 | 858,500 |
| | Prior | | Fiscal Year | |
| Funding Sources | Years | | 2008-09 | 2009-10 | 2010-11 | 2011-12 | 2012-13 | Total |
| | | | | | | | | |
| SWU Capital Construction Fund | | 0 | 0 | 0 | 30,000 | 68,000 | 760,500 | 858,500 |

Engle Road Storm Drain Improvement

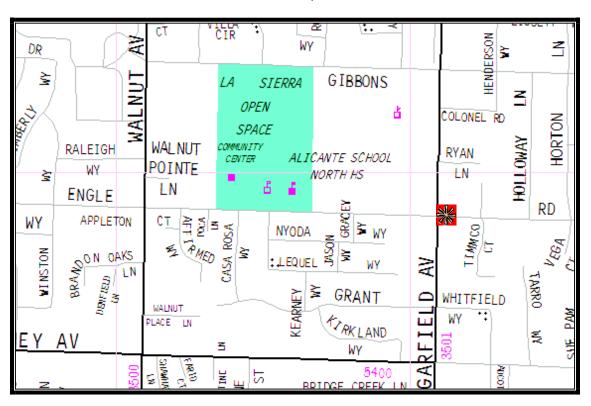
Carmichael, CA 95608

Project #9

Department: Water Resources **Estimated Project Cost:** \$231,110

Expected Completion Date: 2008 Funding Sources: Storm Water Utility (SWU)

Capital Construction Fund



Project Description:

This project will improve drainage at Engle Road. There have been two occasions of street/yard flooding and two occasions of structure flooding in the area. This system has been selected for improvements in order to repair several offset joints, cracked and severely corroded pipe, and to replace several undersized drain inlets. Improvements will include new mainline, laterals, and drainage inlets along Engle Road.

Operating Budget Impact:

Engle Road Storm Drain Improvement

| | Prior | | Fiscal Year | |
|---------------------------|----------------|---|------------------------|------------------------|------------------------|------------------------|------------------------|---------|
| Project Costs | Years | | 2008-09 | 2009-10 | 2010-11 | 2011-12 | 2012-13 | Total |
| Construction Costs | | 0 | 191,000 | 0 | 0 | 0 | 0 | 191,000 |
| Project Management/Design | | 0 | 21,010 | 0 | 0 | 0 | 0 | 21,010 |
| Construction Inspection | | 0 | 19,100 | 0 | 0 | 0 | 0 | 19,100 |
| TOTAL | | 0 | 231,110 | 0 | 0 | 0 | 0 | 231,110 |
| | | | | | | | | |
| | Prior | | Fiscal Year | |
| Funding Sources | Prior Years | | Fiscal Year 2008-09 | Fiscal Year 2009-10 | Fiscal Year 2010-11 | Fiscal Year 2011-12 | Fiscal Year 2012-13 | Total |

Gingerblossom Drive Storm Drain Improvement

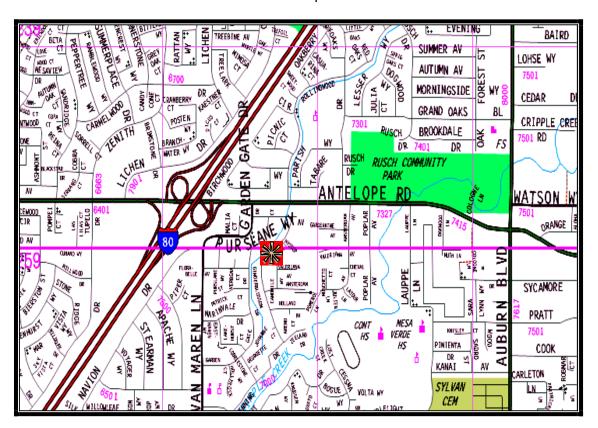
Citrus Heights, CA 95621

Project #10

Department: Water Resources **Estimated Project Cost:** \$134,098

Expected Completion Date: 2008 Funding Sources: Storm Water Utility (SWU)

Capital Construction Fund



Project Description:

This project will improve drainage facilities at the intersection of Gingerblossom Drive and Hyssop Court and the mainline between Gingerblossom Drive and Chamomile Way. The laterals to be replaced have a variety of cracking, erosion, missing pieces, and offset joints. The mainline 378-197-M23 to 378-197-M20 has collapsed. Improvements at these locations will include three new inlets, three laterals, and one mainline.

Operating Budget Impact:

Gingerblossom Drive Storm Drain Improvement

| | Prior | | Fiscal Year | |
|---------------------------|-------|---|-------------|-------------|-------------|-------------|-------------|---------|
| Project Costs | Years | | 2008-09 | 2009-10 | 2010-11 | 2011-12 | 2012-13 | Total |
| Construction Costs | | 0 | 107,278 | 0 | 0 | 0 | 0 | 107,278 |
| Project Management/Design | | 0 | 16,092 | 0 | 0 | 0 | 0 | 16,092 |
| Construction Inspection | | 0 | 10,728 | 0 | 0 | 0 | 0 | 10,728 |
| TOTAL | | 0 | 134,098 | 0 | 0 | 0 | 0 | 134,098 |
| | Prior | | Fiscal Year | |
| Funding Sources | Years | | 2008-09 | 2009-10 | 2010-11 | 2011-12 | 2012-13 | Total |
| SWU Capital Construction | | | | | | | | |
| orro capital conditaction | | | | | 0 | 0 | | |

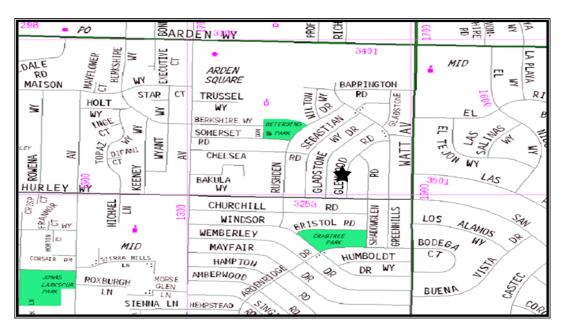
Glenwood Road/Chelsea Road Storm Drain Improvement

Sacramento, CA 95864

Project #11

Department: Water Resources **Estimated Project Cost:** \$885,609

Capital Construction Fund



Project Description:

This project will alleviate garage, yard and street flooding along Glenwood Road, Rushden Drive and other surrounding streets. The existing storm drain system is undersized compared to current storm runoff design standards. Therefore, to alleviate the flooding, storm drain system improvements (mainline, laterals and drainage inlets) will need to be made along Glenwood Road, Hurley Way, Gladstone Drive, Sebastian Way, Rushden Drive and Chelsea Road. Some of these improvements will involve the use of existing drainage easements.

Glenwood Road/Chelsea Road Storm Drain Improvement

| | Prior | Fiscal Year | |
|-------------------------------|--------|-------------|-------------|-------------|-------------|-------------|---------|
| Project Costs | Years | 2008-09 | 2009-10 | 2010-11 | 2011-12 | 2012-13 | Total |
| Construction Costs | 0 | 0 | 700,000 | 0 | 0 | 0 | 700,000 |
| Project Management/Design | 65,109 | 45,000 | 15,000 | 8,000 | 0 | 0 | 133,109 |
| Construction Inspection | 0 | 0 | 15,000 | 34,000 | 0 | 0 | 49,000 |
| Misc. Project Costs | 0 | 3,500 | 0 | 0 | 0 | 0 | 3,500 |
| TOTAL | 65,109 | 48,500 | 730,000 | 42,000 | 0 | 0 | 885,609 |
| | Prior | Fiscal Year | |
| Funding Sources | Years | 2008-09 | 2009-10 | 2010-11 | 2011-12 | 2012-13 | Total |
| SWU Capital Construction Fund | 65,109 | 48,500 | 730,000 | 42,000 | 0 | 0 | 885,609 |

Kinross Road/Root Avenue Storm Drain Improvement

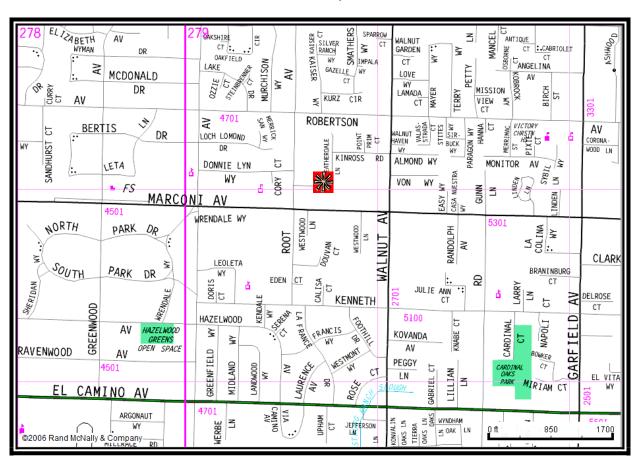
Carmichael, CA 95608

Project #12

Department: Water Resources **Estimated Project Cost:** \$1,317,842

Expected Completion Date: 2009 Funding Sources: Storm Water Utility (SWU)

Capital Construction Fund



Project Description:

This project will alleviate structure, yard and street flooding along Kinross Road to Root Avenue. The existing storm drain system is undersized compared to current storm runoff design standards. Therefore, to alleviate the flooding, storm drain system improvements (mainline, ditches, laterals and drainage inlets) will need to be made along Kinross Road, Heatherdale Lane and Root Avenue.

Kinross Road/Root Avenue Storm Drain Improvement

| | Prior | Fiscal Year | |
|----------------------------------|---------|-------------|-------------|-------------|-------------|-------------|-----------|
| Project Costs | Years | 2008-09 | 2009-10 | 2010-11 | 2011-12 | 2012-13 | Total |
| Construction Costs | 0 | 1,050,000 | 0 | 0 | 0 | 0 | 1,050,000 |
| Project Management/ Design | 150,842 | 25,000 | 15,000 | 0 | 0 | 0 | 190,842 |
| Construction Inspection | 0 | 13,500 | 60,000 | 0 | 0 | 0 | 73,500 |
| Misc. Project Costs | 0 | 3,500 | 0 | 0 | 0 | 0 | 3,500 |
| TOTAL | 150,842 | 1,092,000 | 75,000 | 0 | 0 | 0 | 1,317,842 |
| | Prior | Fiscal Year | |
| Funding Sources | Years | 2008-09 | 2009-10 | 2010-11 | 2011-12 | 2012-13 | Total |
| SWU Capital Construction Fund | 150,842 | 1,092,000 | 75,000 | 0 | 0 | 0 | 1,317,842 |

Large Oak Court Storm Drain Improvement

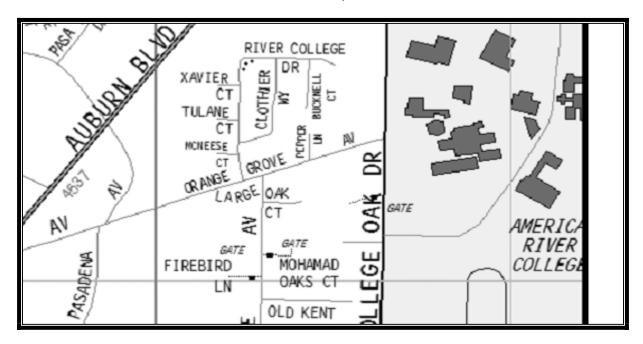
Sacramento, CA 95835

Project #13

Department: Water Resources **Estimated Project Cost:** \$146,563

Expected Completion Date: 2008 Funding Sources: Storm Water Utility (SWU)

Capital Construction Fund



Project Description:

This project will improve drainage at Large Oak Court. The system is in need of repair due to several portions of collapsed pipe, and areas with separated joints and severe corrosion. This project will include improvements to the mainline, laterals, and drain inlets along the rear property lines of various parcels on Large Oak Court.

Operating Budget Impact:

Large Oak Court Storm Drain Improvement

| | Prior | | Fiscal Year | |
|-------------------------------|-------|---|-------------|-------------|-------------|-------------|-------------|---------|
| Project Costs | Years | | 2008-09 | 2009-10 | 2010-11 | 2011-12 | 2012-13 | Total |
| Construction Costs | | 0 | 117,250 | 0 | 0 | 0 | 0 | 117,250 |
| Project Management/Design | | 0 | 17,588 | 0 | 0 | 0 | 0 | 17,588 |
| Construction Inspection | | 0 | 11,725 | 0 | 0 | 0 | 0 | 11,725 |
| TOTAL | | 0 | 146,563 | 0 | 0 | 0 | 0 | 146,563 |
| | Prior | | Fiscal Year | |
| Funding Sources | Years | | 2008-09 | 2009-10 | 2010-11 | 2011-12 | 2012-13 | Total |
| SWU Capital Construction Fund | | 0 | 146,563 | 0 | 0 | 0 | 0 | 146,563 |

Leedy Lane Storm Drain Improvement

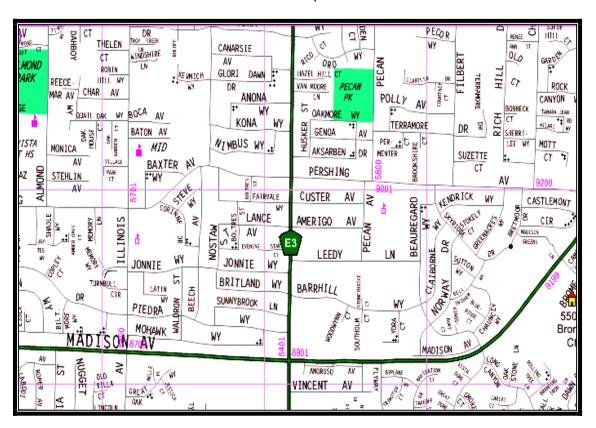
Fair Oaks, CA 95628

Project #14

Department: Water Resources **Estimated Project Cost:** \$128,813

Expected Completion Date: 2009 Funding Sources: Storm Water Utility (SWU)

Capital Construction Fund



Project Description:

This project will improve drainage on Leedy Lane. This area has a history of backyard flooding due to partial frontage improvements. The project proposes to bring the drainage system currently in the backyard to the road right-of-way and connect to a system downstream. The project would require installation of 620 lateral feet of 12 inch storm drain pipe and three manholes.

Operating Budget Impact:

Leedy Lane Storm Drain Improvement

| | Prior | | Fiscal Year | |
|----------------------------------|-------|---|-------------|-------------|-------------|-------------|-------------|---------|
| Project Costs | Years | | 2008-09 | 2009-10 | 2010-11 | 2011-12 | 2012-13 | Total |
| Construction Costs | | 0 | 103,050 | 0 | 0 | 0 | 0 | 103,050 |
| Project Management/Design | | 0 | 15,458 | 0 | 0 | 0 | 0 | 15,458 |
| Construction Inspection | | 0 | 10,305 | 0 | 0 | 0 | 0 | 10,305 |
| TOTAL | | 0 | 128,813 | 0 | 0 | 0 | 0 | 128,813 |
| | Prior | | Fiscal Year | |
| Funding Sources | Years | | 2008-09 | 2009-10 | 2010-11 | 2011-12 | 2012-13 | Total |
| SWU Capital Construction Fund | | 0 | 128,813 | 0 | 0 | 0 | 0 | 128,813 |

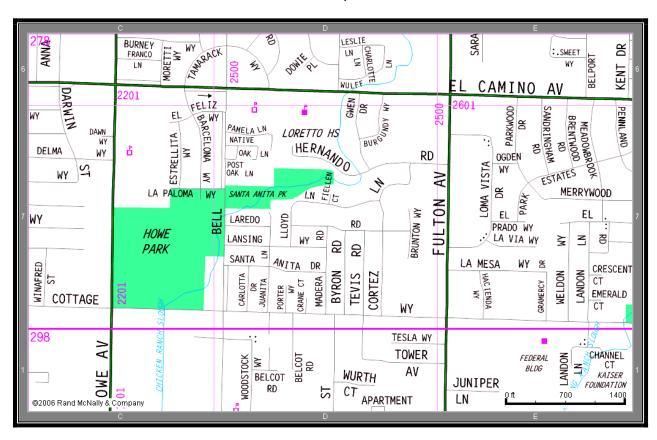
Lloyd Lane Storm Drain Improvement

Sacramento, CA 95825

Project #15

Department: Water Resources **Estimated Project Cost:** \$441,572

Capital Construction Fund



Project Description:

This project will alleviate street flooding along Lloyd Lane. The existing storm drain system is undersized compared to current storm runoff design standards. Therefore, to alleviate the flooding, storm drain system improvements (mainlines, laterals and drainage inlets) will need to be made on Lloyd Lane.

Lloyd Lane Storm Drain Improvement

| | Prior | Fiscal Year | |
|---------------------------|--------|-------------|-------------|-------------|-------------|-------------|---------|
| Project Costs | Years | 2008-09 | 2009-10 | 2010-11 | 2011-12 | 2012-13 | Total |
| Construction Costs | 0 | 346,000 | 0 | 0 | 0 | 0 | 346,000 |
| Project Management/Design | 15,352 | 45,000 | 7,500 | 0 | 0 | 0 | 67,852 |
| Construction Inspection | 0 | 8,000 | 16,220 | 0 | 0 | 0 | 24,220 |
| Misc. Project Costs | 0 | 3,500 | 0 | 0 | 0 | 0 | 3,500 |
| TOTAL | 15,352 | 402,500 | 23,720 | 0 | 0 | 0 | 441,572 |
| | Prior | Fiscal Year | |
| Funding Sources | Years | 2008-09 | 2009-10 | 2010-11 | 2011-12 | 2012-13 | Total |
| SWU Capital Construction | 15,352 | 402,500 | 23,720 | 0 | 0 | 0 | 441,572 |

Mt. Hood Court Storm Drain Improvement

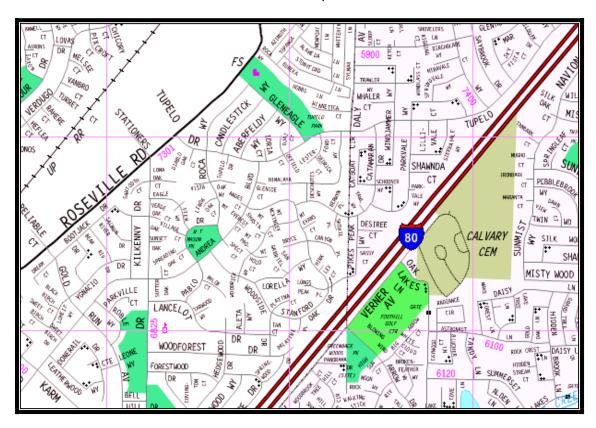
Sacramento, CA 95842

Project #16

Department: Water Resources **Estimated Project Cost:** \$134,825

Expected Completion Date: 2009 Funding Sources: Storm Water Utility (SWU)

Capital Construction Fund



Project Description:

This project will improve drainage along Woodrick Way and Mt Prospect Court. The project will include removing and replacing the existing 10 inch pipe system starting with facility 374-191-M08 to 374-188-M45 with 705 feet of 12 inch polyvinyl chloride pipe. In addition, facility 374-188-453 will be relocated to be positioned at the low point of the curb return.

Operating Budget Impact:

Mt. Hood Court Storm Drain Improvement

| | Prior | rior Fiscal Year Fiscal Year Fiscal Year Fiscal Year | | | | | | | | | |
|---------------------------|-------|--|-------------|-------------|-------------|-------------|---------|--|--|--|--|
| Project Costs | Years | 2008-09 | 2009-10 | 2010-11 | 2011-12 | 2012-13 | Total | | | | |
| Construction Costs | C | 107,860 | 0 | 0 | 0 | 0 | 107,860 | | | | |
| Project Management/Design | C | 16,179 | 0 | 0 | 0 | 0 | 16,179 | | | | |
| Construction Inspection | C | 10,786 | 0 | 0 | 0 | 0 | 10,786 | | | | |
| TOTAL | C | 134,825 | 0 | 0 | 0 | 0 | 134,825 | | | | |
| | Prior | Fiscal Year | Fiscal Year | Fiscal Year | Fiscal Year | Fiscal Year | | | | | |
| | | | | | | | | | | | |
| Funding Sources | Years | 2008-09 | 2009-10 | 2010-11 | 2011-12 | 2012-13 | Total | | | | |

Old Ranch Road Storm Drain Improvement

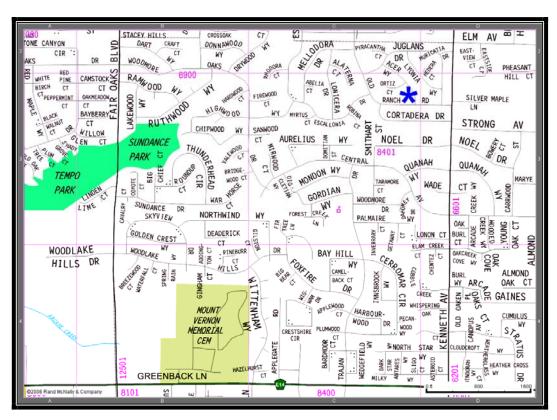
Orangevale, CA 95662

Project # 17

Department: Water Resources **Estimated Project Cost:** \$750,386

Expected Completion Date: 2009 Funding Sources: Storm Water Utility (SWU)

Capital Construction Fund



Project Description:

This project will alleviate structure, yard and street flooding along Old Ranch Road and Cortadera Drive. The existing storm drain system is undersized compared to current storm runoff design standards. Therefore, to alleviate the flooding, storm drain system improvements (mainline, laterals and drainage inlets) will need to be made on Cortadera Drive, Noel Drive, and between homes on Old Ranch Road and Coradera Drive and Noel Drive.

Old Ranch Road Storm Drain Improvement

| | Prior | Fiscal Year | |
|----------------------------------|--------|-------------|-------------|-------------|-------------|-------------|---------|
| Project Costs | Years | 2008-09 | 2009-10 | 2010-11 | 2011-12 | 2012-13 | Total |
| Construction Costs | 0 | 610,000 | 0 | 0 | 0 | 0 | 610,000 |
| Project Management/Design | 57,986 | 35,000 | 1,200 | 0 | 0 | 0 | 94,186 |
| Construction Inspection | 0 | 12,700 | 30,000 | 0 | 0 | 0 | 42,700 |
| Misc. Project Costs | 0 | 3,500 | 0 | 0 | 0 | 0 | 3,500 |
| TOTAL | 57,986 | 661,200 | 31,200 | 0 | 0 | 0 | 750,386 |
| | Prior | Fiscal Year | |
| Funding Sources | Years | 2008-09 | 2009-10 | 2010-11 | 2011-12 | 2012-13 | Total |
| SWU Capital Construction Fund | 57,986 | 661,200 | 31,200 | 0 | 0 | 0 | 750,386 |

Q Street/Front Street to Dry Creek Road Storm Drain Improvement

Rio Linda, CA 95673

Project #18

Department: Water Resources **Estimated Project Cost:** \$771,182

Expected Completion Date: 2008 Funding Sources: Storm Water Utility (SWU)

Capital Construction Fund



Project Description:

This project is necessary to alleviate potential hazards created by a Transportation road-widening project. The system also appears to be undersized, although there have been no reported flooding complaints in the area. The existing storm drain system consists primarily of roadside ditches and culverts. The road-widening project caused the ditches to become very deep and narrow, causing a potential public hazard. Therefore, to alleviate the potential hazard, and to upgrade the storm drain system, improvements will need to be made along Q Street, Front Street and other surrounding streets in Rio Linda.

Operating Budget Impact:

Q Street/Front Street to Dry Creek Road Storm Drain Improvement

| | Prior | Fiscal Year | • |
|-------------------------------|---------|-------------|-------------|-------------|-------------|-------------|---------|
| Project Costs | Years | 2008-09 | 2009-10 | 2010-11 | 2011-12 | 2012-13 | Total |
| Construction Costs | 509,640 | 0 | 0 | 0 | 0 | 0 | 509,640 |
| Project Management/Design | 210,867 | 15,000 | 0 | 0 | 0 | 0 | 225,867 |
| Construction Inspection | 12,000 | 23,675 | 0 | 0 | 0 | 0 | 35,675 |
| TOTAL | 732,507 | 38,675 | 0 | 0 | 0 | 0 | 771,182 |
| | Prior | Fiscal Year | |
| Funding Sources | Years | 2008-09 | 2009-10 | 2010-11 | 2011-12 | 2012-13 | Total |
| SWU Capital Construction Fund | 732,507 | 38,675 | 0 | 0 | 0 | 0 | 771,182 |

Raleigh Way Storm Drain Improvement

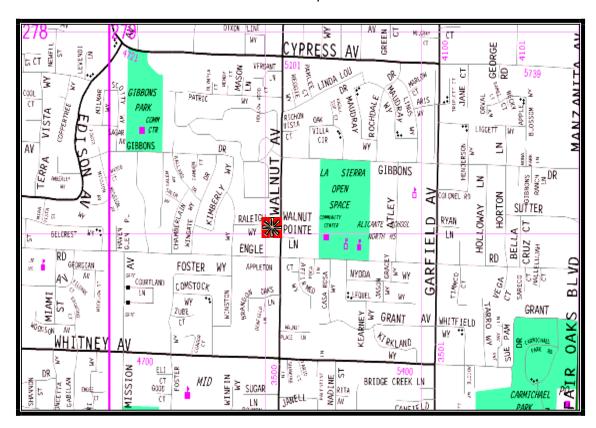
Carmichael, CA 95608

Project #19

Department: Water Resources **Estimated Project Cost:** \$105,406

Expected Completion Date: 2009 Funding Sources: Storm Water Utility (SWU)

Capital Construction Fund



Project Description:

This project will improve the drainage facilities between Raleigh Way and Engle Road. There are two mainlines 352-185-M49 to 352-185-M48 and 352-185-M27 to 352-185-M29 that are 18 inch High Density Polyethylene and are unraveling at the flowline. The project will include removing both mainlines and replacing them with a total of 500 lateral feet of 18 inch polyvinyl chloride.

Operating Budget Impact:

Raleigh Way Storm Drain Improvement

| | Prior | | Fiscal Year | |
|---------------------------|-------|---|-------------|-------------|-------------|-------------|-------------|---------|
| Project Costs | Years | | 2008-09 | 2009-10 | 2010-11 | 2011-12 | 2012-13 | Total |
| Construction Costs | | 0 | 84,325 | 0 | 0 | 0 | 0 | 84,325 |
| Project Management/Design | | 0 | 12,649 | 0 | 0 | 0 | 0 | 12,649 |
| Construction Inspection | | 0 | 8,433 | 0 | 0 | 0 | 0 | 8,433 |
| TOTAL | | 0 | 105,406 | 0 | 0 | 0 | 0 | 105,406 |
| | Prior | | Fiscal Year | |
| Funding Sources | Years | | 2008-09 | 2009-10 | 2010-11 | 2011-12 | 2012-13 | Total |
| | | | | | | | | |

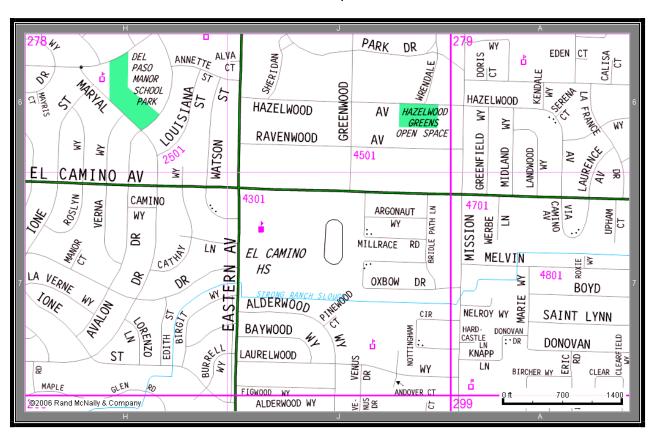
Ravenwood Avenue Storm Drain Improvement

Sacramento, CA 95662

Project # 20

Department: Water Resources **Estimated Project Cost:** \$785,369

Capital Construction Fund



Project Description:

This project will alleviate structure, garage, yard and street flooding along Ravenwood Avenue. The existing storm drain system is undersized compared to current storm runoff design standards. Therefore, to alleviate the flooding, storm drain system improvements (mainlines, laterals and drainage inlets) will need to be made along Ravenwood Avenue and Eastern Avenue.

Ravenwood Avenue Storm Drain Improvement

| | Prior | Fiscal Year | |
|-------------------------------|-------|-------------|-------------|-------------|-------------|-------------|---------|
| Project Costs | Years | 2008-09 | 2009-10 | 2010-11 | 2011-12 | 2012-13 | Total |
| Construction Costs | 0 | 0 | 0 | 0 | 0 | 650,000 | 650,000 |
| Project Management/Design | 2,369 | 0 | 0 | 14,000 | 42,000 | 28,000 | 86,369 |
| Construction Inspection | 0 | 0 | 0 | 0 | 0 | 45,500 | 45,500 |
| Misc. Project Costs | 0 | 0 | 0 | 0 | 0 | 3,500 | 3,500 |
| TOTAL | 2,369 | 0 | 0 | 14,000 | 42,000 | 727,000 | 785,369 |
| | Prior | Fiscal Year | |
| Funding Sources | Years | 2008-09 | 2009-10 | 2010-11 | 2011-12 | 2012-13 | Total |
| SWU Capital Construction Fund | 2,369 | 0 | 0 | 14,000 | 42,000 | 727,000 | 785,369 |

Silver Legends Pump Station Improvements

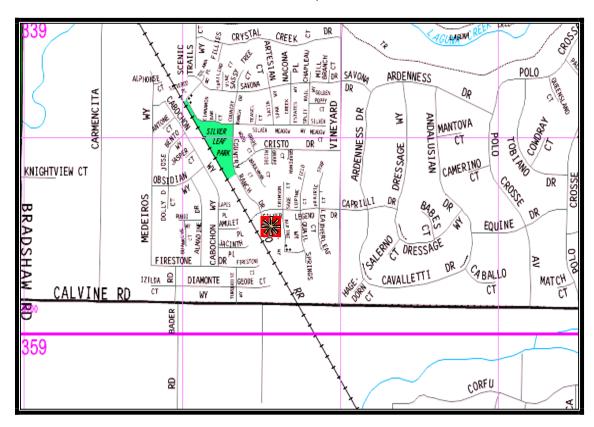
Sacramento, CA 95829

Project #21

Department: Water Resources **Estimated Project Cost:** \$105,925

Expected Completion Date: 2009 Funding Sources: Storm Water Utility (SWU)

Capital Construction Fund



Project Description:

This project will improve drainage adjacent to the D22 Silver Legends Pump Station by relocating the discharge to a recently placed drainage system directly south of the existing pump station. This project will include the removal of the existing drainage outlet, installation of 700 linear feet of storm drain pipe and connection and modification to the downstream manhole.

Operating Budget Impact:

Silver Legends Pump Station Improvements

| | Prior | | Fiscal Year | |
|---------------------------|-------|---|-------------|-------------|-------------|-------------|-------------|---------|
| Project Costs | Years | | 2008-09 | 2009-10 | 2010-11 | 2011-12 | 2012-13 | Total |
| Construction Costs | | 0 | 84,740 | 0 | 0 | 0 | 0 | 84,740 |
| Project Management/Design | | 0 | 12,711 | 0 | 0 | 0 | 0 | 12,711 |
| Construction Inspection | | 0 | 8,474 | 0 | 0 | 0 | 0 | 8,474 |
| TOTAL | | 0 | 105,925 | 0 | 0 | 0 | 0 | 105,925 |
| | Prior | | Fiscal Year | |
| Funding Sources | Years | | 2008-09 | 2009-10 | 2010-11 | 2011-12 | 2012-13 | Total |
| SWU Capital Construction | | | | | | | | |

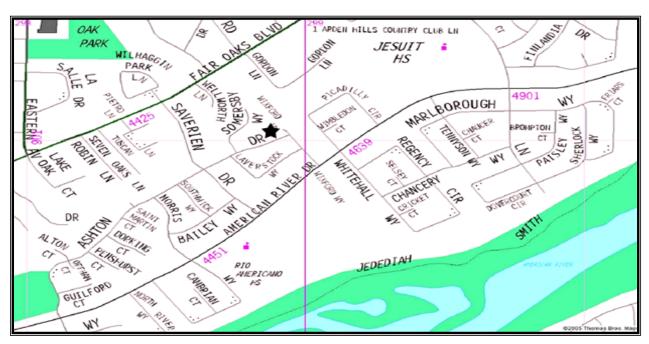
Somersby/Wixford Storm Drain Improvement

Sacramento, CA 95864

Project #22

Department: Water Resources **Estimated Project Cost:** \$1,335,827

Capital Construction Fund



Project Description:

This project will alleviate garage, yard and street flooding along Somersby Way, Ashton Drive, Morris Way and Wixford Way. The existing storm drain system is undersized compared to current storm runoff design standards. Therefore, to alleviate the flooding, storm drain system improvements (mainline, laterals and drainage inlets) will need to be made along Somersby Way, Ashton Drive, Wixford Way, and Morris Way. This project will be designed in conjunction with the Ashton-Dorking Storm Drain Improvement Project, since modifications to either project will affect storm drain runoff analysis in each area.

Somersby/Wixford Storm Drain Improvement

| | Prior | Fiscal Year | |
|----------------------------------|--------|-------------|-------------|-------------|-------------|-------------|-----------|
| Project Costs | Years | 2008-09 | 2009-10 | 2010-11 | 2011-12 | 2012-13 | Total |
| Construction Costs | 0 | 0 | 0 | 0 | 1,100,000 | 0 | 1,100,000 |
| Project Management/Design | 44,157 | 0 | 0 | 20,000 | 65,000 | 25,000 | 154,157 |
| Construction Inspection | 0 | 0 | 0 | 0 | 0 | 77,000 | 77,000 |
| Misc. Project Costs | 170 | 0 | 0 | 0 | 0 | 4,500 | 4,670 |
| TOTAL | 44,327 | 0 | 0 | 20,000 | 1,165,000 | 106,500 | 1,335,827 |
| | Prior | Fiscal Year | |
| Funding Sources | Years | 2008-09 | 2009-10 | 2010-11 | 2011-12 | 2012-13 | Total |
| SWU Capital Construction Fund | 44,327 | 0 | 0 | 20,000 | 1,165,000 | 106,500 | 1,335,827 |

Tallac and Bell Storm Drain Improvement

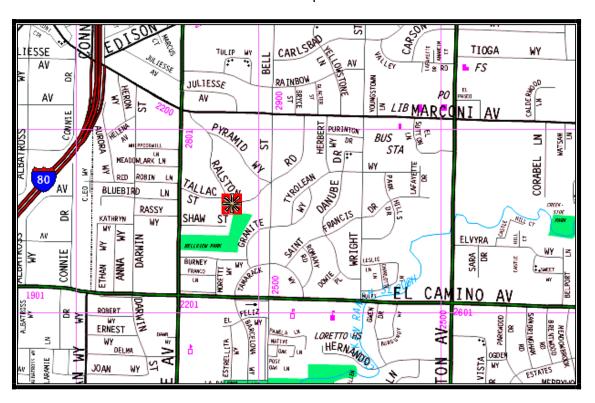
Sacramento, CA 95821

Project #23

Department: Water Resources **Estimated Project Cost:** \$609,125

Expected Completion Date: 2008 Funding Sources: Storm Water Utility (SWU)

Capital Construction Fund



Project Description:

This project will improve drainage at Tallac Street, Ralston Road, Park Hills Drive, and Bell Street. There have been multiple occasions of street/yard flooding and structure flooding in the area. The system is in need of repair to fix several offset joints, several cracks, rusted bottoms, and collapsed pipes. It is beneficial to improve the selected mainlines, laterals, and drainage inlets along Tallac Street, Ralston Road, Park Hills Drive, and Bell Street.

Operating Budget Impact:

Tallac and Bell Storm Drain Improvement

| | Prior Fiscal Year Fiscal Year Fiscal Year Fiscal Year | | | | | | | | | |
|---------------------------|---|------------------------|-------------|------------------------|-------------|------------------------|---------|--|--|--|
| Project Costs | Years | 2008-09 | 2009-10 | 2010-11 | 2011-12 | 2012-13 | Total | | | |
| Construction Costs | 0 | 487,300 | 0 | 0 | 0 | 0 | 487,300 | | | |
| Project Management/Design | 0 | 73,095 | 0 | 0 | 0 | 0 | 73,095 | | | |
| Construction Inspection | 0 | 48,730 | 0 | 0 | 0 | 0 | 48,730 | | | |
| TOTAL | 0 | 609,125 | 0 | 0 | 0 | 0 | 609,125 | | | |
| | | | | | | | | | | |
| | Prior | Fiscal Year | Fiscal Year | Fiscal Year | Fiscal Year | Fiscal Year | | | | |
| Funding Sources | Prior Years | Fiscal Year 2008-09 | Fiscal Year | Fiscal Year 2010-11 | Fiscal Year | Fiscal Year 2012-13 | Total | | | |

Valmonte Drive/Stewart Road Storm Drain Improvement

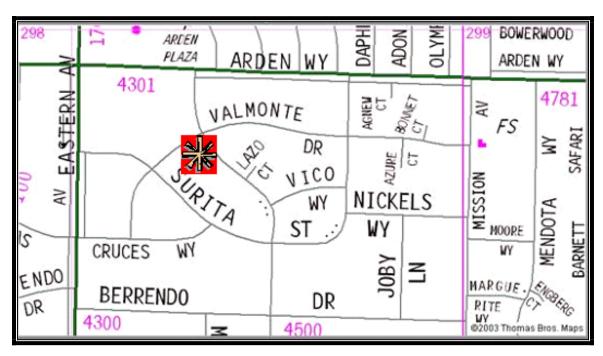
Sacramento, CA 95864

Project #24

Department: Water Resources **Estimated Project Cost:** \$1,276,573

Expected Completion Date: 2008 Funding Sources: Storm Water Utility (SWU)

Capital Construction Fund



Project Description:

This project will alleviate structure, garage, yard and street flooding along Valmonte Drive, Surita Street, Lazo Court, Vico Way, and Azure Court. The existing storm drain system is undersized compared to current storm runoff design standards. Therefore, to alleviate the flooding, storm drain system improvements (mainline, laterals, and drain inlets) will need to be made along Stewart Road, Valmonte Drive, Surita Street, Lazo Court, Vico Way, and Azure Court.

Operating Budget Impact:

Valmonte Drive/Stewart Road Storm Drain Improvement

| | Prior | Fiscal Year | |
|----------------------------------|-----------|-------------|-------------|-------------|-------------|-------------|-----------|
| Project Costs | Years | 2008-09 | 2009-10 | 2010-11 | 2011-12 | 2012-13 | Total |
| Construction Costs | 887,231 | 65,000 | 0 | 0 | 0 | 0 | 952,231 |
| Project Management/Design | 198,428 | 0 | 0 | 0 | 0 | 0 | 198,428 |
| Construction Inspection | 123,376 | 0 | 0 | 0 | 0 | 0 | 123,376 |
| Misc. Project Costs | 2,538 | 0 | 0 | 0 | 0 | 0 | 2,538 |
| TOTAL | 1,211,573 | 65,000 | 0 | 0 | 0 | 0 | 1,276,573 |
| | Prior | Fiscal Year | |
| Funding Sources | Years | 2008-09 | 2009-10 | 2010-11 | 2011-12 | 2012-13 | Total |
| SWU Capital Construction Fund | 1,211,573 | 65,000 | 0 | 0 | 0 | 0 | 1,276,573 |

Von Way Storm Drain Improvement

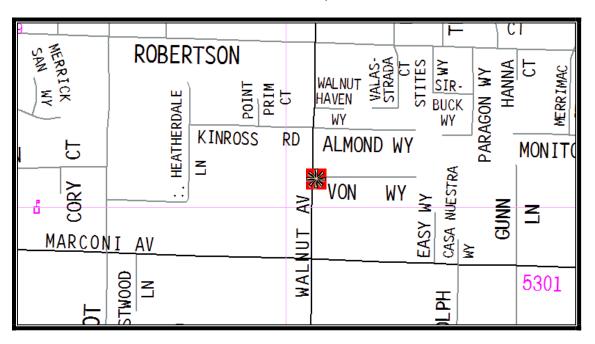
Carmichael, CA 95608

Project #25

Department: Water Resources **Estimated Project Cost:** \$233,732

Expected Completion Date: 2009 Funding Sources: Storm Water Utility (SWU)

Capital Construction Fund



Project Description:

This project will improve drainage at Von Way. There is a history of garage flooding in the area. It is beneficial to pipe the ditch on the south side of Von Way and tie into the existing pipe system on Walnut Avenue.

Von Way Storm Drain Improvement

| | Prior | Fiscal Year | |
|----------------------------------|-------|-------------|-------------|-------------|-------------|-------------|---------|
| Project Costs | Years | 2008-09 | 2009-10 | 2010-11 | 2011-12 | 2012-13 | Total |
| Construction Costs | 0 | 180,000 | 0 | 0 | 0 | 0 | 180,000 |
| Project Management/Design | 5,632 | 28,000 | 7,500 | 0 | 0 | 0 | 41,132 |
| Construction Inspection | 0 | 2,600 | 10,000 | 0 | 0 | 0 | 12,600 |
| TOTAL | 5,632 | 210,600 | 17,500 | 0 | 0 | 0 | 233,732 |
| | Prior | Fiscal Year | |
| Funding Sources | Years | 2008-09 | 2009-10 | 2010-11 | 2011-12 | 2012-13 | Total |
| SWU Capital Construction Fund | 5,632 | 210,600 | 17,500 | 0 | 0 | 0 | 233,732 |

Wedge Circle/Madison Avenue Storm Drain Improvement

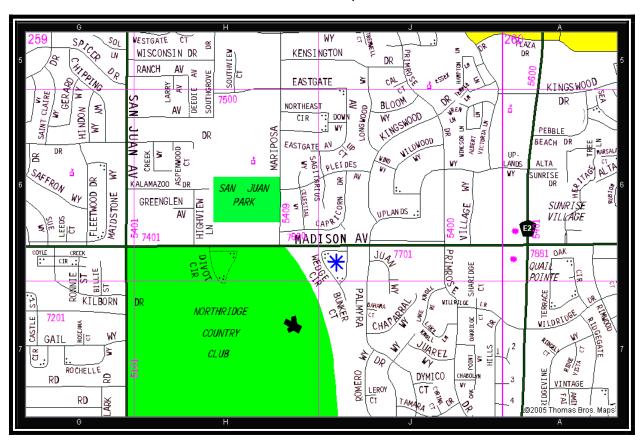
Fair Oaks, CA 95628

Project #26

Department: Water Resources **Estimated Project Cost:** \$335,177

Expected Completion Date: 2008 Funding Sources: Storm Water Utility (SWU)

Capital Construction Fund



Project Description:

This project will alleviate garage, yard and street flooding along Capricorn Drive, Taurus Court, Madison Avenue, Wedge Circle and Palmyra Drive. The existing storm drain system is undersized compared to current storm runoff design standards. Therefore, to alleviate the flooding, storm drain system improvements (mainline, laterals and drainage inlets) will need to be made in Wedge Circle and Palmyra Drive.

Operating Budget Impact:

Wedge Circle/Madison Avenue Storm Drain Improvement

| | Prior | Fiscal Year | |
|-------------------------------|---------|-------------|-------------|-------------|-------------|-------------|---------|
| Project Costs | Years | 2008-09 | 2009-10 | 2010-11 | 2011-12 | 2012-13 | Total |
| Construction Costs | 207,906 | 0 | 0 | 0 | 0 | 0 | 207,906 |
| Project Management/Design | 98,974 | 12,000 | 0 | 0 | 0 | 0 | 110,974 |
| Construction Inspection | 555 | 14,000 | 0 | 0 | 0 | 0 | 14,555 |
| Misc. Project Costs | 1,742 | 0 | 0 | 0 | 0 | 0 | 1,742 |
| TOTAL | 309,177 | 26,000 | 0 | 0 | 0 | 0 | 335,177 |
| | Prior | Fiscal Year | |
| Funding Sources | Years | 2008-09 | 2009-10 | 2010-11 | 2011-12 | 2012-13 | Total |
| SWU Capital Construction Fund | 309,177 | 26,000 | 0 | 0 | 0 | 0 | 335,177 |

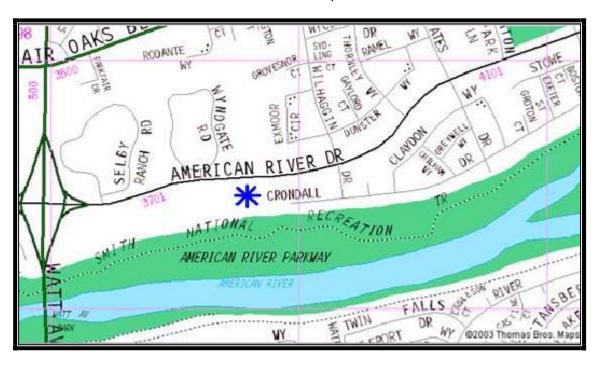
Wilhaggin Drive Storm Drainage Pump Station (D43) Trash Rake, Discharge Lines and Pump Improvement

Sacramento, CA 95864

Project #27

Department: Water Resources **Estimated Project Cost:** \$3,262,523

Capital Construction Fund



Project Description:

This project will alleviate structure and street flooding along American River Drive and adjacent areas upstream of the pump station. The existing station does not have sufficient capacity to handle the current storm runoff design standards. A new diesel powered pump and gravity discharge line will be installed to improve the capacity of the station. Due to the configuration of the station, a new sump structure will be needed to house the new pump and gravity line. In addition, the existing stationary trash rack will be upgraded to an automated trash rake, gate operators will be automated to maximize the use of the gravity discharge lines and the discharge basin/outfall will be upgraded with improved erosion control measures.

Wilhaggin Drive Storm Drainage Pump Station (D43) Trash Rack, Discharge Lines and Pump Improvement

| | Prior | Fiscal Year | |
|-------------------------------|---------|-------------|-------------|-------------|-------------|-------------|-----------|
| Project Costs | Years | 2008-09 | 2009-10 | 2010-11 | 2011-12 | 2012-13 | Total |
| Construction Costs | 0 | 0 | 0 | 2,500,000 | 0 | 0 | 2,500,000 |
| Project Management/Design | 63,473 | 0 | 0 | 75,000 | 75,000 | 0 | 213,473 |
| Consultant Services | 215,050 | 0 | 0 | 100,000 | 50,000 | 0 | 365,050 |
| Construction Inspection | 0 | 0 | 0 | 10,000 | 165,000 | 0 | 175,000 |
| Misc. Project Costs | 0 | 0 | 0 | 8,000 | 1,000 | 0 | 9,000 |
| TOTAL | 278,523 | 0 | 0 | 2,693,000 | 291,000 | 0 | 3,262,523 |
| | Prior | Fiscal Year | |
| Funding Sources | Years | 2008-09 | 2009-10 | 2010-11 | 2011-12 | 2012-13 | Total |
| SWU Capital Construction Fund | 278,523 | 0 | 0 | 2,693,000 | 291,000 | 0 | 3,262,523 |